

Description

The BD1722N5050AHF is a low profile, low impedance sub-miniature unbalanced to balanced transformer targeted at the GSM, CDMA, WCDMA and UMTS designed for differential inputs and output locations on modern chipsets in an easy to use surface mount package. The BD1722N5050AHF is ideal for high volume manufacturing and delivers higher performance than traditional ceramic baluns. The BD1722N5050AHF has an unbalanced port impedance of 50Ω and a 50Ω balanced port impedance. The output ports have equal amplitude (-3dB) with 180 degree phase differential. The BD1722N5050AHF is available on tape and reel for pick and place high volume manufacturing.

Detailed Electrical Specifications: Specifications subject to change without notice.

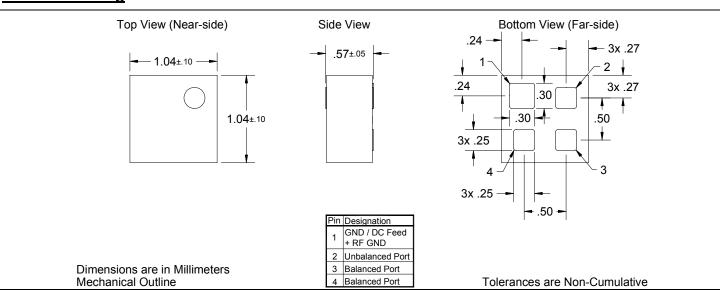
| Features: |
|-----------|
|-----------|

- 1700 2200 MHz
- 0.57 mm Height Profile
- 50 Ohm to 2 x 25 Ohm
- Class Leading CMRR
- Targeted at GSM, CDMA, WCDMA and UMTS Applications
- Surface Mountable
- Tape & Reel
- Non-conductive Top Surface
- RoHS Compliant
- Halogen Free

| | R | ROOM (25°C) | | |
|---------------------------|------|-------------|------|---------|
| Parameter | Min. | Тур. | Max | Unit |
| Frequency | 1700 | | 2200 | MHz |
| Unbalanced Port Impedance | | 50 | | Ω |
| Balanced Port Impedance | | 50 | | Ω |
| Return Loss | 12.5 | 16.3 | | dB |
| Insertion Loss* | | 0.82 | 1.02 | dB |
| Amplitude Balance | | 0.42 | 0.79 | dB |
| Phase Balance | | 3.42 | 6.82 | Degrees |
| CMRR | | 29 | | dB |
| Power Handling | | | 0.75 | Watts |
| Operating Temperature | -55 | | +85 | °C |

^{*} Insertion Loss stated at room temperature (Insertion Loss is approximately 0.1 dB higher at +85 °C)

Outline Drawing

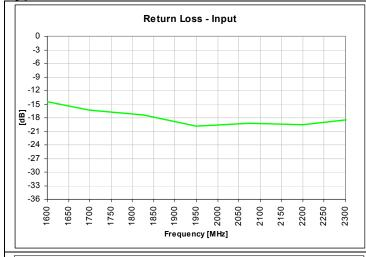


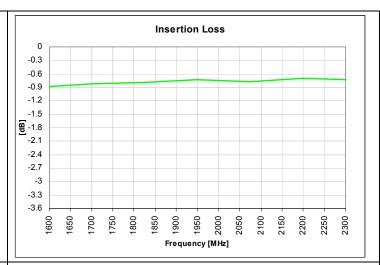


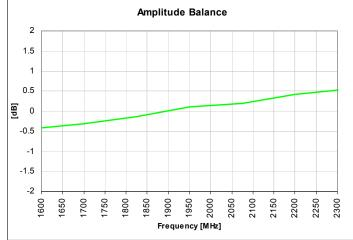
USA/Canada: (315) 432-8909 Toll Free: (800) 411-6596 Europe: +44 2392-232392 Asia: +86 512-62749282

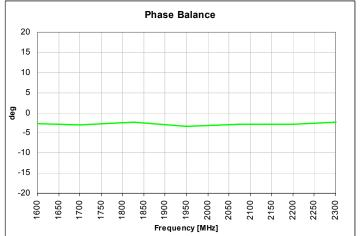


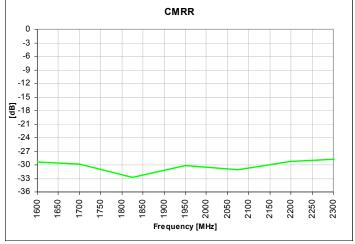
Typical Performance: 1600 MHz. to 2300 MHz.









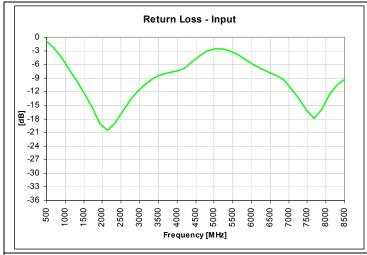


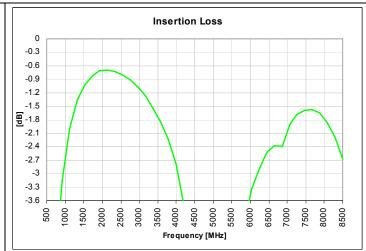


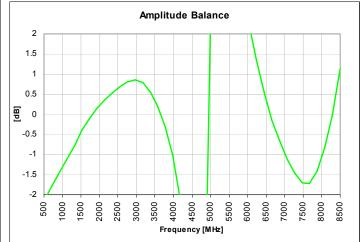
USA/Canada: (315) 432-8909 Toll Free: (800) 411-6596 Europe: +44 2392-232392 Asia: +86 512-62749282

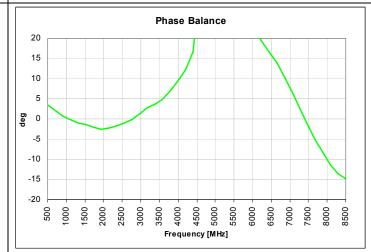


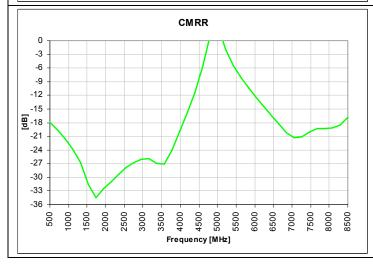
Wide Band Performance: 500 MHz. to 8500 MHz.













Visit us at USA/Canada: (315) 432-8909
Visit us at Toll Free: (800) 411-6596
www.Anaren.com Europe: +44 2392-232392

Asia: +86 512-62749282

Rev A

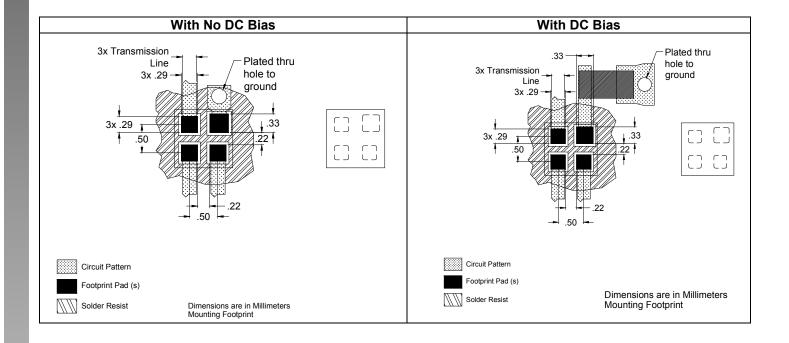


Mounting Configuration:

In order for Xinger surface mount components to work optimally, the proper impedance transmission lines must be used to connect to the RF ports. If this condition is not satisfied, insertion loss, Isolation and VSWR may not meet published specifications.

All of the Xinger components are constructed from organic PTFE based composites which possess excellent electrical and mechanical stability. Xinger components are compliant to a variety of ROHS and Green standards and ready for Pb-free soldering processes. Pads are Gold plated with a Nickel barrier.

An example of the PCB footprint used in the testing of these parts is shown below. In specific designs, the transmission line widths need to be adjusted to the unique dielectric coefficients and thicknesses as well as varying pick and place equipment tolerances.





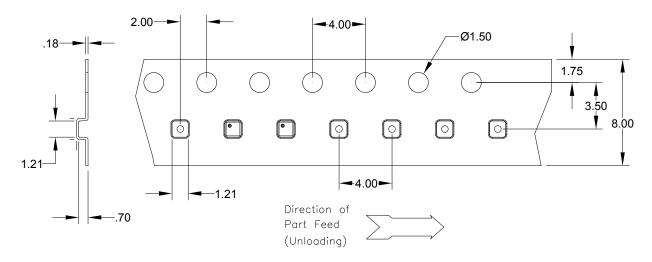
USA/Canada: (315) 432-8909 Toll Free: (800) 411-6596 Europe: +44 2392-232392

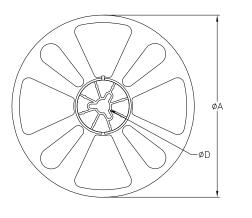
Asia: +86 512-62749282

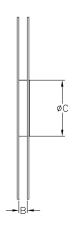


Packaging and Ordering Information

Parts are available in reel and are packaged per EIA 481-2. Parts are oriented in tape and reel as shown below. Minimum order quantities are 4000 per reel. See Model Numbers below for further ordering information.







| TABLE 1 | | | | | |
|---------------|--------------------|--------|--|--|--|
| QUANTITY/REEL | REEL DIMENSIONS mm | | | | |
| 4000 | ØΑ | 177.80 | | | |
| | В | 8.00 | | | |
| | øС | 50.80 | | | |
| | ØD | 13.00 | | | |

USA/Canada: (315) 432-8909 Toll Free: (800) 411-6596 Europe: +44 2392-232392 Asia: +86 512-62749282

Mouser Electronics

Authorized Distributor

Click to View Pricing, Inventory, Delivery & Lifecycle Information:

Anaren:

BD1722N5050AHF