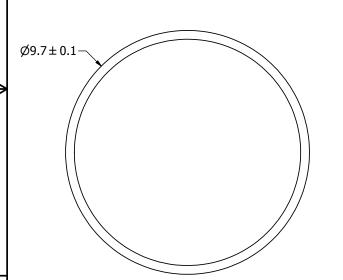
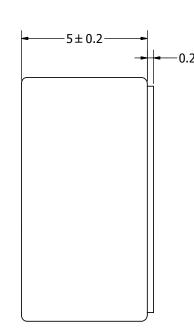
SPECIFICATIONS				
PARAMETERS	VALUES	UNIT		
DIRECTIVITY	OMINI	-		
SENSITIVTY	-47 ± 4	dB		
STANDARD OPERATING VOLTAGE	1.5	Vdc		
MAX OPERATING VOLTAGE	10	Vdc		
CURRENT CONSUMPTION (MAX)	0.5	mA		
IMPEDANCE	0.68	KOhm		
SIGNAL TO NOISE RATIO (MIN.)	55	dB		
TERMINAL	SOLDER PADS	-		
INTERNAL CAPACITOR	N/A	pF		

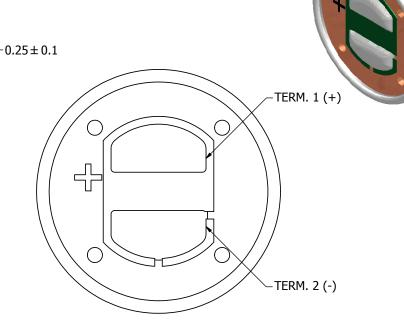
THIS DOCUMENT CONTAINS DATA PROPRIETARY TO PROJECTS UNLIMITED, INC. ANY USE OR REPRODUCTION, IN ANY FORM, WITHOUT PRIOR WRITTEN PERMISSION OF PROJECTS UNLIMITED, INC. IS PROHIBITED.

©2003, Projects Unlimited Inc.

REVISION HISTORY						
LTR	DESCRIPTION	DATE	APPROVED			
-	RELEASED FROM ENGINEERING	4/17/2013				
Ā	REVISED TO INVENTOR 3-D DRAWIING TEMPLATE	8/5/2013	B.R.			







NOTES:

- 1. ALL DIMENSIONS ARE IN MILLIMETERS.
- 2. SPECIFICATIONS SUBJECT TO CHANGE OR WITHDRAWL WITHOUT NOTICE.
- 3. THIS PART IS RoHS 2011/65/EU COMPLIANT.
- 4. THIS PART IS BACK ELECTRET.

UNLESS OTHERWISE SPECIFIED:	0175	
DIMENSIONS ARE IN MILLIMETERS.	SIZE	
TOLERANCES ARE ±0.5 AND ANGLES ARE ±3°.	A3	
AUM-5047L-3-R (Back Electret).idw		

	J.D.	4/17/2013		4/17/2013		4/17/2013	
nu n		AU	M-5047	L-3-R ((Back El	lectret)	

Microphone Edition Sheet 1/1

4