

TVS/ESD Arrays

RLSD12AxxxC Series





Features

- 350 Watts peak pulse power (tp = 8/20µs)
- Transient protection for data lines to IEC 61000-4-2 (ESD) ±15kV (air), ±8kV (contact) IEC 61000-4-4 (EFT) 40A (5/50ns) IEC 61000-4-5 (Lightning) 24A (8/20µs)
- Small package for use in portable electronics
- Suitable replacement for MLV's in ESD protection applications
- Protects one I/O or power line
- Solid-state silicon avalanche technology



Mechanical Characteristics

- SOD-123 package
- Molding compound flammability rating: UL 94V-0
- Packaging: Tape and Reel per EIA 481
- Lead Finish: Matte tin
- RoHS Compliant

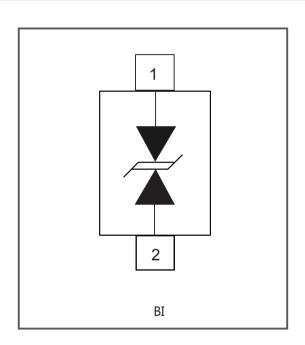
Applications

- Personal digital assistants (PDA)
- Cellular handsets & Accessories
- Portable devices
- Portable instrumentation
- Handhelds and notebooks
- Digital cameras

Life Support Note

- Not Intended for Use in Life Support or Life Saving Applications
- The products shown herein are not designed for use in life sustaining or life saving applications unless otherwise expressly indicated

Pinout and Functional Block Diagram





Absolute Maximum Rating

Rating	Symbol	Value	Units
Peak pulse power (tp=8/20µs waveform)	Ррр	200	Watts
ESD voltage (HBM contact)	VESD	±25	Kv
operating temperature range	TJ	-55 to +125	°C
Storage temperature range	TSTG	-55 to +150	°C

Electrical Characteristics Per Lin (@ 25°C Unless Otherwise Specified)

Dis	Peak Power Dissipation @8/20µS	Reverse Stand-Off Voltage	Peak Pulse Voltage @8/20µS Pppm	Peak Pulse Current @8/20µS Pppm	Reverse Leakage @Vrwm	Maximum Capacitance @1MHZ
туре нишьег	Type Number Pppm	V _{rwm}	Vc@IPP	IPP	IR@Vrwm	Со
		Max			Max	Max
	W	V	V	А	μΑ	pF
RLSD12A051C	400	5	7.5	5	20	235
RLSD12A121C	400	12	14.5	5	1	185
RLSD12A151C	400	15	19	5	1	165
RLSD12A241C	400	24	29	5	1	120





Typical Characteristics

Figure 1. Peak Pulse Power Rating Curve

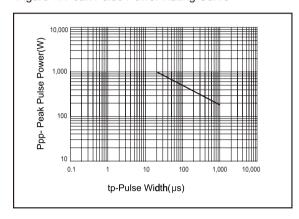


Figure 2. 10/1000 µs Pulse Waveforms

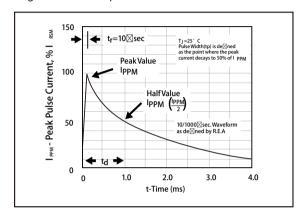


Figure 3. 8/20µs Pulse Waveforms

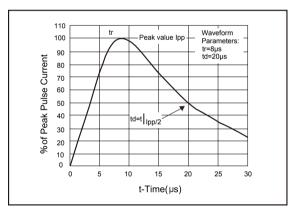


Figure 4. Power Derating Curve

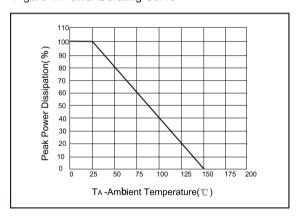
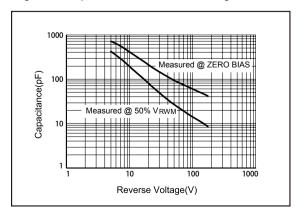


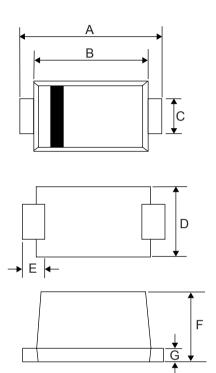
Figure 5. Capacitance vs. Reverse Voltage





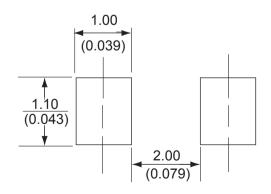


Package dimension SOD-123



Dimensions					
Symbol	Inches		Millimeters		
	Min	Max	Min	Max	
А	0.138	0.154	3.50	3.90	
В	0.102	0.118	2.60	3.00	
С	0.030	0.037	0.75	0.95	
D	0.063	0.079	1.60	2.00	
Е	0.031typ		0.80typ		
F	0.035	0.039	0.90	1.05	
G	0.007	0.009	0.18	0.22	

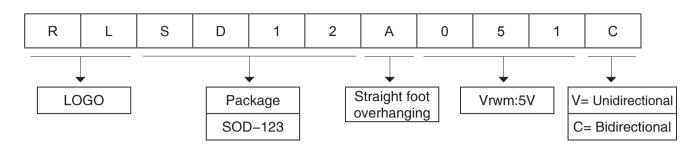
Soldering footprint



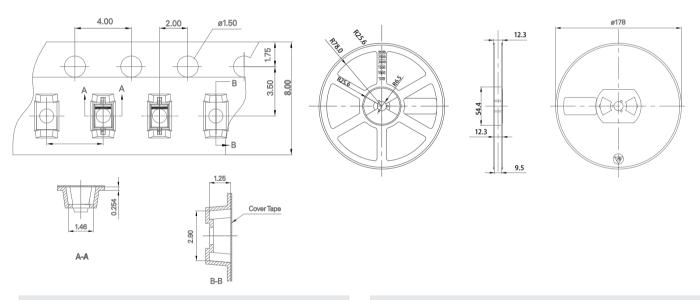




Part Number Code



Tape and reel



Ordering Information

Part Number	Package	Min. Order Qty.
RLSD12AxxxC	SOD-123	3000pcs

Warehouse Storage Conditions of Products

- Storage Conditions:
- 1. Storage Temperature: -10°C~+40°C
- 2. Relative Humidity:≤75%RH
- 3. Keep away from corrosive atmosphere and sunlight.
- 4. Period of Storage: 1 year



RuiLongYuan Electronics Co., Ltd.

- Reproducing and modifying information of the document is prohibited without permission from Ruilongyuan International Inc.
- Ruilongyuan International Inc. reserves the rights to make changes of the content herein the document anytime without notification. Please refer to our website for the latest document.
- Ruilongyuan International Inc. disclaims any and all liability arising out of the application or use of any product including damages incidentally and consequentially occurred.
- Ruilongyuan International Inc. does not assume any and all implied warranties, including warranties of fitness for particular purpose, non-infringement and merchantability.
- Applications shown on the herein document are examples of standard use and operation. Customers are responsible
 in comprehending the suitable use in particular applications. Ruilongyuan International Inc. makes no representation or
 warranty that such applications will be suitable for the specified use without further testing or modification.
- The products shown herein are not designed and authorized for equipments requiring high level of reliability or relating to human life and for any applications concerning life-saving or life-sustaining, such as medical instruments, transportation equipment, aerospace machinery et cetera. Customers using or selling these products for use in such applications do so at their own risk and agree to fullyindemnify Ruilongyuan International Inc. for any damages resulting from such improper use or sale.

Tel: +86-755-8290 8296 Fax: +86-755-8290 8002 E-mail: jack@ruilon.com

