

μ PA2813T1L

P-channel MOSFET

-30 V, -27 A, 6.2 mΩ

R07DS0763EJ0102 Rev.1.02 May. 28, 2013

Description

The μ PA2813T1L is P-channel MOS Field Effect Transistor designed for DC/DC converter and power management applications of portable equipment.

Features

- $V_{DSS} = -30 \text{ V } (T_A = 25^{\circ}\text{C})$
- Low on-state resistance
 - R_{DS(on)} = 6.2 mΩ MAX. (V_{GS} = -10 V, I_D = -27 A)
- 4.5 V Gate-drive available
- Small & thin type surface mount package with heat spreader
- Pb-free and Halogen free



8-pin HVSON(3333)

Ordering Information

Part No.	Lead Plating	Packing	Package
μPA2813T1L-E2-AT *1	Pure Sn	Tape 3000 p/reel	8-pin HVSON (3333)
			typ. 0.028 g

Note: *1. Pb-free (This product does not contain Pb in external electrode and other parts.)

Absolute Maximum Ratings $(T_A = 25^{\circ}C)$

Item	Symbol	Ratings	Unit
Drain to Source Voltage (V _{GS} = 0 V)	V_{DSS}	-30	V
Gate to Source Voltage (V _{DS} = 0 V)	V_{GSS}	∓20	V
Drain Current (DC) (T _C = 25°C)	I _{D(DC)}	∓27	Α
Drain Current (pulse) *1	I _{D(pulse)}	∓108	Α
Total Power Dissipation *2	P _{T1}	1.5	W
Total Power Dissipation (PW = 10 sec) *2	P _{T2}	3.8	W
Total Power Dissipation (T _C = 25°C)	P _{T3}	52	W
Channel Temperature	T _{ch}	150	°C
Storage Temperature	T _{stg}	−55 to +150	°C
Single Avalanche Current *3	I _{AS}	23	Α
Single Avalanche Energy *3	E _{AS}	54	mJ

Thermal Resistance

Channel to Ambient Thermal Resistance *2 $R_{th(ch-A)}$ 83.3 °C/W Channel to Case (Drain) Thermal Resistance $R_{th(ch-C)}$ 2.4 °C/W

Notes: *1. PW \leq 10 μ s, Duty Cycle \leq 1%

*2. Mounted on a glass epoxy board of 25.4 mm x 25.4 mm x 0.8 mmt

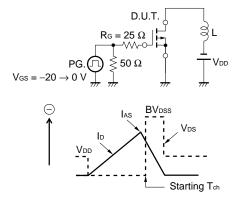
*3. Starting T_{ch} = 25°C, V_{DD} = -15 V, R_G = 25 Ω , V_{GS} = -20 \rightarrow 0 V, L = 100 μH

Electrical Characteristics (T_A = 25°C)

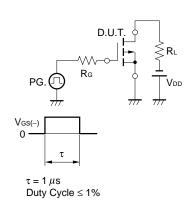
Item	Symbol	MIN.	TYP.	MAX.	Unit	Test Conditions
Zero Gate Voltage Drain Current	I _{DSS}			-1	μΑ	$V_{DS} = -30 \text{ V}, V_{GS} = 0 \text{ V}$
Gate Leakage Current	I _{GSS}			∓100	nA	$V_{GS} = \mp 20 \text{ V}, V_{DS} = 0 \text{ V}$
Gate Cut-off Voltage	$V_{GS(off)}$	-1.0		-2.5	V	$V_{DS} = -10 \text{ V}, I_{D} = -1 \text{ mA}$
Forward Transfer Admittance *1	y _{fs}	8.0			S	$V_{DS} = -10 \text{ V}, I_{D} = -13.5 \text{ A}$
Drain to Source On-state	R _{DS(on)1}		4.8	6.2	mΩ	$V_{GS} = -10 \text{ V}, I_D = -27 \text{ A}$
Resistance *1	R _{DS(on)2}		9	13	mΩ	$V_{GS} = -4.5 \text{ V}, I_D = -13.5 \text{ A}$
Input Capacitance	C _{iss}		3130		pF	$V_{DS} = -10 \text{ V},$
Output Capacitance	Coss		1490		pF	$V_{GS} = 0 V$,
Reverse Transfer Capacitance	C _{rss}		1290		pF	f = 1 MHz
Turn-on Delay Time	t _{d(on)}		16		ns	$V_{DD} = -15 \text{ V}, I_D = -13.5 \text{ A},$
Rise Time	t _r		41		ns	$V_{GS} = -10 \text{ V},$
Turn-off Delay Time	$t_{d(off)}$		196		ns	$R_G = 10 \Omega$
Fall Time	t _f		234		ns	
Total Gate Charge	Q_G		80		nC	V _{DD} = -24 V,
Gate to Source Charge	Q_{GS}		9		nC	$V_{GS} = -10 \text{ V},$
Gate to Drain Charge	Q_{GD}		42		nC	I _D = -27 A
Body Diode Forward Voltage *1	$V_{F(S-D)}$		0.9		V	I _F = 27 A, V _{GS} = 0 V
Reverse Recovery Time	t _{rr}		173		ns	I _F = 27 A, V _{GS} = 0 V,
Reverse Recovery Charge	Q _{rr}		270		nC	di/dt = 100 A/μs

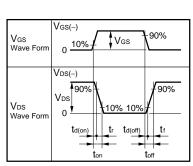
Note: *1. Pulsed

TEST CIRCUIT 1 AVALANCHE CAPABILITY



TEST CIRCUIT 2 SWITCHING TIME



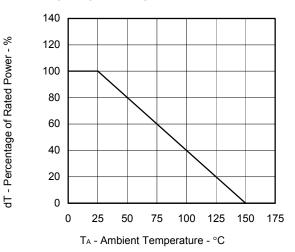


TEST CIRCUIT 3 GATE CHARGE

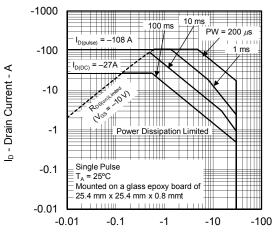
$$\begin{array}{c|c} D.U.T. \\ \hline \\ IG = -2 \text{ mA} \\ \hline \\ \hline \\ PG. \\ \hline \\ \end{array}$$

Typical Characteristics ($T_A = 25^{\circ}C$)

DERATING FACTOR OF FORWARD BIAS SAFE OPERATING AREA

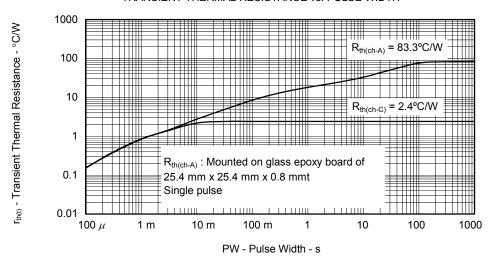


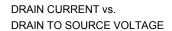
FORWARD BIAS SAFE OPERATING AREA

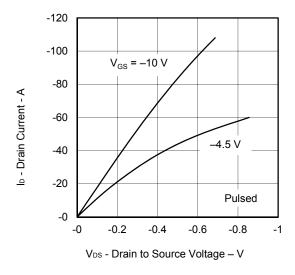


VDS - Drain to Source Voltage - V

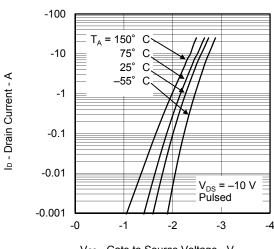
TRANSIENT THERMAL RESISTANCE vs. PULSE WIDTH







FORWARD TRANSFER CHARACTERISTICS



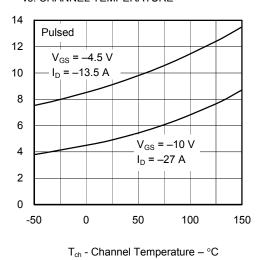
 V_{GS} - Gate to Source Voltage - V

GATE CUT-OFF VOLTAGE vs.CHANNEL **TEMPERATURE** -3 $V_{\text{GS(th)}}$ - Gate to Source Threshold Voltage - V-2 -1 Pulsed $V_{DS} = -10 V$ $I_D = -1 \text{ mA}$ -0 -50 0 50 100 150 Tch - Channel Temperature - °C

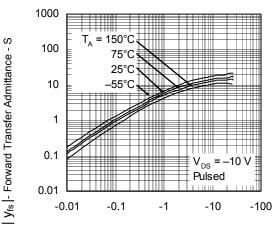
DRAIN TO SOURCE ON-STATE RESISTANCE vs.

DRAIN CURRENT To pour to provide the series of the series

DRAIN TO SOURCE ON-STATE RESISTANCE vs. CHANNEL TEMPERATURE

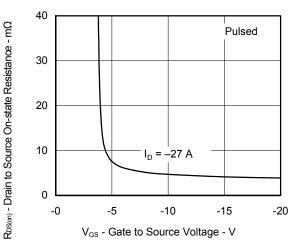


FORWARD TRANSFER ADMITANCE vs. DRAIN CURRENT

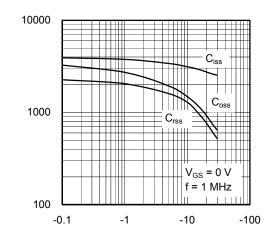


ID - Drain Current - A

DRAIN TO SOURCE ON-STATE RESISTANCE vs. GATE TO SOURCE VOLTAGE



CAPACITANCE vs. DRAIN TOSOURCE VOLTAGE

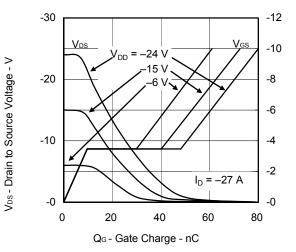


V_{DS} - Drain to Source Voltage - V

 $R_{\text{DS(on)}}$ - Drain to Source On-state Resistance - $m\Omega$

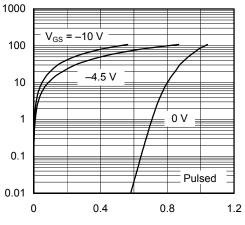
Ciss, Coss, Crss - Capacitance - pF

DYNAMIC INPUT/OUTPUT CHARACTERISTICS



Vos - Gate to Source Voltage - V

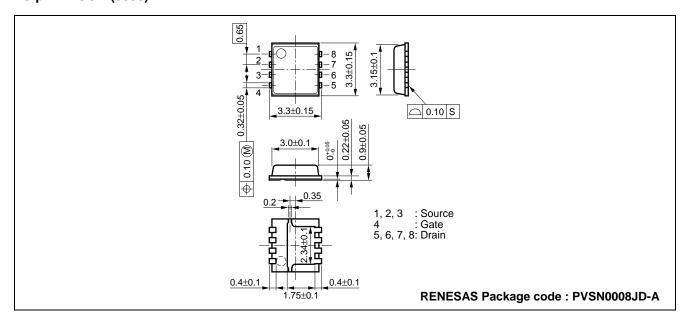
SOURCE TO DRAIN DIODE FORWARD VOLTAGE



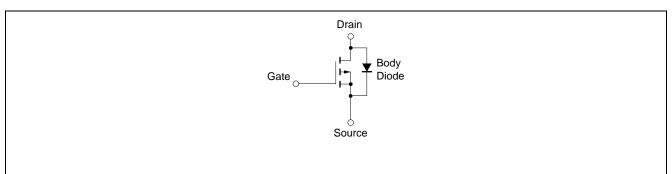
V_{F(S-D)} - Source to Drain Voltage - V

Package Drawings (Unit: mm)

8-pin HVSON (3333)



Equivalent Circuit



Remark Strong electric field, when exposed to this device, can cause destruction of the gate oxide and ultimately degrade the device operation. Steps must be taken to stop generation of static electricity as much as possible, and quickly dissipate it once, when it has occurred.

Notice

- 1. Descriptions of circuits, software and other related information in this document are provided only to illustrate the operation of semiconductor products and application examples. You are fully responsible for the incorporation of these circuits, software, and information in the design of your equipment. Renesas Electronics assumes no responsibility for any losses incurred by you or third parties arising from the use of these circuits, software, or information,
- 2. Renesas Electronics has used reasonable care in preparing the information included in this document, but Renesas Electronics does not warrant that such information is error free. Renesas Electronics assumes no liability whatsoever for any damages incurred by you resulting from errors in or omissions from the information included herein.
- 3. Renesas Electronics does not assume any liability for infringement of patents, copyrights, or other intellectual property rights of third parties by or arising from the use of Renesas Electronics products or technical information described in this document. No license, express, implied or otherwise, is granted hereby under any patents, copyrights or other intellectual property rights of Renesas Electronics or
- 4. You should not alter, modify, copy, or otherwise misappropriate any Renesas Electronics product, whether in whole or in part. Renesas Electronics assumes no responsibility for any losses incurred by you or third parties arising from such alteration, modification, copy or otherwise misappropriation of Renesas Electronics product.
- 5. Renesas Electronics products are classified according to the following two quality grades: "Standard" and "High Quality". The recommended applications for each Renesas Electronics product depends on the product's quality grade, as indicated below

"Standard": Computers; office equipment; communications equipment; test and measurement equipment; audio and visual equipment; home electronic appliances; machine tools; personal electronic equipment; and industrial robots etc.

"High Quality": Transportation equipment (automobiles, trains, ships, etc.); traffic control systems; anti-disaster systems; anti-crime systems; and safety equipment etc.

Renesas Electronics products are neither intended nor authorized for use in products or systems that may pose a direct threat to human life or bodily injury (artificial life support devices or systems, surgical implantations etc.), or may cause serious property damages (nuclear reactor control systems, military equipment etc.). You must check the quality grade of each Renesas Electronics product before using it in a particular application. You may not use any Renesas Electronics product for any application for which it is not intended. Renesas Electronics shall not be in any way liable for any damages or losses incurred by you or third parties arising from the use of any Renesas Electronics product for which the product is not intended by Renesas Electronics

- 6. You should use the Renesas Electronics products described in this document within the range specified by Renesas Electronics, especially with respect to the maximum rating, operating supply voltage range, movement power voltage range, heat radiation characteristics, installation and other product characteristics. Renesas Electronics shall have no liability for malfunctions or damages arising out of the use of Renesas Electronics products beyond such specified ranges.
- 7. Although Renesas Electronics endeavors to improve the quality and reliability of its products, semiconductor products have specific characteristics such as the occurrence of failure at a certain rate and malfunctions under certain use conditions. Further, Renesas Electronics products are not subject to radiation resistance design. Please be sure to implement safety measures to guard them against the possibility of physical injury, and injury or damage caused by fire in the event of the failure of a Renesas Electronics product, such as safety design for hardware and software including but not limited to redundancy, fire control and malfunction prevention, appropriate treatment for aging degradation or any other appropriate measures. Because the evaluation of microcomputer software alone is very difficult, please evaluate the safety of the final products or systems manufactured by you.
- 8. Please contact a Renesas Electronics sales office for details as to environmental matters such as the environmental compatibility of each Renesas Electronics product. Please use Renesas Electronics products in compliance with all applicable laws and regulations that regulate the inclusion or use of controlled substances, including without limitation, the EU RoHS Directive. Renesas Electronics assumes no liability for damages or losses occurring as a result of your noncompliance with applicable laws and regulations.
- 9. Renesas Electronics products and technology may not be used for or incorporated into any products or systems whose manufacture, use, or sale is prohibited under any applicable domestic or foreign laws or regulations. You should not use Renesas Electronics products or technology described in this document for any purpose relating to military applications or use by the military, including but not limited to the development of weapons of mass destruction. When exporting the Renesas Electronics products or technology described in this document, you should comply with the applicable export control laws and regulations and follow the procedures required by such laws and regulations.
- 10. It is the responsibility of the buyer or distributor of Renesas Electronics products, who distributes, disposes of, or otherwise places the product with a third party, to notify such third party in advance of the contents and conditions set forth in this document. Renesas Electronics assumes no responsibility for any losses incurred by you or third parties as a result of unauthorized use of Renesas Electronics products.
- 11. This document may not be reproduced or duplicated in any form, in whole or in part, without prior written consent of Renesas Electronics
- 12. Please contact a Renesas Electronics sales office if you have any questions regarding the information contained in this document or Renesas Electronics products, or if you have any other inquiries, (Note 1) "Renesas Electronics" as used in this document means Renesas Electronics Corporation and also includes its majority-owned subsidiaries.
- (Note 2) "Renesas Electronics product(s)" means any product developed or manufactured by or for Renesas Electronics



SALES OFFICES

Renesas Electronics Corporation

http://www.renesas.com

Refer to "http://www.renesas.com/" for the latest and detailed information

Renesas Electronics America Inc. 2880 Scott Boulevard Santa Clara, CA 95050-2554, U.S.A. Tel: +1-408-588-6000, Fax: +1-408-588-6130

Renesas Electronics Canada Limited 1101 Nicholson Road, Newmarket, Ontario L3Y 9C3, Canada Tel: +1-905-898-5441, Fax: +1-905-898-3220

Renesas Electronics Europe Limited
Dukes Meadow, Milliboard Road, Bourne End, Buckinghamshire, SL8 5FH, U.K
Tel: +44-1628-651-700, Fax: +44-1628-651-804

Renesas Electronics Europe GmbH

Arcadiastrasse 10, 40472 Düsseldorf, Germany Tel: +49-211-65030, Fax: +49-211-6503-1327

Renesas Electronics (China) Co., Ltd. 7th Floor, Quantum Plaza, No.27 ZhiChunLu Ha Tel: +86-10-8235-1155, Fax: +86-10-8235-7679 i. nunLu Haidian District. Beiiing 100083. P.R.China

Renesas Electronics (Shanghai) Co., Ltd.
Unit 204, 205, AZIA Center, No.1233 Lujiazui Ring Rd., Pudong District, Shanghai 200120, China Tel: +86-21-5877-1818, Fax: +86-21-6887-7858 / -7898

Renesas Electronics Hong Kong Limited
Unit 1601-1613, 16/F., Tower 2, Grand Century Place, 193 Prince Edward Road West, Mongkok, Kowloon, Hong Kong
Tel: +852-2868-9318, Fax: +852 2869-9022/9044

Renesas Electronics Taiwan Co., Ltd. 13F, No. 363, Fu Shing North Road, Taipei, Taiwan Tel: +886-2-8175-9600, Fax: +886 2-8175-9670

Renesas Electronics Singapore Pte. Ltd. 80 Bendemeer Road, Unit #06-02 Hyflux Innovation Centre Singapore 339949 Tel: +65-6213-0200, Fax: +65-6213-0300

Renesas Electronics Malaysia Sdn.Bhd.

Unit 906, Block B, Menara Amcorp, Amcorp Trade Centre, No. 18, Jln Persiaran Barat, 46050 Petaling Jaya, Selangor Darul Ehsan, Malaysia Tel: +60-3-7955-9390, Fax: +60-3-7955-9510

Renesas Electronics Korea Co., Ltd. 11F., Samik Lavied' or Bldg., 720-2 Yeoksam-Dong, Kangnam-Ku, Seoul 135-080, Korea Tel: 482-2558-3737, Fax: 482-2558-5141

© 2013 Renesas Electronics Corporation. All rights reserved.