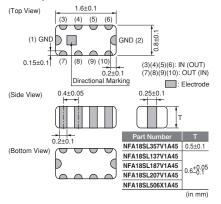
#### **Data Sheet**

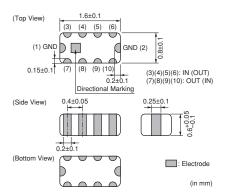
# EMIFIL® (LC Combined) Array

## NFA18SL\_V Series (0603 Size)

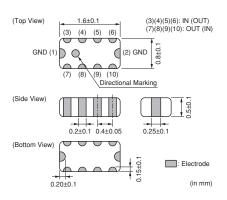
#### ■ Dimensions (NFA18SL 137/187/207/357 V1A45)



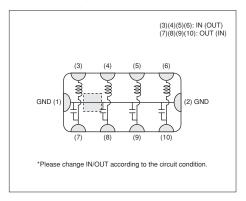
#### ■ Dimensions (NFA18SL 227 V1A45)



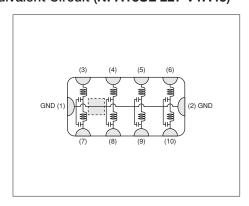
#### ■ Dimensions (NFA18SL 307/407/487 V1A45)



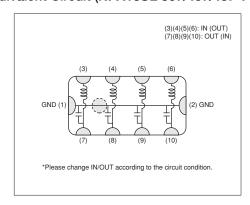
#### ■ Equivalent Circuit (NFA18SL 137/187/207/357 V1A45)



### ■ Equivalent Circuit (NFA18SL 227 V1A45)



#### ■ Equivalent Circuit (NFA18SL 307/407/487 V1A45)



Continued on the following page.

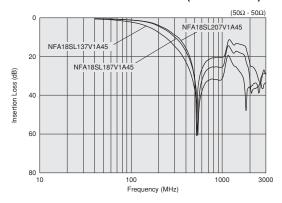
This data sheet is applied for LC Combined CHIP EMIFIL® used for General Electronics equipment for your design.

- 1. This datasheet is downloaded from the website of Murata Manufacturing co., Itd. Therefore, it's specifications are subject to change or our products in it may be discontinued without advance notice. Please check with our sales representatives or product engineers before ordering.
- 2. This datasheet has only typical specifications because there is no space for detailed specifications. Therefore, please approve our product specifications or transact the approval sheet for product specifications before ordering.

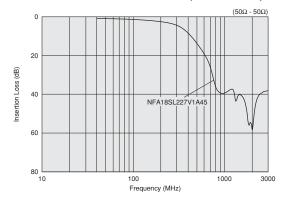
#### **Data Sheet**

Ontinued from the preceding page.

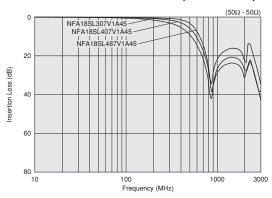
#### ■ Insertion Loss Characteristics (Main Items)



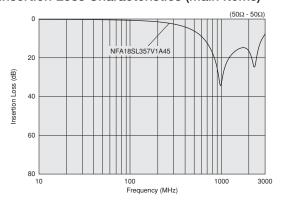
### ■ Insertion Loss Characteristics (Main Items)



#### ■ Insertion Loss Characteristics (Main Items)



### ■ Insertion Loss Characteristics (Main Items)



#### Packaging

Code	Packaging	Minimum Quantity			
L	180mm Embossed Tape	4000			
В	Bulk(Bag)	1000			

#### ■ Rated Value (□: packaging code)

Part Number	Nominal Cut-off Frequency	Insertion Loss (Cut-off Frequency)	Insertion Loss (470MHz) (min.)	Insertion Loss (800MHz) (min.)	Insertion Loss (900MHz) (min.)	Insertion Loss (2000MHz) (min.)	Rated Current	Rated Voltage	Insulation Resistance (min.)	Withstand Voltage	Operating Temperature Range
NFA18SL137V1A45□	130MHz	6dB max.	25dB	-	25dB	-	50mA	10Vdc	1000M ohm	30Vdc	-40 to +85°C
NFA18SL187V1A45□	180MHz	6dB max.	20dB		20dB	-	50mA	10Vdc	1000M ohm	30Vdc	-40 to +85°C
NFA18SL207V1A45□	200MHz	6dB max.	15dB		15dB	-	50mA	10Vdc	1000M ohm	30Vdc	-40 to +85°C
NFA18SL227V1A45□	220MHz	6dB max.	-		30dB	30dB	25mA	10Vdc	1000M ohm	30Vdc	-40 to +85°C
NFA18SL307V1A45	300MHz	6dB max.	-	20dB	20dB	-	100mA	10Vdc	1000M ohm	30Vdc	-55 to +125°C
NFA18SL357V1A45□	350MHz	6dB max.	-		15dB	13dB	35mA	10Vdc	1000M ohm	30Vdc	-40 to +85°C
NFA18SL407V1A45	400MHz	6dB max.	-	18dB	18dB	-	100mA	10Vdc	1000M ohm	30Vdc	-55 to +125°C
NFA18SL487V1A45	480MHz	6dB max.	-	15dB	15dB	-	100mA	10Vdc	1000M ohm	30Vdc	-55 to +125°C

Number of Circuits: 4

Continued on the following page.

This data sheet is applied for LC Combined CHIP EMIFIL® used for General Electronics equipment for your design.

- 1. This datasheet is downloaded from the website of Murata Manufacturing co., Itd. Therefore, it's specifications are subject to change or our products in it may be discontinued without advance notice. Please check with our sales representatives or product engineers before ordering.
- 2. This datasheet has only typical specifications because there is no space for detailed specifications. Therefore, please approve our product specifications or transact the approval sheet for product specifications before ordering.

3

### **Data Sheet**

Continued from the preceding page.

#### ■ ①Caution/Notice

#### 

Do not use products beyond the rated current and rated voltage as this may create excessive heat and deteriorate the insulation resistance.

#### Notice

Solderability of Tin plating termination chip might be deteriorated when low temperature soldering profile where peak solder temperature is below the Tin melting point is used. Please confirm the solderability of Tin plating termination chip before use.

This data sheet is applied for LC Combined CHIP EMIFIL® used for General Electronics equipment for your design.

- 1. This datasheet is downloaded from the website of Murata Manufacturing co., Itd. Therefore, it's specifications are subject to change or our products in it may be discontinued without advance notice. Please check with our sales representatives or product engineers before ordering.
- 2. This datasheet has only typical specifications because there is no space for detailed specifications. Therefore, please approve our product specifications or transact the approval sheet for product specifications before ordering.