

LXOAT OSCILLATOR

312 kHz to 120 MHz

Low Power Crystal Oscillator

DESCRIPTION

The LXOAT consists of a TTL and CMOS-compatible hybrid circuit and a miniature quartz crystal packaged in a hermetically-sealed metal DIP . Permanent, precision tuning and a hermetically sealed Aquartz crystal allows for very tight calibration tolerance and eliminates the need for a tuning capacitor a major source of long-term frequency drift.

STATER LXO-70.0N/HZ

FEATURES

- Low aging
- CMOS and TTL compatible
- Double hermetically sealed package
- Full military testing available
- 3 Volt model also available
- Optional Tri-State or Output Enable

APPLICATIONS

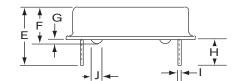
Industrial, Computer & Communications

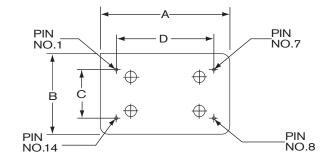
General purpose clock oscillator

Military

- Flight recorder
- Airborne hybrid computers

PACKAGE DIMENSIONS

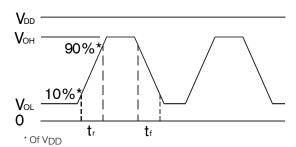




DIM	inches	mm
А	0.810 MAX.	20.57 MAX.
В	0.510 MAX.	12.95 MAX.
С	0.300 ± 0.005	7.62 ± 0.13
D	0.600 ± 0.005	15.24 ± 0.13
Е	0.430 TYP.	10.92 TYP.
F	0.240 MAX.	6.10 MAX.
G	0.040 TYP.	1.02 TYP.
Н	0.150 MIN.	3.81 MIN.
I	0.018 ± 0.002	0.46 ± 0.05
J	0.070 TYP.	1.78 TYP.

^{*} Position of bumps for reference only

OUTPUT WAVE FORM





SPECIFICATIONS

Specifications are typical at 25 °C unless otherwise noted. Specifications are subject to change without notice.

Supply Voltage (V_{DD}) 5V ± 10% (3.3V available)

 Calibration
 ± 100 ppm (0.01%)

 Tolerance (at 5V)
 ± 1000 ppm (0.1%)

± 10000 ppm (1.0%)

Frequency 0° C to $+50^{\circ}$ C from ± 5 to ± 30 ppm

Stability $-10^{\circ}\text{C} \text{ to } +70^{\circ}\text{C} \text{ from } \pm 10 \text{ to } \pm 50 \text{ppm}$

-40°C to +85°C from ± 20 to ± 100ppm

-55°C to +125°Cfrom 30 to ± 100ppm

Supply Current 4 mA to 60 mA (Depending on freq.)

Output Levels V_{OL} V_{OH}

TTL 0.4V MAX. 2.4V MIN. CMOS 0.5V MAX. 4.5V MIN.

Start-up Tme 5 ms MAX.

Rise/Fall Tme 6 ns Typ., 10 ns MAX.

Duty Cycle 40% Min., 60% MAX.

Aging, first year 10 ppm MAX.

Shock, survivål 1,000 g peak 1 ms, 1/2 sine

Vibration survival 10 g RMS 10-2000 Hz

Operating Temperature -10°C to +70°C (Commercial)

 -40° C to $+85^{\circ}$ C (Industrial) -55° C to $+125^{\circ}$ C (Military)

Storage Temperature -55°C to +125°C

- 1. Tighter tolerances available for calibration and stability
- 2. Does not include calibration tolerance
- 3. High shock version available

Note: All parameters are measured at ambient temperature with a 10M Ω and 10pF load at 5V

ABSOLUTE MAXIMUM RATINGS

Supply Voltage V_{DD} -0.3V to 7V Storage Temperature -55°C to +125°C

ENABLE VS. TRI-STATE

Enable: When pin 1 is low (0), the oscillator stops

oscillation.

Tri-state: When pin 1 is low, the oscillator is running.

However the output buffer amplifier stops functioning and output is in high impedance

(Z) state.

	Enable	Tri-state
Current consumption when pin 1 is low	Low	High
Output recovery delay when pin 1 changes from low (0) to high (1)	Delayed	Immediate


PIN CONNECTIONS

- 1. Output Enable, INH (Tri-State) or NC
- 7. Ground
- 8. Output
- $14.\ V_{\text{\tiny DD}}$

PACKAGING

LXOAT - Tube Pack (Standard)

HOW TO ORDER LXOAT CRYSTAL OSCILLATORS



10111 - Rev E

