

SURFACE MOUNT SCHOTTKY BARRIER RECTIFIER

VOLTAGE RANGE 20 to 60 Volts CURRENT 1.0 Ampere

FEATURES

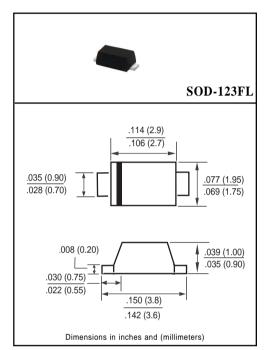
- * Low power loss, high efficiency
- * Low leakage
- * Low forward voltage
- * High current capability
- * High speed switching
- * High surge capabitity
- * High reliability

MECHANICAL DATA

- * Epoxy: Device has UL flammability classification 94V-O
- * Mounting position: Any
- * Weight: 0.016 gram



Ratings at 25 °C ambient temperature unless otherwise specified. Single phase, half wave, 60 Hz, resistive or inductive load. For capacitive load, derate current by 20%.



MAXIMUM RATINGS (At TA = 25°C unless otherwise noted)

RATINGS	SYMBOL	SS2L	SS3L	SS4L	SS5L	SS6L	UNITS
Maximum Recurrent Peak Reverse Voltage	Vrrm	20	30	40	50	60	Volts
Maximum RMS Voltage	Vrms	14	21	28	35	42	Volts
Maximum DC Blocking Voltage	VDC	20	30	40	50	60	Volts
Maximum Average Forward Rectified Current .375" (9.5mm) lead length at TA-55°C	ю		Amps				
Peak Forward Surge Current 8.3 ms single half sine-wave superimposed on rated load (JEDEC method)	IFSM		Amps				
Typical Junction Capacitance (Note1)	CJ		pF				
Operating Temperature Range	TJ		° C				
Storage Temperature Range	Тѕтс	-55 to + 150					

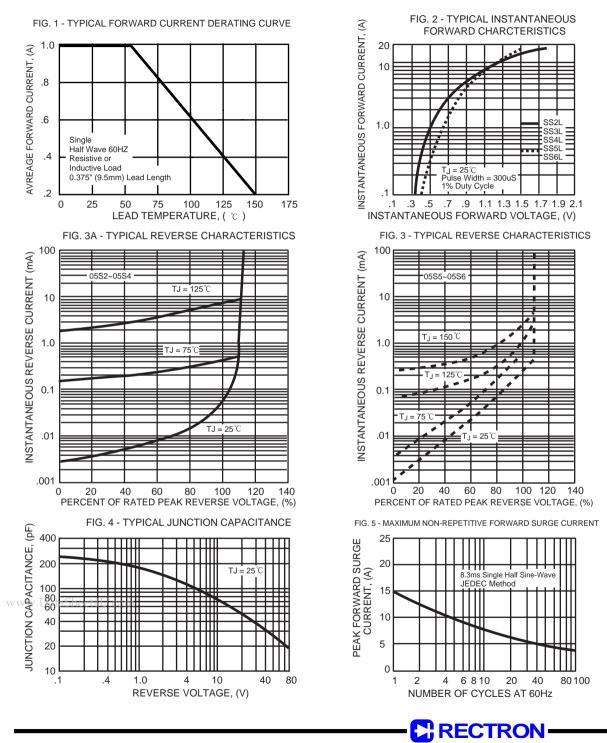
ELECTRICAL CHARACTERISTICS (At TA = 25°C unless otherwise noted)

CHARACTERISTICS		SYMBOL	SS2L	SS3L	SS4L	SS5L	SS6L	UNITS
Maximum Instantaneous Forward Voltage at 1.0A DC		Vf	.55			.7	.70	
Maximum Average Reverse Current	@Ta = 25°C	al a	1.0					mAmps
at Rated DC Blocking Voltage	$@Ta = 100^{\circ}C$	IK	10					mAmps

NOTES: 1. Measured at 1 MHz and applied reverse voltage of 4.0 volts.

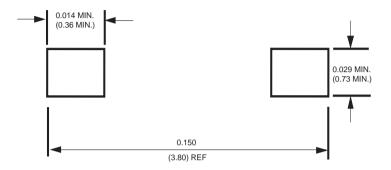
2. "Fully ROHS compliant", "100% Sn plating (Pb-free)".

2006-3



www.DataSheet4U.com

Mounting Pad Layout



Dimensions in inches and (millimeters)

www.DataSheet4U.com



www.DataSheet4U.com