

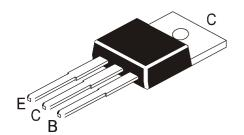
Continental Device India Limited

An ISO/TS 16949, ISO 9001 and ISO 14001 Certified Company





NPN PLASTIC POWER TRANSISTOR



CDL13005R

TO-220
Plastic Package
For Lead Free Parts, Device
Part # will be Prefixed with
"T"

Used in Energy Saving Lights and Power Switch Circuits

ABSOLUTE MAXIMUM RATINGS

| DESCRIPTION | SYMBOL | VALUE | UNIT |
|---|----------------------------------|--------------|------|
| Collector Base Voltage | V _{CBO} | 700 | V |
| Collector Emitter Voltage | V _{CEO} | 400 | V |
| Emitter Base Voltage | V _{EBO} | 9 | V |
| Collector Current Continuous | I _C | 4 | А |
| Power Dissipation upto T _a =25°C | P _D | 2 | W |
| Power Dissipation upto T _c =25°C | P _D | 75 | W |
| Operating And Storage Junction Temperature Range | T _{j,} T _{stg} | - 55 to +150 | °C |

ELECTRICAL CHARACTERISTICS (T_c=25°C unless specified otherwise)

| ELECTRICAL CHARACTERIOTICS (16-20 Carriers specified carefulac) | | | | | | | | |
|--|------------------------------------|---|------|-----|-----|------|--|--|
| DESCRIPTION | SYMBOL | TEST CONDITION | MIN | TYP | MAX | UNIT | | |
| Collector Cut Off Current | I _{CBO} | V_{CB} =700 V , I_{E} =0 | | | 0.1 | mA | | |
| Emitter Cut Off Current | I _{EBO} | $V_{EB}=9V$, $I_{C}=0$ | | | 0.1 | mA | | |
| DC Current Gain | *h _{FE} | $I_C=1A$, $V_{CE}=5V$ | 10 | | 50 | | | |
| Ratio Between h_{FE1} of Low Current and h_{FE2} of High Current | h _{FE1} /h _{FE2} | $h_{FE1} I_C=5mA, V_{CE}=5V$ $h_{FE2} I_C=1A, V_{CE}=5V$ | 0.75 | | | | | |
| Collector Emitter Saturation Voltage | *V _{CE (sat)} | $I_{C}=2A, I_{B}=0.5A$ | | | 0.6 | V | | |
| Base Emitter Saturation Voltage | *V _{BE (sat)} | $I_{C}=2A, I_{B}=0.5A$ | | | 1.5 | V | | |
| Transition Frequency | f _T | V _{CE} =10V, I _C =500mA, f=1MHz | 5 | | | MHz | | |

Switching Time

| DESCRIPTION | SYMBOL | SYMBOL TEST CONDITION | | TYP | MAX | UNIT |
|--------------|----------------|----------------------------------|--|-----|-----|------|
| Fall Time | t _f | $I_C=2A$, $I_{B1}=-1_{B2}=0.4A$ | | | 0.8 | μs |
| Storage Time | t _s | V _{CC} =120V | | | 3.6 | μs |

| *h _{FE} Classification | A: 10 - 21 | A: 10-21 B: 20-31 | | E: 40 - 50 | |
|--|---------------|-------------------|---------------|---------------|--|
| Marking Product is pre-selected in DC Current | CDL 13005R | CDL 13005R | CDL 13005R | CDL 13005R | |
| Gain (Groups A to E). CDIL reserves the | A XX | B XX | C XX | E XX | |
| right to ship any of the group(s) to customers depending on production | | | | | |
| availability. XX=date code | | | | | |

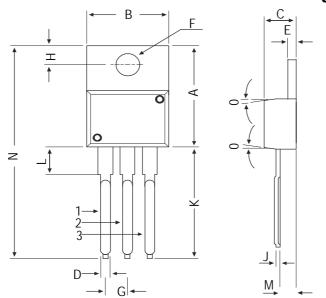
*Pulse Test $t_p \le 300$ ms, Duty Cycle $\le 2\%$

CDL13005RRev040706D

TO-220

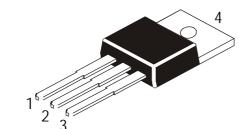
Plastic Package
For Lead Free Parts, Device
Part # will be Prefixed with "T"

TO-220 Plastic Package



| DIM | MIN MAX | | | | |
|-----|--------------------|-------|--|--|--|
| Α | 14.42 | 16.51 | | | |
| В | 9.63 10.67 | | | | |
| С | 3.56 | 4.83 | | | |
| D | _ | 0.90 | | | |
| E | 1.15 | 1.40 | | | |
| F | 3.75 | 3.88 | | | |
| G | 2.29 | 2.79 | | | |
| Н | 2.54 | 3.43 | | | |
| J | _ | 0.56 | | | |
| K | 12.70 | 14.73 | | | |
| L | 2.80 | 4.07 | | | |
| М | 2.03 | 2.92 | | | |
| N | - 31.24 | | | | |
| 0 | 7 DEG | | | | |

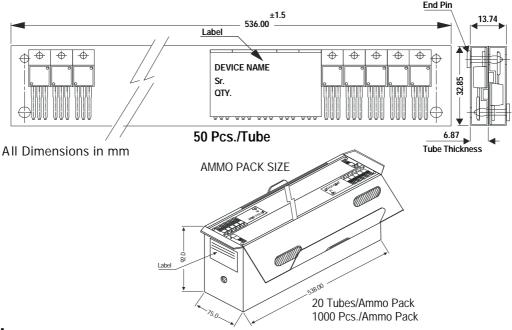
All diminsions in mm.



Pin Configuration

- 1. Emitter
- 2. Collector
- 3. Base
- 4. Collector

TO-220 Tube Packing



Packing Detail

| PACKAGE | STANDARD PACK | | INNER CARTON BOX | | OUTER CARTON BOX | | |
|------------|--------------------------------|----------------|---|--------------|--------------------------------------|----------------|------------------|
| | Details | Net Weight/Qty | Size | Oty | Size Oty GrW | | |
| TO-220 /FP | 200 pcs/polybag 50 pcs/tube | 3 | 3" x 7.5" x 7.5" 3.5" x 3.7" x 21.5" | 1.0K 1.0K | 17" x 15" x 13.5" 19" x 19" x 19" | 16.0K 10.0K | 36 kgs 29 kgs |

CDL13005RRev040706D

TO-220 **Plastic Package** For Lead Free Parts. Device Part # will be Prefixed with

Component Disposal Instructions

- 1. CDIL Semiconductor Devices are RoHS compliant, customers are requested to please dispose as per prevailing Environmental Legislation of their Country.
- 2. In Europe, please dispose as per EU Directive 2002/96/EC on Waste Electrical and Electronic Equipment (WEEE).

Customer Notes

Disclaimer

The product information and the selection guides facilitate selection of the CDIL's Semiconductor Device(s) best suited for application in your product(s) as per your requirement. It is recommended that you completely review our Data Sheet(s) so as to confirm that the Device(s) meet functionality parameters for your application. The information furnished in the Data Sheet and on the CDIL Web Site/CD are believed to be accurate and reliable. CDIL however, does not assume responsibility for inaccuracies or incomplete information. Furthermore, CDIL does not assume liability whatsoever, arising out of the application or use of any CDIL product; neither does it convey any license under its patent rights nor rights of others. These products are not designed for use in life saving/support appliances or systems. CDIL customers selling these products (either as individual Discrete Semiconductor Devices or incorporated in their end products), in any life saving/support appliances or systems or applications do so at their own risk and CDIL will not be responsible for any damages resulting from such sale(s).

CDIL strives for continuous improvement and reserves the right to change the specifications of its products without prior notice.



CDIL is a registered Trademark of **Continental Device India Limited**

C-120 Naraina Industrial Area, New Delhi 110 028, India. Telephone + 91-11-2579 6150, 4141 1112 Fax + 91-11-2579 5290, 4141 1119 email@cdil.com www.cdilsemi.com

CDL13005RRev040706D