



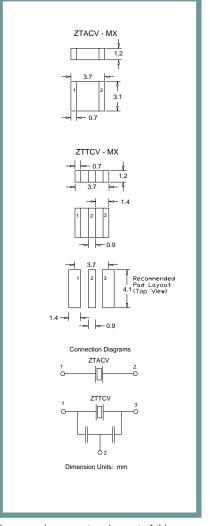
### **Product Features:**

Low Cost Compatible with Leadfree Processing

Applications: Storage Media Home Appliance Microprocessors Office Automation

Frequency	7 MHz to 50 MHz
ESR (Equivalent Series Resistance)	See Table Below
Frequency Tolerance @ 25° C	±0.5%
Frequency Stability over Temperature	±0.3%
Aging	±0.3% Max. for 10 Years
Temperature	
Operating	-40° C to +85° C
Storage	-40° C to +85° C Standard

Part	Frequency	ESR	C1	C2
	(MHz)	(Ω Max.)	(pF)	(pF)
ZTTCV-MX	13 to 19.9	40	30	30
ZTTCV-MX	20 to 25.9	40	15	15
ZTTCV-MX	26 to 50	40	5	5
ZTACV-MX	7 to 12.9	60	30*	30*
ZTACV-MX	13 to 19.9	40	30*	30*
ZTACV-MX	20 to 25.9	40	15*	15*
ZTACV-MX	26 to 50	40	5*	5*
* Recommended external canacitance, not internal to the device				



The terminations of the ZTACV and ZTTCV series ceramic resonator are Pb free. Pb may be contained in the ceramic resonator element of this device and is exempted via item 7 of the RoHS annex. This ceramic resonator series is considered RoHS compliant.

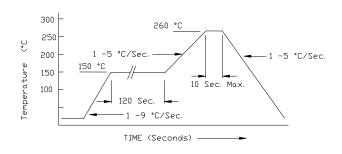
Part Number Guide Sa	mple Part Number: ZTTCV - MX - 20	.000
Part Series	Package Code	Frequency
ZTTCV - (internal capacitors)  ZTACV - (must supply external capacitance for proper circoperation)	MX	- 20.000 MHz

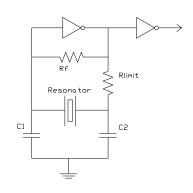




#### **Pb Free Solder Reflow Profile:**

# **Typical Circuit:**



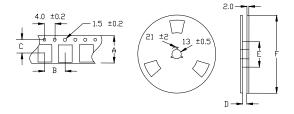


### **Package Information:**

MSL = 1

Termination = e1 (Sn / Cu / Ag).

### **Tape and Reel Information:**



Quantity per Reel	1000
Α	12 +/3
В	8 +/2
С	5.5 +/2
D	13 +/-1 or 12 +/-3
Е	60 / 80
F	180 / 250

### **Environmental Specifications**

Thermal Shock	MIL-STD-883, Method 1011, Condition A
Moisture Resistance	MIL-STD-883, Method 1004
Mechanical Shock	MIL-STD-883, Method 2002, Condition B
Mechanical Vibration	MIL-STD-883, Method 2007, Condition A
Resistance to Soldering Heat	J-STD-020C, Table 5-2 Pb-free devices (except 2 cycles max)
Hazardous Substance	Pb-Free / RoHS / Green Compliant
Solderability	JESD22-B102-D Method 2 (Preconditioning E)
Terminal Strength	MIL-STD-883, Method 2004, Test Condition D
Gross Leak	MIL-STD-883, Method 1014, Condition C
Fine Leak	MIL-STD-883, Method 1014, Condition A2, R1=2x10-8 atm cc/s
Solvent Resistance	MIL-STD-202, Method 215

## Marking

Line 1: Frequency

<sup>\*</sup>Units are backward compatible with 240C reflow processes