## **FEATURES**

- Digital Codes Available: Incremental: A/B or Quadrature Absolute: Binary or Gray
- Up to 98 pulses per revolution (PPR)
- Analog resistive output for use as a potentiometer
- High temperature materials meet 85° requirements
- Push button feature allows dual function with single shaft input

The 700 Series is the economical solution to virtually any digital encoder or potentiometer requirement. As the latest version in our new generation of rotary encoder products, the 700 Series has been freshly tooled to include resistive analog output for potentiometer applications, as well as the standard digital code for direct interface with a microprocessor. The .890" package enhances the original design concept, delivering high performance and quality levels in the triple digit PPMs.

Electroswitch leads the market in rotational torque management for encoders. Our process includes digital maps to ensure repeatable and quantitative measurement.

Newly introduced in the 700 Series in an integrated push-button, which permits two functions in a single shaft. This feature provides system cost savings and user-friendly interface for input selection. The push-button feature is offered in the same package size as the standard 700, with a complete interface for scrolling through a menu and making a selection.

The 700 Series features a wide range of standard configurations to fulfill most needs. As with standard product, customized versions for volume applications also benefit from Electroswitch's cost-effective, automated production processes to build in quality performance.



## **APPLICATIONS**



# TIMER AND TEMPERATURE SELECTION

Incremental output codes are ideal for scroll functions required for input devices. Resistive output for temperature input selection.



# HVAC TEMPERATURE AND FAN CONTROL

Digital or analog output for temperature with direct drive to display and fan control for automotive use.



### **ELECTRONIC RANGE CONTROL**

Control of bake time, temperature and duration in residential and commercial applications.



#### PANEL INPUT DEVICE

Used to scroll through menu via shaft rotation; for selecting menu item via pushbutton.



## **AUDIO INPUT**

Volume control for all amplifier applications; automotive, musical, home, and professional.



### **700 Series Application Notes**

With the introduction of the 700 Series Mechanical Encoder and Potentiometer, Electroswitch delivers a low cost, multifunctional rotary interface with repeatable torque and 'feel' to match the user's needs.

New to the 700 Series is the addition of resistive (analog) output. Therefore, users have the unprecedented option of choosing between two types of outputs; digital or resistive. The digital outputs are available in absolute or incremental code, and reflect Electroswitch's many years of technological expertise in this area. The resistive outputs are available in 5K or 10K linear tapers; custom outputs can be developed upon request. All of these variations are offered in the same package size and may be used in any combination. The typical absolute code is either gray or binary. The four or five bit output gray code provides the benefit of only one bit change per change of state.

The incremental output code is known as an A/B counting code. As the shaft is rotated, two wave forms are generated and the A/B code 'counts' these pulses, sending them to the microprocessor to determine a 'relative' position. The counts or pulses continue with the rotation of the shaft, which allows the position to change infinitely, or as the microprocessor allows. Direction may be determined by analyzing the phase difference between the two channels.

The A/B code is also known as a quadrature. In full quadrature, each change of state in the two waveforms is counted, providing the highest form of resolution at 4 counts per cycle. In half quadrature, only the changes of state in one wave form are counted, providing 2 counts per cycle. While in quarter quadrature, only the rise in one wave form is counted, providing 1 count per cycle.

The 700 Series features 12, 16, 24, 32 or 36 mechanical detent positions that provide up to 36 electrical outputs per revolution in standard offering. Without mechanical detents, the resolution per rotation can be much higher. Electroswitch offers up to 96 electrical outputs per revolution in this non-detented method in custom applications.

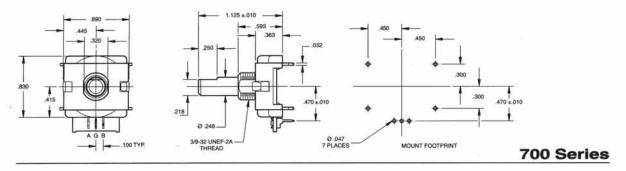
Several options within the 700 Series make it unique and a valuable choice for any user. Our push-button feature allows two functions to be controlled by one shaft. By integrating the push-button function into its standard design, Electroswitch has been able to keep the package size the same for all of the 700 Series products. This push-button feature is ideal for scrolling and select functions, or to incorporate an on-off option in one rotary package size.

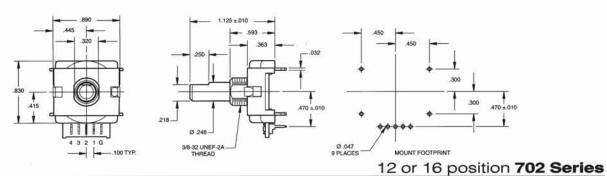
Standard mounting configuration is shaft perpendicular to the mounting board, with a bracket for additional mounting strength.

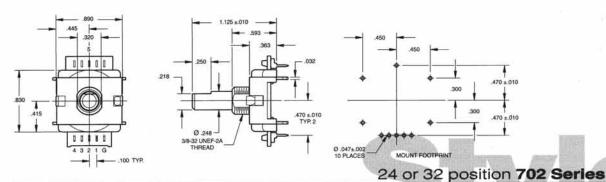
# Applications

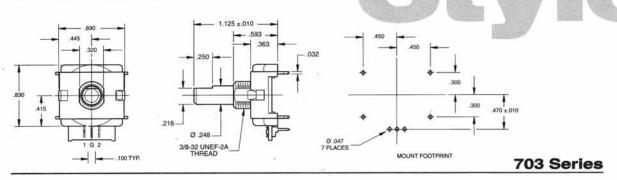


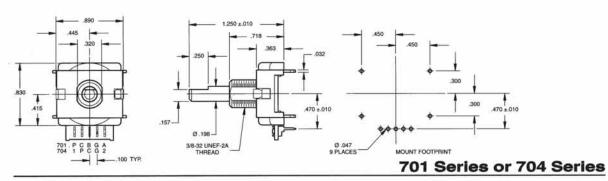
## 700 Series Encoder Configurations





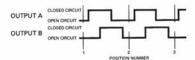




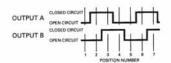


### **Truth and Output Tables**

QUADRATURE CODE FULL CYCLE PER DETENT (12, 16, 24 POSITION)

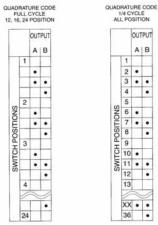


QUADRATURE CODE 1/4 CYCLE PER DETENT (12,16, 24, 32, OR 36 POSITION)





· INDICATES LOGIC LOW



GRAY CODE 16 POSITION (\*)

		OUTPUT				
		1	2	4	8	16
	1					
	2	•				
	3	•				
	4					
	5					
SNO	6	•				
SWITCH POSITIONS	7	•		•		
	8					
	9					
	10		Ι.		•	
Š	11	•				
S	12	Т	•			
	13					
	14					
	15	•				
	16					

 12 position gray code is the same as a 16 position without positions 11 through 14.

		OUTPUT				
		1	2	4	8	16
	17		П		•	
	18				•	
	19		•		٠	•
	20				•	•
	21					
SNS	22					
H	23	•				
SSI	24				•	
TCH POSITIONS	25					
2	26	•				
₹	27					
S	28					
	29					
	30					
	31					
	32					

 24 position gray code is the same as a 32 position without positions

## Ordering the 700 Series Encoder

Code

700: Quadrature

701: Quadrature with Push-button

702: Absolute

703: Resistive

704: Resistive with Push-button

**Electrical Cycles or Resistive Value** 

700: 06, 08, 09, 12, 16, 24, 32 or 36 701: 06, 08, 09, 12, 16, 24, 32 or 36

702:01

703: 05K or 10K 704: 05K or 10K **Number of Detent Positions** 

700: 12, 16, 24, 32, 36 or 00: No Detents 701: 12, 16, 24, 32, 36 or 00: No Detents

702: 12, 16, 24, or 32

703: 00: No Detents 704: 00: No Detents

701

700 Series Standard Offerings

700-09-36 700-16-16 700-24-24

701-08-32 701-04-16 701-06-24

702-01-12 702-01-16

702-01-24

08

703-05-00 704-05-00 703-10-00 704-10-00 32

## **Specifications**

Current Carrying Capacity	Resistive 0.5 watt	Deter
Switching Load	1mA at 115 VAC, 15mA at 14 VDC	Mold
Shock Humidity	MIL-STD 202E	Board
Dielectric Strength	750 volts	Push
Contact Resistance	1 ohm typical	
Contact Bounce	5 ms @ 15 RPM	1930a
Contacts F	Phosphor-bronze gold interface with program board	THE
Codes	Resistive, Quadrature, A/B, Binary, Gray	- AND T
Code Program	Non-shorting typical	NAME OF THE OWNER,
Operating Forces 16 pos	sition = 7.5 inoz. ±20%, 36 position = 4.5 inoz. ±20%	
Life (50% loss in torque	50,000 cycles over life. High temperature operation will reduce detent life.)	
Operating Temperature	-40°C to +85°C	_
Shaft Material	Molded plastic	
Anti-Rotation Device Fla	atted mounting bushing .375" dia. x .320", double "D"	

Detent Angles	36°, 30°, 22.5°, 15°, 11.25°, 10°; others upon request
Molded Construction	Valox plastic rated 94 V-O or better
Board Material	FR-4 with 1 oz. copper clad, plated
Push-Button Characteris	tics Stroke: .065 ±.015
	Push-Button Force: 15 oz. max.
	Push-Button Resistance: 80 ohms max.
HEA (FEEL MANN)	Torque: 12, 24 position = $1.6 \pm .3$ inoz.
BETT WHEN THE	Torque: 16 position = 2 ±.3 inoz.
	Torque: 32, 36 position = 1.2 ±.3 inoz.
	Contact Resistance: 5 ohms max.
	Contact Bounces: 5 ms max. @ 15 RPM
	Push-Button Life: minimum 250,000 operations





## **Mouser Electronics**

**Authorized Distributor** 

Click to View Pricing, Inventory, Delivery & Lifecycle Information:

## **Electroswitch:**

<u>700-06-24-559</u> <u>702-01-24</u> <u>702-01-16</u> <u>700-09-36</u> <u>700-16-16</u> <u>704-20-00</u> <u>700-24-24</u> <u>701-04-16</u> <u>704--05-00</u> <u>701-06-</u>24 <u>701-08-32</u> <u>703-20-00</u> <u>703-10-00</u> <u>703-05-00</u>