

DC/DC Converters

TEP 160WIR Series, 144 – 182 Watt

Features

- Compact metal package
- Ultra wide 4:1 input voltage ranges 8.5–36, 16.5–75, 43–160 VDC
- EN 50155 approval for railway applications
- Very high efficiency up to 91%
- No minimum load
- Soft start
- Ajustable output voltage +10/-20%
- Sense line
- Remote On/Off input
- Under voltage lock-out circuit
- Reverse input voltage protection
- Over temperature protection
- Optional Heatsink
- Optional as chassis mount models with screw terminal block and EMI Filter
- 3-year product warranty



(Models pictured with optional heatsink)

The TEP 160WIR Series is a family of isolated high performance dc-dc converter modules with ultra-wide 4:1 input voltage ranges which come in a rugged, sealed industry standard half brick package.

A very high efficiency allows full power operation without forced air cooling at 25°C This temperature can be increased to 40°C with optional mounted heatsink or up to 60°C when mounted on an iron base plate. The very wide input voltage range and reverse input voltage protection make these converters interesting solution for battery operated systems. Typical applications are in telecom/datacom, industry control and railway systems for on board power distribution.

These series is available in many optional designs on demand --> see options.

Standard Models					
Order code	Input voltage	Output voltage	Output current max.	Efficiency typ.	
TEP 160-2412WIR		12 VDC	12 A	90 %	
TEP 160-2413WIR	8.5 – 36 VDC	15 VDC	9.5 A	9 1 %	
TEP 160-2415WIR	(24 VDC nominal)	24 VDC	6.0 A	90 %	
TEP 160-2416WIR		28 VDC	5.0 A	90 %	
TEP 160-2418WIR		48 VDC	3.0 A	90 %	
TEP 160-4812WIR		12 VDC	13 A	91 %	
TEP 160-4813WIR	16.5 – 75 VDC	15 VDC	10 A	91 %	
TEP 160-4815WIR	(48 VDC nominal)	24 VDC	6.5 A	91 %	
TEP 160-4816WIR		28 VDC	5.5 A	91 %	
TEP 160-4818WIR		48 VDC	3.2 A	91 %	
TEP 160-7212WIR		12 VDC	15 A	90 %	
TEP 160-7213WIR	43 – 160 VDC	15 VDC	12 A	90 %	
TEP 160-7215WIR	(72 VDC nominal)	24 VDC	7.5 A	90 %	
TEP 160-7216WIR		28 VDC	6.5 A	90 %	
TEP 160-7218WIR		48 VDC	3.8 A	90 %	
Options					
TEP-HS1	Heat-sink for standard version (incl. mounting screws and thermal pad)				
TEP-MK1	Din-rail mounting kit for chassis mount models (incl. mounting screws)				
TCK-xxx	Common mode chokes for filter proposals to meet EN55022 class A/B> see application note				
	Models with 3.3 VDC/~ 40 A or 5.0 VDC/~ 30 A output				
	Chassis mount models with screw terminal block				
on demand	Chassis mount models with screw terminal block and input filter to meet EN 555022 class A Negative (passive = Off) Remote On/Off function (standard is passive = On)			22 class A	
	Sync pin to synchronize switching frequency of up to 3 units (EMC reason)				
•	· / · · · / · ······		- , /		

TRACO[®] POWER

DC/DC Converters TEP 160WIR Series 144 – 182 Watt

Input Specifications				
		71		
Start-up voltage 24 V 48 V 72 V		18 VDC max.		
48 V models:		7.3 – 8.1 VDC 15.5 – 16.3 VDC 33.0 – 36.0 VDC		
Surge voltage (1 sec. max.) 24 V models: 48 V models: 72 V models:		50 VDC 100 VDC 185 VDC		
Conducted noise		EN 55022 class A/B with external components see application note		
ESD (electrostatic discharge)		EN 61000-4-2, air ±8 kV, contact ±6 kV, perf. criteria A		
Radiated immunity		EN 61000-4-3, 20 V/m, perf. criteria A		
Fast transient / Surge	24/48V models: 72 V models:	EN 61000-4-4, ± 2 kV, perf. criteria A EN 61000-4-5, ± 2 kV perf. criteria A With external input capacitor: chemi-con KY 200 μ F, 100 V, ESR 48 mOhm ruby-con BXF 100 μ F, 250 V		
Conducted immunity		EN 61000-4-6, 10 Vrms, perf. criteria A		
Reverse voltage protection		parallel diode		
Recommended input fuse (slow blow)	20 A 10 A			
Output Specifications				
Voltage set accuracy (at full load, nominal input)		±1 %		
Output voltage adjustment		+10 % / -20 % by external resistor see application note		
Regulation- Input variationVin min. to Vin- Load variation (0 - 100%)	max.	0.1 % max. 0.1 % max.		
Temperature coefficient		±0.02 %/K		
Minimum load		not required		
Remote sense		10 % max. of Vout nom. (trim up value to subtract)		
	12 / 15 VDC models: 24 / 28 VDC models: 48 VDC models:	100 mVp-p typ. 200 mVp-p typ. 300 mVp-p typ.		
Start up time (nominal Vin and constant resistive load)	75 ms typ. (at power On or remote On)			
Transient response (25% load step change)	250 μs typ.			
Output current limitation	at 120 – 150 % of lout max.			
Over voltage protection	at 115 – 130 % of Vout nom.			
Short circuit protection	indefinite, automatic recovery.			

TRACO[®] POWER

DC/DC Converters TEP 160WIR Series 144 – 182 Watt

General Specificatio	ns			
Temperature ranges Thermal impedance	– Operating – Case temperature – Storage – without heat-sink		-40°C to +75°C +115°C max. -55°C to +125°C 6.1°C/W	
Power Derating	– with heat-sink		5.1°C/W depending on installation! 1.5 %/K above +25°C 1.5 %/K above +40°C 1.8 %/K above +60°C please refer to application note for temperature measure point that should not exceed 115°C.	
Over temperature protection			at +120°C	
Thermal shock, mechanical shock & vibration - Test conditions			EN 61373, MIL-STD-810F www.tracopower.com/products/mil810.pdf	
Humidity (non condensing)			95 % rel H max.	
Reliability, calculated MTBF (MIL-HDBK-217F, at +25°C, ground benign)			75′000 h	
Isolation voltage (60sec.)	– Input/Output – Input/Case		2'250 VDC (basic insulation) 1'600 VDC	
Isolation capacitance	– Input/Output		2500 pF max.	
Isolation resistance	- Input/Output (500 VDC)		>1 GOhm min.	
Switching frequency			250 kHz typ. (puls width modulation)	
Safety standards			EN 50155, UL 60950-1, IEC/EN 60950-1	
Safety approvals	– UL/cUL (entry pending) – Railway		www.ul.com -> certifications -> File e188913 www.tracopower.com/products/tep-coc.pdf	
Remote On/Off	- positive logic (standard) - negative logic (option) - Off idle current:	– Off:	3 to 12 VDC or open circuit 0 to 1.2 VDC or short circuit pin 1 and 3 0 to 1.2 VDC or short circuit pin 1 and 3 3 to 12 VDC or open circuit 3 mA	
Environmental compliance	– Reach – RoHS		www.tracopower.com/products/tep160wir-reach.pdf RoHS directive 2002/95/EC	

Application note: www.tracopower.com/products/tep160wir-application.pdf

Max. capacitive load [µF]	12 VDC	15 VDC	24 VDC	28 VDC	48 VDC
24 VDC Input models	10'000	6'300	2′500	1′700	620
48 VDC Input models	10'800	6'600	2'700	1'900	660
110 VDC Input models	12′500	8'000	3'100	2′300	790

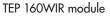
All specifications valid at nominal input voltage, full load and +25°C after warm-up time unless otherwise stated.

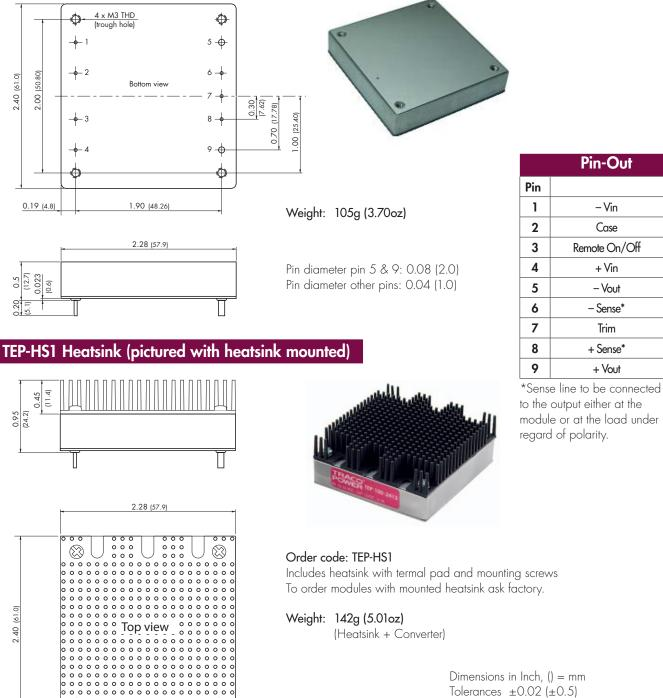
TRACO[®] POWER

DC/DC Converters TEP 160WIR Series 144 - 182 Watt

General Specifications		
Casing material	metal	
Potting material	silicon (UL94V-0 rated)	
Base material	FR4	

Dimensions





 (\mathbb{Z})

000 000 000 000

 (\mathfrak{A})

Pin pich tolerances ± 0.01 (± 0.25)

Mounting hole pich tolerances ± 0.01 (± 0.25)



Options (on demand)

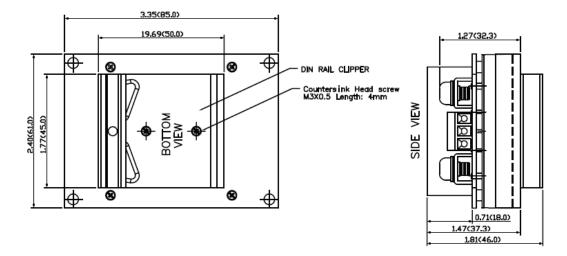
Chassis mount models with screw terminal block



Chassis mount models with screw terminal block and input filter to meet EN 555022 class A



DIN-rail clip for chassis mount models



Specifications can be changed any time without notice.



Jenatschstrasse 1 · CH-8002 Zurich · Switzerland Tel. +41 43 311 45 11 · Fax +41 43 311 45 45 · info@traco.ch · www.tracopower.com

