Vishay Thin Film



RoHS

HALOGEN

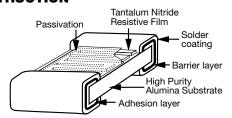
FREE

Precision Thin Film Non-Magnetic Resistor, Surface Mount Chip, ± 25 ppm/°C, Tolerances to 0.1 %



These devices eliminate materials that would disturb magnetic fields applications such as in MRI magnetic resonance imaging machines. The PNM series chip resistor has been carefully engineered with non-magnetic materials to eliminate the effects of these stray magnetic fields on circuit performance, thereby resulting in simplified shielding requirements and improved sound quality in audio applications. Providing signal conditioning without distortion from magnetic fields.

CONSTRUCTION



FEATURES

- Non-magnetic
- Moisture resistant
- High purity alumina substrate
- Non-standard values available
- Will pass + 85 °C, 85 % relative humidity and 10 % rated power
- 100 % visual inspected per MIL-PRF-55342
- Very low noise and voltage coefficient (< 30 dB)
- Non-inductive
- Laser-trimmed tolerances to ± 0.1 %
- Wraparound resistance less than 10 m Ω
- Halogen-free according to IEC 61249-2-21 definition
- Compiant to RoHS directive 2002/95/EC

TYPICAL PERFORMANCE

	ABSOLUTE
TCR	25
TOL.	0.1

STANDARD ELECTRICAL SPECIFICATIONS				
TEST	SPECIFICATIONS	CONDITIONS		
Material	Tantalum nitride	-		
Resistance Range	10 Ω to 3 MΩ	-		
TCR: Absolute	± 25 ppm/°C to ± 100 ppm/°C	- 55 °C to + 125 °C		
Tolerance: Absolute	± 0.1 % to ± 1.0 %	+ 25 °C		
Stability: Absolute	$\Delta R \pm 0.03 \%$	-		
Stability: Ratio	-	-		
Voltage Coefficient	0.1 ppm/V	-		
Working Voltage	75 V to 200 V	-		
Operating Temperature Range	- 55 °C to + 125 °C	-		
Storage Temperature Range	- 55 °C to + 150 °C	-		
Noise	< - 30 dB	-		
Shelf Life Stability: Absolute	-	-		

COMPONENT RATINGS				
CASE SIZE (1)	POWER RATING (mW)	WORKING VOLTAGE (V)	RESISTANCE RANGE (Ω)	
0402	50	75	20 to 35K	
0502	100	75	20 to 65K	
0505	150	75	20 to 130K	
0603	150	75	10 to 100K	
0805	200	100	10 to 301K	
0705	200	100	10 to 301K	
1005	250	100	10 to 301K	
1010	500	150	50 to 600K	
1206	400	200	10 to 1M	
1505	400	150	10 to 1M	
2208	750	150	10 to 1.75M	
2010	800	200	10 to 2M	
2512	1000	200	10 to 3M	

Note

^{(1) 0705} and 0805 are the same (only use 0805 when ordering)

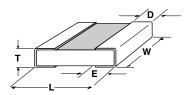
^{*} Pb containing terminations are not RoHS compliant, exemptions may apply



Precision Thin Film Non-Magnetic Resistor, Surface Mount Chip, ± 25 ppm/°C, Tolerances to 0.1 %

Vishay Thin Film

DIMENSIONS in inches



CASE SIZE	L	W	Т	D	E
0402	0.042 ± 0.008	0.022 ± 0.005	0.012 to 0.033	0.010 ± 0.005	0.010 ± 0.005
0502	0.055 ± 0.006	0.025 ± 0.005	0.012 to 0.033	0.010 ± 0.005	0.015 ± 0.005
0505	0.055 ± 0.006	0.050 ± 0.005	0.012 to 0.033	0.010 ± 0.005	0.015 ± 0.005
0603	0.064 ± 0.006	0.032 ± 0.005	0.020 Max.	0.012 ± 0.005	0.015 ± 0.005
0705, 0805 ⁽¹⁾	0.080 ± 0.006	0.050 ± 0.005	0.015 to 0.033	0.015 ± 0.005	0.015 ± 0.005
1005	0.105 ± 0.007	0.050 ± 0.005	0.015 to 0.033	0.015 ± 0.005	0.015 ± 0.005
1010	0.105 ± 0.007	0.100 ± 0.005	0.015 to 0.033	0.015 ± 0.005	0.015 ± 0.005
1206	0.126 ± 0.008	0.063 ± 0.005	0.015 to 0.033	0.020 + 0.005/- 0.010	0.020 + 0.005/- 0.010
1505	0.155 ± 0.007	0.050 ± 0.005	0.015 to 0.033	0.015 ± 0.005	0.015 ± 0.005
2010	0.209 ± 0.009	0.098 ± 0.005	0.015 to 0.033	0.020 ± 0.005	0.020 ± 0.005
2208	0.230 ± 0.007	0.075 ± 0.005	0.015 to 0.033	0.020 ± 0.005	0.020 ± 0.005
2512	0.259 ± 0.009	0.124 ± 0.005	0.015 to 0.033	0.020 ± 0.005	0.020 ± 0.005

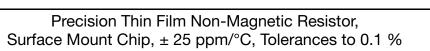
Note

 $^{^{(1)}}$ 0705 and 0805 are the same (only use 0805 when ordering)

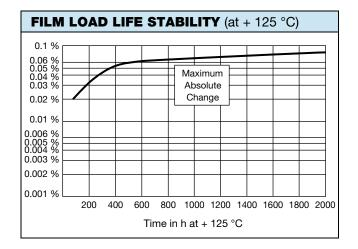
ENVIRONMENTAL TESTS (Vishay Performance vs. MIL-PRF-55342 Requirements)			
ENVIRONMENTAL TEST		LIMITS MIL-PRF-55342 CHARACTERISTIC "H"	TYPICAL VISHAY PERFORMANCE
Resistance Temperature Characteri	stic	± 50 ppm/°C	± 35 ppm/°C
Max. Ambient Temperature at Rated Wattage		+ 70 °C	+ 70 °C
Max. Ambient Temperature at Powe	r Derating	+ 150 °C	+ 150 °C
Thermal Shock	ΔR	± 0.25 %	± 0.040 %
Low Temperature Operation	ΔR	± 0.25 %	± 0.005 %
Short Time Overload	ΔR	± 0.10 %	± 0.010 %
High Temperature Exposure	ΔR	± 0.20 %	± 0.150 %
Resistance to Bonding Exposure	ΔR	± 0.25 %	± 0.005 %
Moisture Resistance	ΔR	± 0.40 %	± 0.029 %
Life + 70 °C at 1000 hours	ΔR	± 0.50 %	± 0.03 %
Insulation Resistance		10 000 Ω minimum	> 100 000 MΩ

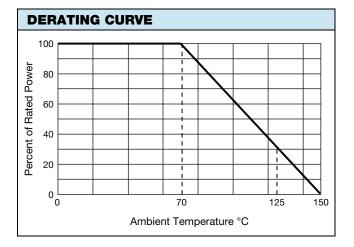
PNM


Vishay Thin Film











Note

(1) Preferred packaging code



Vishay

Disclaimer

All product specifications and data are subject to change without notice.

Vishay Intertechnology, Inc., its affiliates, agents, and employees, and all persons acting on its or their behalf (collectively, "Vishay"), disclaim any and all liability for any errors, inaccuracies or incompleteness contained herein or in any other disclosure relating to any product.

Vishay disclaims any and all liability arising out of the use or application of any product described herein or of any information provided herein to the maximum extent permitted by law. The product specifications do not expand or otherwise modify Vishay's terms and conditions of purchase, including but not limited to the warranty expressed therein, which apply to these products.

No license, express or implied, by estoppel or otherwise, to any intellectual property rights is granted by this document or by any conduct of Vishay.

The products shown herein are not designed for use in medical, life-saving, or life-sustaining applications unless otherwise expressly indicated. Customers using or selling Vishay products not expressly indicated for use in such applications do so entirely at their own risk and agree to fully indemnify Vishay for any damages arising or resulting from such use or sale. Please contact authorized Vishay personnel to obtain written terms and conditions regarding products designed for such applications.

Product names and markings noted herein may be trademarks of their respective owners.

Document Number: 91000 Revision: 18-Jul-08

www.vishay.com