

# **Radiation Hardened 2.5V Reference**

## IS-1009RH, IS-1009EH

The Star\*Power<sup>TM</sup> Radiation Hardened IS-1009RH, IS-1009EH are a 2.5V shunt regulator diode is designed to provide a stable 2.5V reference over a wide current range.

These devices are designed to maintain stability over the full military temperature range and over time. The 0.2% reference tolerance is achieved by on-chip trimming.

An adjustment terminal is provided to allow for the calibration of system errors. The use of this terminal to adjust the reference voltage does not effect the temperature coefficient.

Constructed with the Intersil dielectrically isolated EBHF process, these devices are immune to Single Event Latch-up and have been specifically designed to provide highly reliable performance in harsh radiation environments.

Specifications for Rad Hard QML devices are controlled by the Defense Logistics Agency Land and Maritime (DLA). The SMD numbers listed here must be used when ordering.

Detailed Electrical Specifications for these devices are contained in SMD 5962-00523.

### **Features**

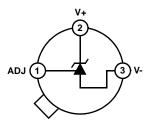
- Electrically screened to SMD # 5962-00523
- QML qualified per MIL-PRF-38535 requirements
- EH version acceptance tested to 50krad(Si) (LDR)
- · Radiation environment
  - High dose rate (50-300rad(Si)/s). . . . . . . . . . 300 krad(Si)
  - Low dose rate (0.01rad(Si)/s) . . . . . . . . . 50krad(Si)
  - Latch-up immune..... dielectrically isolated
- Change in  $V_Z$  vs. current (400 $\mu A$  to 10mA) . . . . . . . . . . 6mV
- Change in  $V_Z$  vs. temperature (-55  $^{\circ}$  C to +125  $^{\circ}$  C). . . . .15mV
- Maximum reverse breakdown current ............ 20mA
- Device is tested with 10µF shunt capacitance connected from V+ to V-, which provides optimum stability
- Interchangeable with 1009 and 136 industry types

# **Applications**

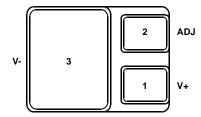
- · Power supply monitoring
- · Reference for 5V systems
- A/D and D/A reference

# **Pin Configurations**

IS2-1009RH, IS2-1009EH (TO-206AB CAN) BOTTOM VIEW



ISYE-1009RH, ISYE-1009EH (SMD.5) BOTTOM VIEW



# IS-1009RH, IS-1009EH

# **Ordering Information**

-55 to +125
-55 to +125
-55 to +125
VYC -55 to +125
.QYC -55 to +125
-55 to +125
O -55 to +125
-55 to +125
-55 to +125
-55 to +125
-55 to +125

#### NOTES:

- $\textbf{1.} \ \ \textbf{These Intersil Pb-free Hermetic packaged products employ 100\% Au plate-e4\ termination finish, which is RoHS compliant and compatible with both}$ SnPb and Pb-free soldering operations.
- 2. Specifications for Rad Hard QML devices are controlled by the Defense Logistics Agency Land and Maritime (DLA). The SMD numbers listed in the "Ordering Information" table on page 2 must be used when ordering.

## IS-1009RH, IS-1009EH

## **Die Characteristics**

#### **DIE DIMENSIONS**

 $1270\mu m \ x \ 1778\mu m \ (50 \ mils \ x \ 70 \ mils)$ Thickness:  $356\mu m \ \pm 25.4\mu m \ (14 \ mils \ \pm 1 \ mil)$ 

#### **INTERFACE MATERIALS**

#### Glassivation

Type: Nitride (Si<sub>3</sub>N<sub>4</sub>)

Nitride Thickness: 4.0kÅ ±1.0kÅ

#### **Top Metallization**

Type: AlSiCu

Thickness: 16.0kÅ ±2kÅ

#### **Substrate**

**EBHF**, Dielectric Isolation

#### Backside Finish

Silicon

#### **ASSEMBLY RELATED INFORMATION**

#### Substrate Potential

Unbiased (DI)

#### **ADDITIONAL INFORMATION**

**Worst Case Current Density** 

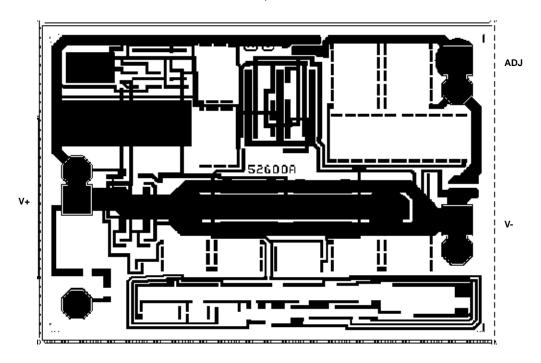
 $<1.0 \times 10^5 \text{ A/cm}^2$ 

**Transistor Count** 

26

# **Metallization Mask Layout**

IS-1009RH, IS-1009EH



For additional products, see  $\underline{\text{www.intersil.com/product tree}}$ 

Intersil products are manufactured, assembled and tested utilizing ISO9000 quality systems as noted in the quality certifications found at <a href="https://www.intersil.com/design/quality">www.intersil.com/design/quality</a>

Intersil products are sold by description only. Intersil Corporation reserves the right to make changes in circuit design, software and/or specifications at any time without notice. Accordingly, the reader is cautioned to verify that data sheets are current before placing orders. Information furnished by Intersil is believed to be accurate and reliable. However, no responsibility is assumed by Intersil or its subsidiaries for its use; nor for any infringements of patents or other rights of third parties which may result from its use. No license is granted by implication or otherwise under any patent or patent rights of Intersil or its subsidiaries.

For information regarding Intersil Corporation and its products, see <a href="https://www.intersil.com">www.intersil.com</a>