SMT Power Inductor

HAL1345 Type

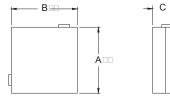
Features

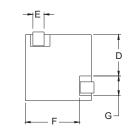
- RoHS compliant.
- Low profile, SMD type.
- High current.
- Mägnetic shielded.
- High energy storage and low DCR.
- Provided with embossed carrier tape packing.
- Ideal for power source circuits, DC-DC converter, DC-AC inverters inductor applications.
- In addition to the standard versions shown here, customized inductors are available to meet your exact requirements.

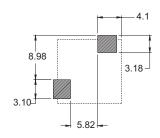


Mechanical Dimension:

RECOMMENDED PAD PATTERNS







UNIT: mm/inch $A = 12.5 \pm 0.4 / 0.492 \pm 0.016$ $B = 12.5 \pm 0.4 / 0.492 \pm 0.016$ C = 4.50 / 0.177 Max. C = 7.75 / 0.305 C = 2.40 / 0.094 REF C = 10.35 / 0.407 C = 3.75 / 0.148

Electrical Characteristics: 25°C, 100KHz, 1V

PART NO.	Lo ¹ (uH)	Li (uH)±20%	DCR $(m\Omega)$ MAX	Isat ² (Adc)	Irms ³ (Adc)
HAL1345-0R5	0.5	0.4	1.80	30	27
HAL1345-0R9	0.9	0.8	2.50	25	22
HAL1345-1R5	1.5	1.2	3.45	18	20
HAL1345-2R2	2.2	1.9	5.20	15	15

- 1. Lo is the initial inductance and the tolerance of inductance is $\pm 20\%$.
- 2. Isat is the DC current which cause the inductance drop approximately 20% of is nominal inductance without current.
- 3. Irms is the DC current which cause the surface temperature of the part increase less than 45°C.
- 4. Operating temperature: -20°C to 105°C (including self-temperature rise).

