

# Cree® XLamp® CXA3050 LED



# **PRODUCT DESCRIPTION**

The XLamp CXA3050 LED array expands Cree's family of high-flux, multi-die integrated arrays, offering high performance easy-to-use platform. With XLamp lighting-class reliability, the CXA3050's uniform emitting surface enables both directional and non-directional lighting applications and luminaire and lamp designs. Available in 2-step and 4-step color consistency, and featuring a 23-mm optical source, the CXA3050 brings new levels of flux and efficacy to this form factor.

#### **FEATURES**

- Available in ANSI white bins as well as 4-step and 2-step EasyWhite® bins at 2700 K, 3000 K, 3500 K, 4000 K and 5000 K CCT
- Available in ANSI white bins as well as 4-step EasyWhite bins at 5700 K and 6500 K CCT
- Available in 70-, 80-, 90- and 93-minimum CRI options
- Forward voltage: 37 V
- 85 °C binning and characterization
- Maximum drive current:
   2500 mA
- 115° viewing angle, uniform chromaticity profile
- Top-side solder connections
- Thermocouple attach point
- NEMA SSL-3 2011 standard flux bins
- RoHS- and REACh-compliant
- UL-recognized component (E349212)



### **TABLE OF CONTENTS**

Characteristics 2
Operating Limits2
Flux Characteristics, EasyWhite
Order Codes and Bins 3
Flux Characteristics, ANSI White
Order Codes and Bins5
Relative Spectral Power Distribution . 7
Electrical Characteristics
Relative Luminous Flux 8
Typical Spatial Distribution 9
Performance Groups - Brightness 9
Performance Groups - Chromaticity.10
Cree EasyWhite Bins Plotted on the
CIE 1931 Color Space12
Cree ANSI White Bins Plotted on
the CIE 1931 Color Space13
Bin and Order Code Formats14
Mechanical Dimensions14
Thermal Design15
Notes16
Packaging17



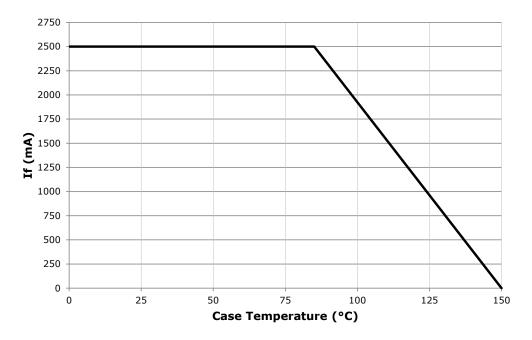
### **CHARACTERISTICS**

Characteristics	Unit	Minimum	Typical	Maximum
Viewing angle (FWHM)	degrees		115	
ESD withstand voltage (HBM per Mil-Std-883D)	V			8000
DC forward current	mA			2500*
Reverse current	mA			0.1
Forward voltage (@ 1400 mA, $T_j = 85$ °C)	V		37	
Forward voltage (@ 1400 mA, $T_j = 25$ °C)	V			42

<sup>\*</sup> Refer to the Operating Limits section.

#### **OPERATING LIMITS**

The maximum current rating of the CXA3050 is dependent on the case temperature (Tc) when the LED has reached thermal equilibrium under steady-state operation. Please refer to the Mechanical Drawings section on page 14 for the location of the Tc measurement point.





# FLUX CHARACTERISTICS, EASYWHITE ORDER CODES AND BINS ( $I_F = 1400 \text{ mA}, T_J = 85 \text{ °C}$ )

The following tables provide order codes for XLamp CXA3050 LEDs. For a complete description of the order code nomenclature, please reference Bin and Order Code Formats (page 14).

сст	CI	RI	Min.	e Order C Luminous 1400 m	s Flux	2-Step Order Code		4-Step Order Code	
Range	Min	Тур	Group	Flux (lm) @ 85°C	Flux (lm) @ 25 °C*	Chromaticity Region		Chromaticity Region	
			X2	5590	6299				CXA3050-0000-000N00X265F
	70	75	X4	6010	6773			65F	CXA3050-0000-000N00X465F
6500 K			Y2	6430	7246				CXA3050-0000-000N00Y265F
6500 K			W4	5225	5888				CXA3050-0000-000N0HW465F
	80		X2	5590	6299			65F	CXA3050-0000-000N0HX265F
			X4	6010	6773				CXA3050-0000-000N0HX465F
			X2	5590	6299				CXA3050-0000-000N00X257F
	70 75	75	X4	6010	6773			57F	CXA3050-0000-000N00X457F
5700 K			Y2	6430	7246				CXA3050-0000-000N00Y257F
3700 K			W4	5225	5888				CXA3050-0000-000N0HW457F
	80		X2	5590	6299			57F	CXA3050-0000-000N0HX257F
			X4	6010	6773				CXA3050-0000-000N0HX457F
			X2	5590	6299		CXA3050-0000-000N00X250H		CXA3050-0000-000N00X250F
	70	75	X4	6010	6773	50H	CXA3050-0000-000N00X450H	50F	CXA3050-0000-000N00X450F
			Y2	6430	7246		CXA3050-0000-000N00Y250H		CXA3050-0000-000N00Y250F
			W4	5225	5888		CXA3050-0000-000N0HW450H		CXA3050-0000-000N0HW450F
5000 K	80		X2	5590	6299	50H	CXA3050-0000-000N0HX250H	50F	CXA3050-0000-000N0HX250F
			X4	6010	6773		CXA3050-0000-000N0HX450H		CXA3050-0000-000N0HX450F
			V4	4545	5122		CXA3050-0000-000N0UV450H		CXA3050-0000-000N0UV450F
	90	95	W2	4860	5477	50H	CXA3050-0000-000N0UW250H	50F	CXA3050-0000-000N0UW250F
			W4	5225	5888		CXA3050-0000-000N0UW450H		CXA3050-0000-000N0UW450F

- Cree maintains a tolerance of ±7% on flux and power measurements, ±0.005 on chromaticity (CCx, CCy) measurements and a tolerance of ±2 on CRI measurements.
- \* Flux values @ 25 °C are calculated and for reference only.



# FLUX CHARACTERISTICS, EASYWHITE ORDER CODES AND BINS ( $I_F = 1400$ mA, $T_J = 85$ °C) - CONTINUED

ССТ	CI	RI	Base Order Codes Min. Luminous Flux @ 1400 mA		2	2-Step Order Code		4-Step Order Code		
Range	Min	Тур	Group	Flux (lm) @ 85 °C	Flux (lm) @ 25 °C*	Chromaticity Region		Chromaticity Region		
			W4	5225	5888		CXA3050-0000-000N00W440H		CXA3050-0000-000N00W440F	
	70	75	X2	5590	6299	40H	CXA3050-0000-000N00X240H	40F	CXA3050-0000-000N00X240F	
			X4	6010	6773		CXA3050-0000-000N00X440H		CXA3050-0000-000N00X440F	
			W2	4860	5477		CXA3050-0000-000N0HW240H		CXA3050-0000-000N0HW240F	
4000 K	80		W4	5225	5888	40H	CXA3050-0000-000N0HW440H	40F	CXA3050-0000-000N0HW440F	
			X2	5590	6299		CXA3050-0000-000N0HX240H		CXA3050-0000-000N0HX240F	
			V2	4230	4767		CXA3050-0000-000N0UV240H		CXA3050-0000-000N0UV240F	
	90	95	V4	4545	5122	40H	CXA3050-0000-000N0UV440H	40F	CXA3050-0000-000N0UV440F	
			W2	4860	5477		CXA3050-0000-000N0UW240H		CXA3050-0000-000N0UW240F	
			W2	4860	5477		CXA3050-0000-000N00W235H	35F	CXA3050-0000-000N00W235F	
	80		W4	5225	5888	35H	CXA3050-0000-000N00W435H		CXA3050-0000-000N00W435F	
3500 K			X2	5590	6299		CXA3050-0000-000N00X235H		CXA3050-0000-000N00X235F	
3300 K			V2	4230	4767		CXA3050-0000-000N0YV235H		CXA3050-0000-000N0YV235F	
	93	95	V4	4545	5122	35H	CXA3050-0000-000N0YV435H	35F	CXA3050-0000-000N0YV435F	
			W2	4860	5477		CXA3050-0000-000N0YW235H		CXA3050-0000-000N0YW235F	
			W2	4860	5477		CXA3050-0000-000N00W230H		CXA3050-0000-000N00W230F	
	80		W4	5225	5888	30H	CXA3050-0000-000N00W430H	30F	CXA3050-0000-000N00W430F	
3000 K			X2	5590	6299		CXA3050-0000-000N00X230H		CXA3050-0000-000N00X230F	
3000 K			U4	3955	4469		CXA3050-0000-000N0YU430H		CXA3050-0000-000N0YU430F	
	93	95	V2	4230	4767	30H	CXA3050-0000-000N0YV230H	30F	CXA3050-0000-000N0YV230F	
			V4	4545	5122		CXA3050-0000-000N0YV430H		CXA3050-0000-000N0YV430F	
			V4	4545	5122		CXA3050-0000-000N00V427H		CXA3050-0000-000N00V427F	
	80		W2	4860	5477	27H	CXA3050-0000-000N00W227H	27F	CXA3050-0000-000N00W227F	
2700 K			W4	5225	5888		CXA3050-0000-000N00W427H		CXA3050-0000-000N00W427F	
2,30 K			U2	3680	4158		CXA3050-0000-000N0YU227H		CXA3050-0000-000N0YU227F	
	93	95	U4	3955	4469	27H	CXA3050-0000-000N0YU427H	27F	CXA3050-0000-000N0YU427F	
			V2	4230	4767		CXA3050-0000-000N0YV227H		CXA3050-0000-000N0YV227F	

- Cree maintains a tolerance of ±7% on flux and power measurements, ±0.005 on chromaticity (CCx, CCy) measurements and a tolerance of ±2 on CRI measurements.
- \* Flux values @ 25 °C are calculated and for reference only.



# FLUX CHARACTERISTICS, ANSI WHITE ORDER CODES AND BINS ( $I_F = 1400 \text{ mA}, T_J = 85 \text{ °C}$ )

The following tables provide order codes for XLamp CXA3050 LEDs. For a complete description of the order code nomenclature, please reference Bin and Order Code Formats (page 14).

сст			Base Order Codes Min Luminous Flux @ 1400 mA		Chromaticity Regions	Order Code	
Range -	Min	Тур	Group	Flux (lm) @ 85 °C	Flux (lm) @ 25 °C*		
			X2	5590	6299		CXA3050-0000-000N00X20E1
	70	75	X4	6010	6773	1A0, 1B0, 1C0, 1D0	CXA3050-0000-000N00X40E1
6500 K			Y2	6430	7246		CXA3050-0000-000N00Y20E1
6500 K			W4	5225	5888		CXA3050-0000-000N0HW40E1
	80		X2	5590	6299	1A0, 1B0, 1C0, 1D0	CXA3050-0000-000N0HX20E1
			X4	6010	6773		CXA3050-0000-000N0HX40E1
			X2	5590	6299		CXA3050-0000-000N00X20E2
	70	75	X4	6010	6773	2A0, 2B0, 2C0, 2D0	CXA3050-0000-000N00X40E2
5700 K			Y2	6430	7246		CXA3050-0000-000N00Y20E2
3700 K			W4	5225	5888		CXA3050-0000-000N0HW40E2
	80	)	X2	5590	6299	2A0, 2B0, 2C0, 2D0	CXA3050-0000-000N0HX20E2
			X4	6010	6773		CXA3050-0000-000N0HX40E2
			X2	5590	6299		CXA3050-0000-000N00X20E3
	70	75	X4	6010	6773	3A0, 3B0, 3C0, 3D0	CXA3050-0000-000N00X40E3
			Y2	6430	7246		CXA3050-0000-000N00Y20E3
			W4	5225	5888		CXA3050-0000-000N0HW40E3
5000 K	80		X2	5590	6299	3A0, 3B0, 3C0, 3D0	CXA3050-0000-000N0HX20E3
			X4	6010	6773		CXA3050-0000-000N0HX40E3
			V4	4545	5122		CXA3050-0000-000N0UV40E3
	90	95	W2	4860	5477	3A0, 3B0, 3C0, 3D0	CXA3050-0000-000N0UW20E3
			W4	5225	5888		CXA3050-0000-000N0UW40E3

- Cree maintains a tolerance of ±7% on flux and power measurements, ±0.005 on chromaticity (CCx, CCy) measurements and a
  tolerance of ±2 on CRI measurements.
- \* Flux values @ 25 °C are calculated and for reference only.



# FLUX CHARACTERISTICS, ANSI WHITE ORDER CODES AND BINS ( $I_F = 1400$ mA, $T_J = 85$ °C) - CONTINUED

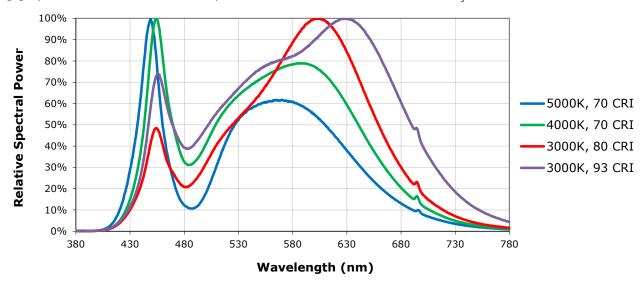
CCT	CCT Range Min Typ		Base Order Codes CRI Min Luminous Flux @ 1400 mA			Chromaticity Regions	Order Code
Kalige			Group	Flux (lm) @ 85 °C	Flux (lm) @ 25 °C*		
			W4	5225	5888		CXA3050-0000-000N00W40E5
	70	75	X2	5590	6299	5A0, 5B0, 5C0, 5D0	CXA3050-0000-000N00X20E5
			X4	6010	6773		CXA3050-0000-000N00X40E5
			W2	4860	5477		CXA3050-0000-000N0HW20E5
4000 K	80		W4	5225	5888	5A0, 5B0, 5C0, 5D0	CXA3050-0000-000N0HW40E5
			X2	5590	6299		CXA3050-0000-000N0HX20E5
			V2	4230	4767		CXA3050-0000-000N0UV20E5
	90	95	V4	4545	5122	5A0, 5B0, 5C0, 5D0	CXA3050-0000-000N0UV40E5
			W2	4860	5477		CXA3050-0000-000N0UW20E5
			W2	4860	5477	6A0, 6B0, 6C0, 6D0	CXA3050-0000-000N00W20E6
	80		W4	5225	5888		CXA3050-0000-000N00W40E6
3500 K			X2	5590	6299		CXA3050-0000-000N00X20E6
3500 K			V2	4230	4767		CXA3050-0000-000N0YV20E6
	93	95	V4	4545	5122	6A0, 6B0, 6C0, 6D0	CXA3050-0000-000N0YV40E6
			W2	4860	5477		CXA3050-0000-000N0YW20E6
			W2	4860	5477		CXA3050-0000-000N00W20E7
	80		W4	5225	5888	7A0, 7B0, 7C0, 7D0	CXA3050-0000-000N00W40E7
3000 K			X2	5590	6299		CXA3050-0000-000N00X20E7
3000 K			U4	3955	4469		CXA3050-0000-000N0YU40E7
	93	95	V2	4230	4767	7A0, 7B0, 7C0, 7D0	CXA3050-0000-000N0YV20E7
			V4	4545	5122		CXA3050-0000-000N0YV40E7
			V4	4545	5122		CXA3050-0000-000N00V40E8
	80		W2	4860	5477	8A0, 8B0, 8C0, 8D0	CXA3050-0000-000N00W20E8
2700 K			W4	5225	5888		CXA3050-0000-000N00W40E8
2700 K			U2	3680	4158		CXA3050-0000-000N0YU20E8
	93	95	U4	3955	4469	8A0, 8B0, 8C0, 8D0	CXA3050-0000-000N0YU40E8
			V2	4230	4767		CXA3050-0000-000N0YV20E8

- Cree maintains a tolerance of ±7% on flux and power measurements, ±0.005 on chromaticity (CCx, CCy) measurements and a tolerance of ±2 on CRI measurements.
- \* Flux values @ 25 °C are calculated and for reference only.



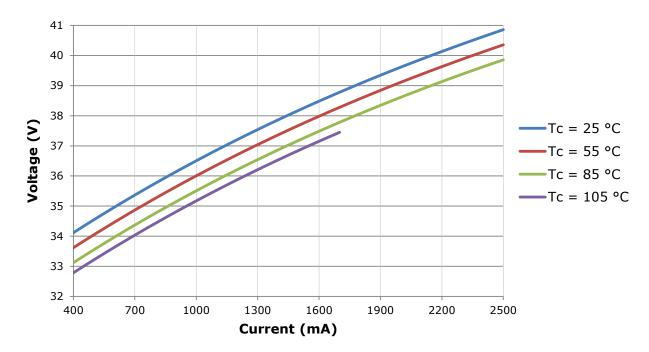
# RELATIVE SPECTRAL POWER DISTRIBUTION ( $I_F = 1400 \text{ mA}, T_1 = 85 \text{ °C}$ )

The following graph is the result of a series of pulsed measurements at 1400 mA and  $T_1 = 85$  °C.



# **ELECTRICAL CHARACTERISTICS**

The following graph is the result of a series of steady-state measurements.



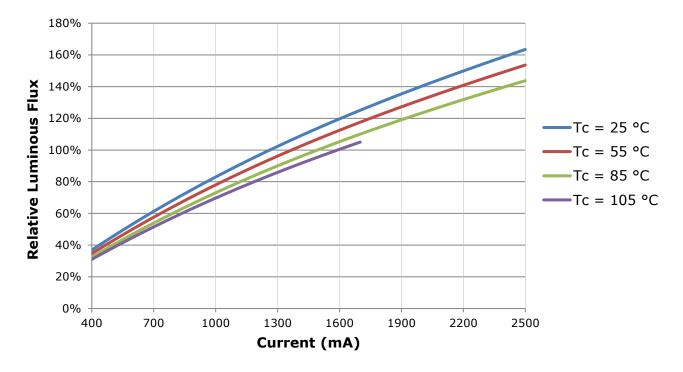


## **RELATIVE LUMINOUS FLUX**

The relative luminous flux values provided below are the ratio of:

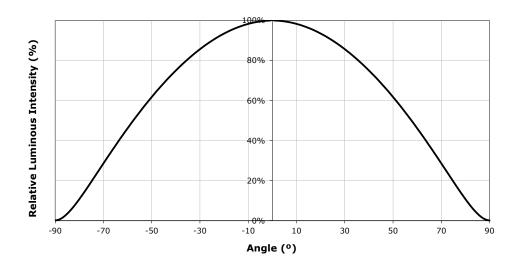
- Measurements of CXA3050 at steady-state operation at the given conditions, divided by
- Flux measured during binning, which is a pulsed measurement at 1400 mA at  $T_1 = 85$  °C.

For example, at steady-state operation of Tc = 85 °C,  $I_F$  = 1900 mA, the relative luminous flux ratio is 120% in the chart below. A CXA3050 LED that measures 6000 lm during binning will deliver 7200 lm (6000 \* 1.2) at steady-state operation of Tc = 85 °C,  $I_F$  = 1900 mA.





# TYPICAL SPATIAL DISTRIBUTION



# PERFORMANCE GROUPS - BRIGHTNESS ( $I_F = 1400 \text{ mA}, T_J = 85 \text{ °C}$ )

XLamp CXA3050 LEDs are tested for luminous flux and placed into one of the following bins.

Group Code	Min. Luminous Flux @ 1400 mA	Max. Luminous Flux @ 1400 mA
U2	3680	3955
U4	3955	4230
V2	4230	4545
V4	4545	4860
W2	4860	5225
W4	5225	5590
X2	5590	6010
X4	6010	6430
Y2	6430	6910



# PERFORMANCE GROUPS - CHROMATICITY (T<sub>1</sub> = 85 °C)

XLamp CXA3050 LEDs are tested for chromaticity and placed into one of the regions defined by the following bounding coordinates.

EasyWhi	te Color Ter	mperatures	– 4-Step
Code	ССТ	х	У
		0.3253	0.3325
65F	6500 K	0.3249	0.3439
03F	0300 K	0.3331	0.3514
		0.3330	0.3393
		0.3097	0.3196
57F	5700 K	0.3079	0.3297
3/1	3700 K	0.3164	0.3382
		0.3176	0.3275
		0.3407	0.3459
50F	5000 K	0.3415	0.3586
301	5000 K	0.3499	0.3654
		0.3484	0.3521
		0.3744	0.3685
40F	4000 K	0.3782	0.3837
401		0.3912	0.3917
		0.3863	0.3758
		0.3981	0.3800
35F	3500 K	0.4040	0.3966
331	3300 K	0.4186	0.4037
		0.4116	0.3865
		0.4242	0.3919
205	3000 K	0.4322	0.4096
30F	3000 K	0.4449	0.4141
		0.4359	0.3960
		0.4475	0.3994
275	2700 K	0.4573	0.4178
27F	2700 K	0.4695	0.4207
		0.4589	0.4021

EasyWhite Color Temperatures – 2-Step							
Code	ССТ	х	у				
		0.3429	0.3507				
50H	5000 K	0.3434	0.3571				
эип	3000 K	0.3475	0.3604				
		0.3469	0.3539				
		0.3784	0.3741				
40H	4000 K	0.3804	0.3818				
40H	4000 K	0.3867	0.3857				
		0.3844	0.3778				
	3500 K	0.4030	0.3857				
35H		0.4061	0.3941				
3311		0.4132	0.3976				
		0.4099	0.3890				
		0.4291	0.3973				
30H	3000 K	0.4333	0.4062				
3011	3000 K	0.4395	0.4084				
		0.4351	0.3994				
		0.4528	0.4046				
27H	2700 K	0.4578	0.4138				
2/Π	2/00 K	0.4638	0.4152				
		0.4586	0.4060				



# PERFORMANCE GROUPS - CHROMATICITY ( $T_{\rm j}$ = 85 °C) - CONTINUED

	ANSI White Bins								
Code	ССТ	Bin Code	x	у					
			0.3048	0.3207					
		1A0	0.3130	0.3290					
		IAU	0.3144	0.3186					
			0.3068	0.3113					
			0.3028	0.3304					
	6500 K	1B0	0.3115	0.3391					
			0.3130	0.3290					
051			0.3048	0.3207					
0E1			0.3115	0.3391					
			0.3205	0.3481					
		100	0.3213	0.3373					
			0.3130	0.3290					
			0.3130	0.3290					
		1D0	0.3213	0.3373					
		100	0.3221	0.3261					
			0.3144	0.3186					

ANSI White Bins											
Code	ССТ	Bin Code	x	У							
			0.3215	0.3350							
		2A0	0.3290	0.3417							
		ZAU	0.3290	0.3300							
			0.3222	0.3243							
			0.3207	0.3462							
	5700 K	2B0	0.3290	0.3538							
			0.3290	0.3417							
0F2		F700 K	F700 K	F700 K	F700 K	F700 K	F700 K	F700 K		0.3215	0.3350
UEZ			0.3290	0.3538							
		2C0	0.3376	0.3616							
		200	0.3371	0.3490							
			0.3290	0.3417							
			0.3290	0.3417							
		2D0	0.3371	0.3490							
		200	0.3366	0.3369							
			0.3290	0.3300							

ANSI White Bins								
Code	ССТ	Bin Code	x	У				
			.3371	.3490				
		3A0	.3451	.3554				
		SAU	.3440	.3427				
			.3366	.3369				
			.3376	.3616				
		3B0	.3463	.3687				
	0E3 5000 K		.3451	.3554				
053			.3371	.3490				
UE3		3C0	.3463	.3687				
			.3551	.3760				
		300	.3533	.3620				
			.3451	.3554				
			.3451	.3554				
		300	.3533	.3620				
		3D0	.3515	.3487				
			.3440	.3427				

ANSI White Bins				
Code	ССТ	Bin Code	x	У
0E5	4000 K	5A0	.3670	.3578
			.3702	.3722
			.3825	.3798
			.3783	.3646
		5B0	.3702	.3722
			.3736	.3874
			.3869	.3958
			.3825	.3798
		5C0	.3825	.3798
			.3869	.3958
			.4006	.4044
			.3950	.3875
		5D0	.3783	.3646
			.3825	.3798
			.3950	.3875
			.3898	.3716

ANSI White Bins				
Code	ССТ	Bin Code	x	у
0E6	3500 K	6A0	.3889	.3690
			.3941	.3848
			.4080	.3916
			.4017	.3751
		6B0	.3941	.3848
			.3996	.4015
			.4146	.4089
			.4080	.3916
		6C0	.4080	.3916
			.4146	.4089
			.4299	.4165
			.4221	.3984
		6D0	.4017	.3751
			.4080	.3916
			.4221	.3984
			.4147	.3814

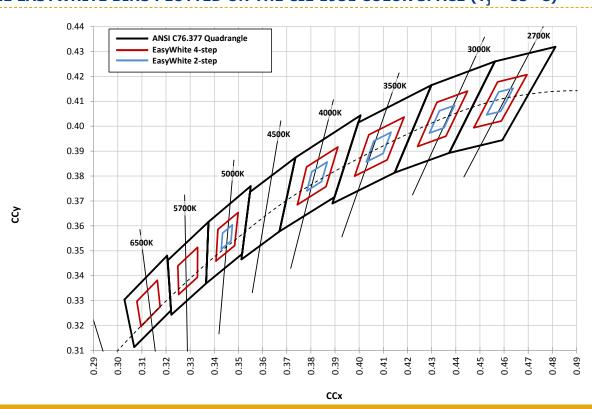


# PERFORMANCE GROUPS - CHROMATICITY ( $T_j = 85$ °C) - CONTINUED

	ANSI White Bins				
Code	ССТ	Bin Code	х	У	
0E7	3000 K	7A0	.4147	.3814	
			.4221	.3984	
			.4342	.4028	
			.4259	.3853	
		7B0	.4221	.3984	
			.4299	.4165	
			.4430	.4212	
			.4342	.4028	
		7C0	.4342	.4028	
			.4430	.4212	
			.4562	.4260	
			.4465	.4071	
		7D0	.4259	.3853	
			.4342	.4028	
			.4465	.4071	
			.4373	.3893	

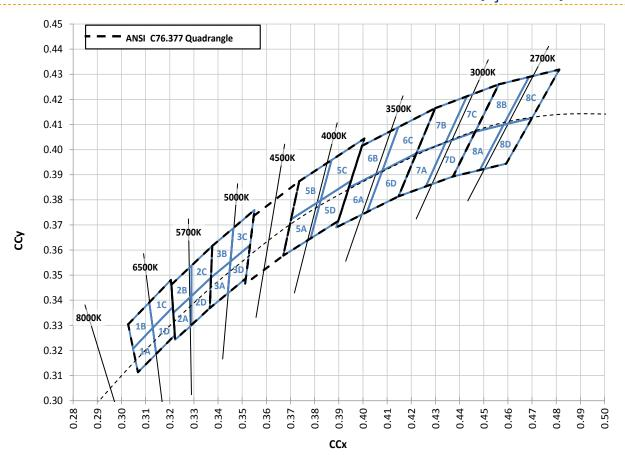
ANSI White Bins				
Code	ССТ	Bin Code	x	У
0E8	2700 K	8A0	.4373	.3893
			.4465	.4071
			.4582	.4099
			.4483	.3919
		8B0	.4465	.4071
			.4562	.4260
			.4687	.4289
			.4582	.4099
		8C0	.4582	.4099
			.4687	.4289
			.4813	.4319
			.4700	.4126
		8D0	.4483	.3919
			.4582	.4099
			.4700	.4126
			.4593	.3944

# CREE EASYWHITE BINS PLOTTED ON THE CIE 1931 COLOR SPACE ( $T_1 = 85$ °C)





# CREE ANSI WHITE BINS PLOTTED ON THE CIE 1931 COLOR SPACE ( $T_1 = 85$ °C)

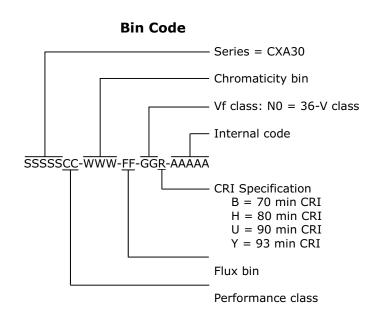




## **BIN AND ORDER CODE FORMATS**

Bin codes and order codes are configured as follows:

# Series = CXA30 Internal code CRI Specification 0 = Standard CRI H = 80 min CRI U = 90 min CRI Y = 93 min CRI Y = 93 min CRI Kit code Vf class: N0 = 36-V class Performance class



# **MECHANICAL DIMENSIONS**

Dimensions are in mm.

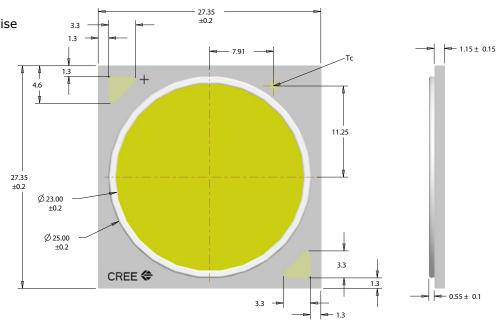
Tolerances unless otherwise

specified:

.x <u>+</u> .10

 $.xx \pm .03$  $.xxx \pm .010$ 

x° <u>+</u> 1°





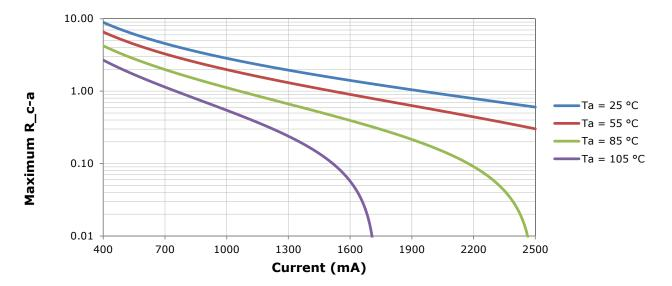
#### THERMAL DESIGN

The CXA family of LED arrays can include over a hundred different LED die inside one package, and thus over a hundred different junction temperatures  $(T_j)$ . Cree has intentionally removed junction-temperature-based operating limits and replaced the commonplace maximum  $T_j$  calculations with maximum ratings based on forward current  $(I_F)$  and case temperature (Tc). No additional calculations are required to ensure the CXA LED is being operated within its designed limits. Please refer to page 2 for the Operating Limit specification.

Cree has measured the temperature at the bottom of the package, commonly referred to as the solder point  $(T_{sp})$ , and found this value to be equivalent to the temperature at the Tc location at the top of the package once the LED has reached thermal equilibrium. There is no need to calculate for  $T_{j}$  inside the package, as the thermal management design process, specifically from  $T_{sp}$  to ambient  $(T_{a})$ , remains identical to any other LED component. For more information on thermal management of Cree XLamp LEDs, please refer to the XLamp Thermal Management application note at www.cree.com/xlamp\_app\_notes/thermal\_management. For CXA soldering recommendations and more information on thermal interface materials (TIM) and connection methods, please refer to the Cree XLamp CXA Family LEDs soldering and handling document at www.cree.com/xlamp\_app\_notes/CXA\_SH.

To keep the CXA3050 LED at or below the maximum rated Tc, the case to ambient temperature thermal resistance ( $R_c$ -a) must be at or below the maximum  $R_c$ -a value shown on the following graph, depending on the operating environment. The y-axis in the graph is a base 10 logarithmic scale.

As the figure at right shows, the  $R_c$ -a value is the sum of the thermal resistance of the TIM ( $R_t$ ) plus the thermal resistance of the heat sink ( $R_t$ ).





#### **NOTES**

# **Lumen Maintenance Projections**

Cree now uses standardized IES LM-80-08 and TM-21-11 methods for collecting long-term data and extrapolating LED lumen maintenance. For information on the specific LM-80 data sets available for this LED, refer to the public LM-80 results document at www.cree.com/xlamp app notes/LM80 results.

Please read the XLamp Long-Term Lumen Maintenance application note at www.cree.com/xlamp\_app\_notes/lumen\_maintenance for more details on Cree's lumen maintenance testing and forecasting. Please read the XLamp Thermal Management application note at www.cree.com/xlamp\_app\_notes/thermal\_management for details on how thermal design, ambient temperature, and drive current affect the LED junction temperature.

# **RoHS Compliance**

The levels of RoHS restricted materials in this product are below the maximum concentration values (also referred to as the threshold limits) permitted for such substances, or are used in an exempted application, in accordance with EU Directive 2011/65/EC (RoHS2), as implemented January 2, 2013. RoHS Declarations for this product can be obtained from your Cree representative or from the Product Documentation sections of www.cree.com.

# **REACh Compliance**

REACh substances of high concern (SVHCs) information is available for this product. Since the European Chemical Agency (ECHA) has published notice of their intent to frequently revise the SVHC listing for the foreseeable future, please contact a Cree representative to insure you get the most up-to-date REACh SVHC Declaration. REACh banned substance information (REACh Article 67) is also available upon request.

# **UL Recognized Component**

Level 4 enclosure consideration. The LED package or a portion thereof has been investigated as a fire and electrical enclosure per ANSI/UL 8750.

#### **Vision Advisory Claim**

Users should be cautioned not to stare at the light of this LED product. The bright light can damage the eye.



#### **PACKAGING**

Cree CXA3050 LEDs are packaged in trays of 20. Five trays are sealed in an anti-static bag and placed inside a carton, for a total of 100 LEDs per carton. Each carton contains 100 LEDs from the same performance bin.

Dimensions are in inches.



 $.x \pm .1$ 

 $.xx \pm .05$ 

