

ROHS HF 485 Series Fuse





Agency A	Approvals
----------	-----------

AGENCY AGENCY FILE NUMBER		AMPERE RANGE	
71 2	E10480	500mA – 3.15A	

Description

The 485 Nano² Fuse Series is a small, fast acting, surface mount ceramic fuse rated at a remarkable 600VDC at its small size and with 100A breaking capacity. It is primarily designed for circuit protection in high energy applications. This product is fully compatible with lead-free solders alloys and higher temperature profiles associated with lead-free assembly.

Features

- Fast Acting / Surface mount high fuse for high voltage (up to 600VDC) applications.
- Fully compatible with lead-free solder alloys and higher temperature profiles associated with lead-free assembly.
- Relatively high breaking capacity at 100A.
- RoHS compliant / Halogen Free
- Rating 0.5 3.15
 Amperes.

Electrical Characteristics for Series

% of Ampere Rating	Opening Time at 25°C		
100%	4 hours, Minimum		
200%	60 Seconds, Maximum		

Applications

- PC server and Telecom systems
- LCD TV inverter boards DC input protection
- Uniterruptible Power Supply (UPS) / 3-Phase Power Supplies
- 380VDC server/ lighting in data center

Electrical Specifications by Item

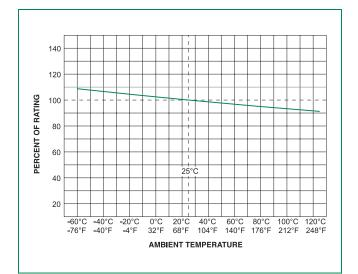
Ampere	A	Max.		Agency Approvals		
Rating (A)	Code		Interrupting Rating	Nominal Cold Resistance (Ohms)	Nominal Melting I ² t (A ² Sec.)	7/2
0.5	.500	600	100A @ 250V AC 100A @ 600V DC	0.807	0.0354	Р
1	1	600		0.264	0.3044	X
1.5	1.5	600		0.123	0.3917	X
2	2	600		0.0744	0.8962	X
2.5	2.5	600		0.0583	1.4921	X
3.15	3.15	600		0.0395	3.304	X

Notes

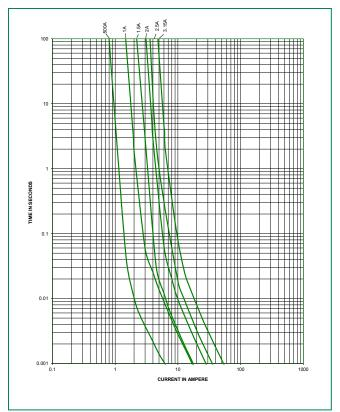
- 1. Cold resistance measured at less than 10% of rated current at 23°C
- 2. Agency Approval Table Key. X=Approved or Certified, P=Pending and Blank=Not Approved.
- 3. I²t values stated for 8 msec opening time



Temperature Rerating Curve

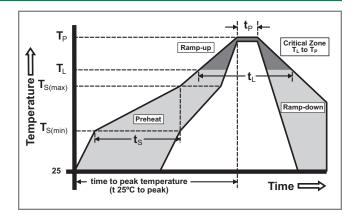


Average Time Current Curves



Soldering Parameters - Reflow Soldering

Reflow Condition		Pb – free Assembly	
	-Temperature Min (T _{s(min)})	150°C	
Pre Heat	-Temperature Max (T _{s(max)})	200°C	
	-Time (Min to Max) (t _s)	60 – 120 seconds	
Average Ramp-up Rate (Liquidus Temp (T_L) to peak)		5°C/second max.	
T _{S(max)} to T _L - Ramp-up Rate		5°C/second max.	
Reflow	-Temperature (T _L) (Liquidus)	217°C	
nellow	-Temperature (t _L)	60 - 90 seconds	
PeakTemperature (T _p) 250 ^{+0/-5} °C		250 ^{+0/-5} °C	
Time within 5°C of actual peak Temperature (t _p)		20 - 40 seconds	
Ramp-down Rate		5°C/second max.	
Time 25°C to peakTemperature (T _P)		8 minutes max.	
Do not exceed		260°C	



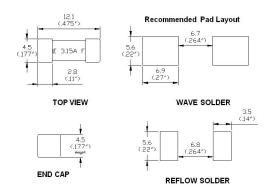


Product Characteristics

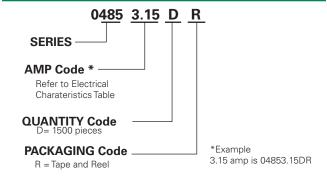
Materials Body: Ceramic Cap: Silver Plated Brass		
Product Marking	Body: Brand Logo, Current Rating	
Operating Temperature	-55°C to 125°C with proper derating	
Mositure Sensitivity Level	Level 1 J-STD-020C	
Solderability	MIL -STD-202, Method 208	
Insulation Resistance (after Opening)	MIL -STD-202, Method 302, Test Condition A (10,000 ohms, Minimum)	

Thermal Shock	MIL -STD-202, Method 107, Test Condition B, 5 cycles, -65°C to 125°C, 15 minutes @ each extreme	
Mechanical Shock	MIL -STD-202, Method 213, Test Condition I: Deenergized. 100G's peak amplitude, sawtooth wave 6ms duration, 3 cycles XYZ+xyz=18 shocks	
Vibration	MIL -STD-202, Method 201:0.03" amplitude,10-55Hz in 1 min. 2hrs. each XYZ=6hrs	
Moisture Resistance	MIL -STD-202, Method 106, 10 cycles	
Salt Spray	MIL - STD-202, Method 101, Test Condition B (48hrs)	
Resistance to Soldering Heat	MIL - STD-202, Method 210, Test Condition B (10 sec at 260°C)	

Dimensions



Part Numbering System



Packaging

Packaging Option Packaging Specification		Quantity	Quantity & Option Code
24mm Tape and Reel	EIA-RS 481 - 1, IEC 286, Part 3	1500	DR

Mouser Electronics

Authorized Distributor

Click to View Pricing, Inventory, Delivery & Lifecycle Information:

Littelfuse:

0485.500DR 0485001.DR 048501.5DR 0485002.DR 048502.5DR 04853.15DR