
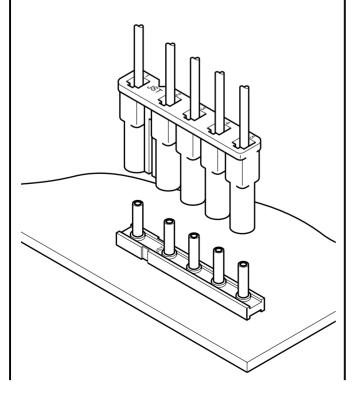


LV CONNECTOR

Disconnectable Crimp style connectors for 2.36 diameter pins



This connector can be connected to headers having 2.36mm diameter pins. Since the pitch between circuits is large, 8.0mm, this connector is ideally suited for the power supply circuits of TVs, stereo systems and VCRs.



Features -

• Three-point contact

The mating section of the contact has a triangular configuration so that the terminal grips the round mating pin at three points. Furthermore, this contact keeps its high force after mating and unmating many times, thus assuring high reliability.

• Anti-misinsertion construction

The pitch between positions 1 and 2 of the housings and the headers having three or more circuits is 10.0mm, while the pitch of the other circuits is 8.0mm. This provides polarization which in turn prevents mismating the connector.

• Flux entry prevention

The solder side of the header pins are closed so as to completely prevent flux or solder from entering. The tight press-fit of the pin into the header insulator also prevents flux from coming up the pin.

Specifications -

 Current rating: SVF-01T-2.36N: 5A AC, DC (AWG #20) SVF-01T-2.36LN: 7A AC, DC (AWG #18)

Voltage rating: 250V AC, DC
Temperature range: -25°C to +85°C

(including temperature rise in applying

electrical current)
• Contact resistance: Initial value/10m Ω max.

After environmental testing/20m Ω max.

• Insulation resistance: 1,000M Ω min. • Withstanding voltage: 1,500V AC/minute

 Applicable wire: SVF-01T-2.36N: AWG #24 to #20 SVF-01T-2.36LN: AWG #24 to #18

• Applicable PC board thickness: 1.6mm

* RoHS compliant products are published.

* Refer to "General Instruction and Notice when using Terminals and Connectors" at the end of this catalog.

* Contact JST for details.

Standards

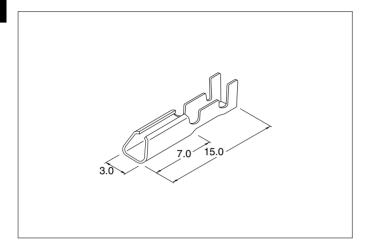
Recognized E60389

Certified LR20812

△ R75121

LV CONNECTOR

Contact -



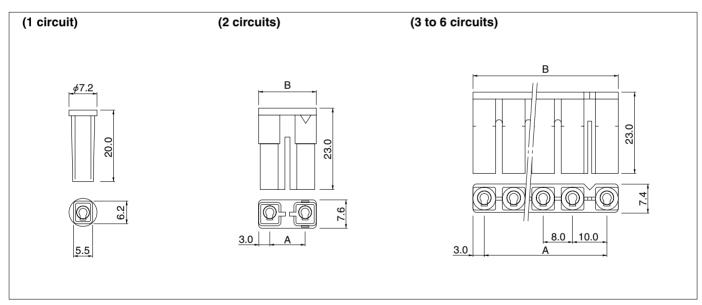
Model No.	mm²	AWG #	Insulation O.D. (mm)	Q'ty / reel
SVF-01T-2.36N	0.2 to 0.5	24 to 20	1.4 to 2.7	15,000
SVF-01T-2.36LN	0.2 to 0.83	24 to 18	1.4 to 2.9	5,000

Material and Finish

Phosphor bronze, tin-plated (reflow treatment)

RoHS compliance

Housing



Cir- cuits	Mode	Dimensions (mm)		Q'ty /	
	Noryl	PBT	Α	В	bag
1	S1P-LV	S1P-LV-P	_	_	1,000
2	2P-LV	2P-LV-P	10.0	16.0	1,000
3	3P-LV	3P-LV-P	18.0	24.0	500
4	4P-LV	4P-LV-P	26.0	32.0	500
5	5P-LV	5P-LV-P	34.0	40.0	500
6	6P-LV	6P-LV-P	42.0	48.0	500

Material

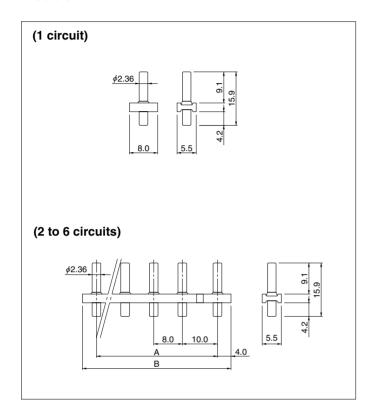
S1P-LV, ()P-LV: Modified PPE, UL94V-1, gray S1P-LV-P, ()P-LV-P: PBT, UL94V-0, black

RoHS compliance

Precautions

When using the housing made of Modified PPE, it has poor chemical resistance against oils and organic solvents. Do not allow the housing to come into contact with oil. Do not clean any printed circuit board while the housing is attached.

Header -



Applicable	Cir-	Model No.	Dimensions (mm)		Finish	Q'ty /
contact	cuits	woder No.	Α	В	1 1111311	box
SVF-01T-2.36N	1	B1P-LV-TA	_	_	Nickel-undercoated, tin/copper alloy-plated	1,000
		B1P-LV-TN			Copper-undercoated, nickel-plated	
	2	B2P-LV-TA	10.0	18.0	Nickel-undercoated, tin/copper alloy-plated	500
		B2P-LV-TN			Copper-undercoated, nickel-plated	
	3	B3P-LV-TN	18.0	26.0		500
	4	B4P-LV-TN	26.0	34.0	Copper-undercoated,	250
	5	B5P-LV-TN	34.0	42.0	nickel-plated	200
	6	B6P-LV-TN	42.0	50.0		
SVF-01T-2.36LN	1	B1P-LV-TA	_	_		1,000
	2	B2P-LV-TA	10.0	18.0		500
	3	B3P-LV-TA	18.0	26.0	Nickel-undercoated,	
	4	B4P-LV-TA	26.0	34.0	tin/copper alloy-plated	250
	5	B5P-LV-TA	34.0	42.0		200
	6	B6P-LV-TA	42.0	50.0		

Material

Pin: Brass Wafer: Glass filled PA 66, UL94V-0, natural (ivory)

RoHS compliance TA type products display (LF) on a label.

<For reference> As the color identification,

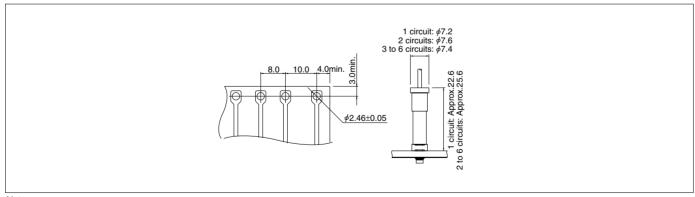
the following alphabet shall be put in the underlined part. For availability, delivery and minimum order quantity, contact JST.

B2P-LV-TA-oo

(blank)...natural (ivory)

BK...black

PC board layout (viewed from soldering side) and Assembly layout -



- 1. Tolerances are non-cumulative: ±0.05mm for all centers.
- 2. Hole dimensions differ according to the kind of PC board and piercing method. The dimensions above should serve as a guideline. Contact JST for details.

Crimping machine, Applicator-

Contact	Crimping machine	Crimp applicator	Dies	Crimp applicator with dies
SVF-01T-2.36N	AP-K2N	MK-L	MK/SVF-01-236N	APLMK SVF01-236N
	AF-NZIN	_	=	_

Contact	Crimping machine	Crimp applicator	Dies	Crimp applicator with dies
SVF-01T-2.36LN	AP-K2N	MKS-L	MK/SVF-01-236LN	APLMK SVF01-236LN
	AF-NZIN	_	_	_