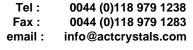


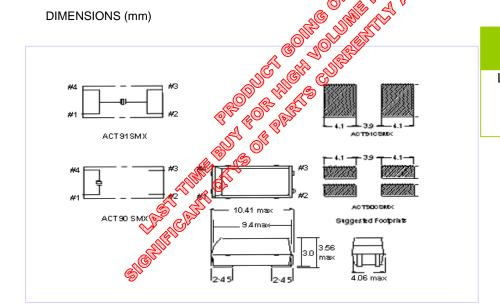
ACT90 & 91CSMX

The ACT90 & 91are miniature surface mount Watch Crystal whose low power consumption makes them ideal for portable applications. Their size makes them suitable for high density circuit boards or applications where space is limited and the tape and reel packaging means that they are ideal for automatic placement machines. The heart of the device is a heat resistant cylinder type crystal which gives them high stability characteristics sufficient to allow reflow soldering.





Parameter	Symbol	Specification	Condition
Nominal Frequency	fo	32.768KHz	
Frequency Tolerance @25°C	Df/fo	±20ppm, ±50ppm & 100±ppm	Please specify
Frequency v Temp Characteristics	Df/fo	See drawing	-10 ~ +60°C
Turnover Temperature	Tm	25°C ±5°C	
Freq. Temp. coefficient	b	(-3.5± 0.8) x 10 ⁻⁸ /°C ²	
Temp Operating Range	Torp	-40 ~ +85°C	
Temp Storage Range	Tstg	-55 ~ +125°C	
Q' Value	Q	40 x 10 ³ min	.4 6
Equivalent Series Resistance	ESR	50KΩ @ 25°C	CS -
Shunt Capacitance	Со	1.0pF Typical	
Load Capacitance	CL	6 ~ 12.5pF	Please specify
Motional Capacitance	C1	2.1fF Typical	
Capacitance Ratio	g	450 Typical	
Drive Level	DL	1μ W max - 0.1μW recommended	
Insulation Resistance	IR	500MΩ min	@ 100V DC
Aging (first year)	Fa	±5ppm max	@ 25°C ±3°C
Shock Resistance		±5ppm max (Propped 3 times from 75cm onto	
Reflow Soldering Condition	Tsol	230°C reax, 20 Sect Max x 2 times	



Lead Free-RoHS Comp.

Lead frame material: Ni/Fe Pad surface finish: Sn/Bi

In line with our ongoing policy of product evolvement and improvement, the above specification may be subject to change without notice

ISO9001:2000 Registered - Registration number 6830/2

For quotations or further information please contact us at:

3 The Business Centre, Molly Millars Lane, Wokingham, Berkshire, RG41 2EY, UK

http://www.actcrystals.com

Date: 16/06/05

Issue: 7 I3

Tel: 0044 (0)118 979 1238





Fax: 0044 (0)118 979 1283 email: info@actcrystals.com

ACT90 & 91CSMX

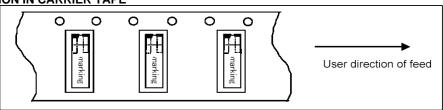
3.000 PIECE REELS

MATERIAL

Tape Reel

A PET Cardboard

ORIENTATION IN CARRIER TAPE

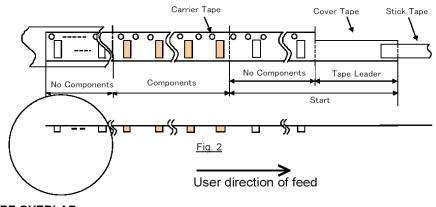


LAYOUT OF TAPE

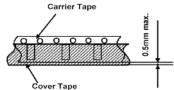
No Components

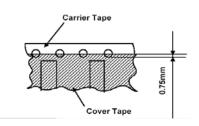
10

Cover Tape Leader 150mm Minimum Start of carrier tape bent vertically and hooked into reel slot.



COVER TAPE OVERLAP





In line with our ongoing policy of product evolvement and improvement, the above specification may be subject to change without notice

ISO9001:2000 Registered - Registration number 6830/2

For quotations or further information please contact us at: 3 The Business Centre, Molly Millars Lane, Wokingham, Berkshire, RG41 2EY, UK

http://www.actcrystals.com Issue: 7 I3 Date: 16/06/05

> Tel: 0044 (0)118 979 1238 0044 (0)118 979 1283 Fax: email: info@actcrystals.com

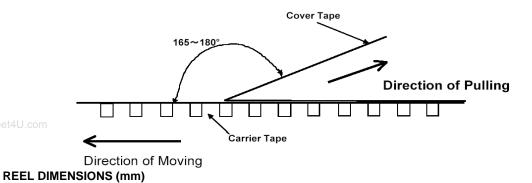




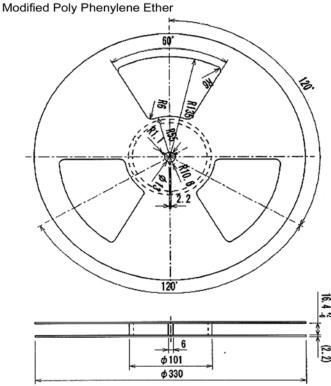
ACT90/91C TAPE & REELING SPECIFICATION cont'd

PEEL STRENGTH

Using method below the force to start the tape peeling with a pull speed of 300±10 mm/min shall be 0.1~1.3N.



Conforms to IEC 60286-3



In line with our ongoing policy of product evolvement and improvement, the above specification may be subject to change without notice

ISO9001:2000 Registered - Registration number 6830/2 Issue: 7 I3
Date: 16/0605

For quotations or further information please contact us at:

3 The Business Centre, Molly Millars Lane, Wokingham, Berkshire, RG41 2EY, UK

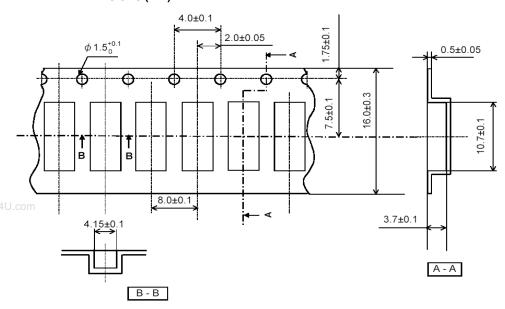
http://www.actcrystals.com



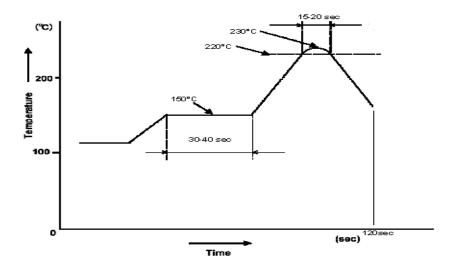
Tel: 0044 (0)118 979 1238 Fax: 0044 (0)118 979 1283 email: info@actcrystals.com

ACT90/91C TAPE & REELING SPECIFICATION cont'd

CARRIER TAPE DIMENSIONS (mm)



ACT90/91 REFLOW SOLDERING PROFILE



Temperatures are PCB temperatures.

In line with our ongoing policy of product evolvement and improvement, the above specification may be subject to change without notice

ISO9001:2000 Registered - Registration number 6830/2

Issue: 7/I3 Date16/06/05

For quotations or further information please contact us at:

3 The Business Centre, Molly Millars Lane, Wokingham, Berkshire, RG41 2EY, UK

http://www.actcrystals.com