INTRODUCTION


Molex's new Multi Terminal Connector (MTC) series provides some innovative new features to standard terminal block connections. As opposed to traditional screw-termination methods, the MTC series enables wires to be attached via crimp housings or a unique spring-clamp receptacle. These two-piece system methods provide secure contact retention and protection against wires getting accidently pulled out.

The MTC system includes headers and receptacles in 5.00mm (.197") and 7.50mm (.295") pitch versions for design flexibility. Three different color options are also provided as visual polarization guides.

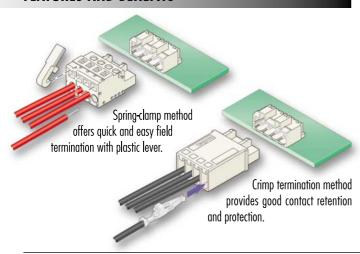
Specifications:

- Circuit Size: 3-6/3-12 (5.00/7.50mm pitch)
- Voltage: 250V/400V (5.00/7.50mm pitch)
- Current: 3A-16A
- AWG:14-26
- Housing/Header Colors: Ivory, Black, Gray
- \blacksquare Contact Resistance: $3m\Omega$ max.
- Insulation Resistance: $1000 \text{ M}\Omega$ min.
- Operating Temperature: -30 to +85°C
- Approvals: TUV/UL/CSA/DIN VDE

MTC (Multi Terminal Connector) Wire-to-Board Terminal Block System



FEATURES AND BENEFITS



APPLICATIONS

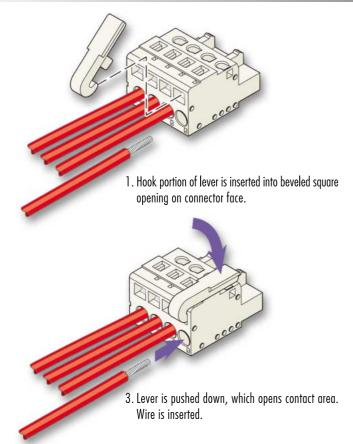
molex

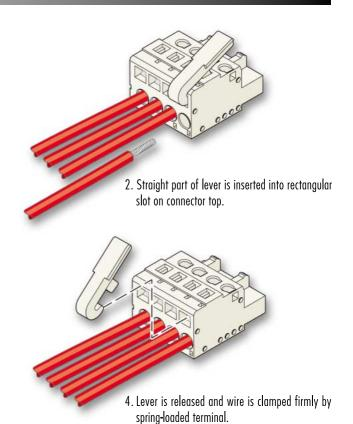
- Servo Drivers
- Servo Amplifiers
- Automation Controllers
- PLC
- FA Computers
- FA Terminals
- FA Monitors
- Invertors
- Chip Mounters
- Molding Machines
- EDM Machines



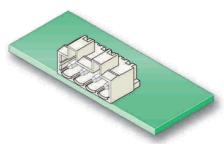
[Servo Pack: Courtesy of Yaskawa Electric]

HOW THE SPRING-CLAMP TERMINATION METHOD WORKS











Order Number	Circuit Size	Packaging
55757-XX1*	03 to 06	Tray

XX = Circuit Size: 03 to 06 * = Color: 0 = Ivory; 1 = Black; 5 = Gray






Order Number	Packaging
56125-0018	Reel
56125-0118	Loose

Note: For 51240 housing, use AWG #16-18 and Ø 3.4 max. insulation diameter For 51241 housing, use AWG #14-18 and Ø 3.8 max. insulation diameter

Crimp Housing

Order Number	Pitch Size	Circuit Size	Packaging
51240-XX0*	5.00mm (.197")	03 to 06	Tray
51241-XX0*	7.50mm (.295")	03 to 12	Tray

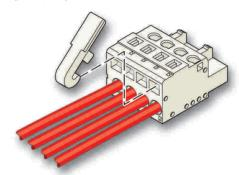
 $XX\!=\!Circuit$ Size: 03 to 06 for 51240; 03 to 12 for 51241



7.50mm (.295") Pitch Right Angle Header

Order Number	Circuit Size	Packaging
55759-XX1*	03 to 12	Tray

XX = Circuit Size: 03 to 12*= Color: 0 = Ivory; 1 = Black; 5 = Gray



Spring Type Receptacle

Order Number	Pitch Size	Circuit Size	Packaging
54927-XX1*	5.00mm (.197")	03 to 06	Tray
54928-XX1*	7.50mm (.295")	03 to 12	Tray

XX=Circuit Size: 03 to 06 for 54927; 03 to 12 for 54928

*=Color: 0=Ivory; 1=Black; 5=Gray

Plastic Lever

Order Number	Packaging	Color
54932-0000	Bag	lvory

See www.molex.com for drawings and details



Bringing People & Technology Together, WorldwideSM

American Headquarters 2222 Wellington Ct, Lisle, Illinois 60532 USA Tel: 1-800-78MOLEX amerinfo@molex.com Far East North Headquarters Yamato, Kanagawa, Japan Tel: 81-462-65-2324 feninfo@molex.com Far East South Headquarters
Jurong, Singapore
Tel: 65-6-268-6868
fesinfo@molex.com

European Headquarters Munich, Germany Tel: 49-89-413092-0 euroinfo@molex.com Corporate Headquarters 2222 Wellington Ct, Lisle, Illinois 60532 USA Tel: 630-969-4550

^{*=}Color: 0 = Ivory; 1 = BIack; 5 = Gray