

Series 700 Elevator Strip-Line Sockets with Bifurcated Contacts

FFATURES:

- For elevated mounting of LCDs and other odd-centered or high pin count components.
- Any height from .360 to 2.000 [9.14 to 50.80].
- •Optional spacer available for mounting on .300 [7.62], .600 [15.24], .900 [22.86], 1.100 [27.94], and 1.300 [33.02] centers. Consult factory for other

SPECIFICATIONS:

- Body is black UL 94-V0 Glass-filled 4/6 Nylon.
- Pin is Grade A Phosphor Bronze per QQ-B-750.
- Optional spacer is FR-406, .032 [.81] thick.
- · Pin plating is

11 = 10μ [.25 μ m] min. Gold per MIL-G-45204 over 50μ [1.27 μ m] min. Nickel per SAE-AMS-QQ-N-290.

10 = 200μ" min. Matte Tin per ASTM B545-97 over 50μ" min Nickel per SAE-AMS-QQ-N-290.

 $10TL = 200\mu$ " min. 90/10 Tin/Lead per MIL-T-10727 Type 1 over 50μ " min Nickel per SAE-AMS-QQ-N-290.

- Current rating=1.5 Amp.
- Operating temperature= -67°F to 221°F [-55°C to 105°C] Tin &

Tin/Lead plating,

= -67°F to 257°F [-55°C to 125°C] Gold.


- Insertion Force=110 grams/pin average; Withdrawal Force=75 grams/pin average.
- Accepts flat leads up to .014 x .020 wide [.36-.51], round leads up to .020 [.51] in diameter.
- · Socket accepts lead lengths from seating plane .080-.160 [2.03-4.06].

MOUNTING CONSIDERATIONS:

• Suggested PCB hole size=.045 ± .002 [.1.14 ± .05] dia.

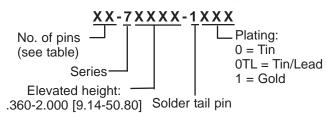
ELECTRONICS, INC.

http://www.arieselec.com • info@arieselec.com



Note: Aries specializes in custom design and production. In addition to the standard products shown on this page, special materials, platings, sizes, and configurations can be furnished, depending on quantities. Aries reserves the right to change product specifications without notice.

ORDERING INFORMATION

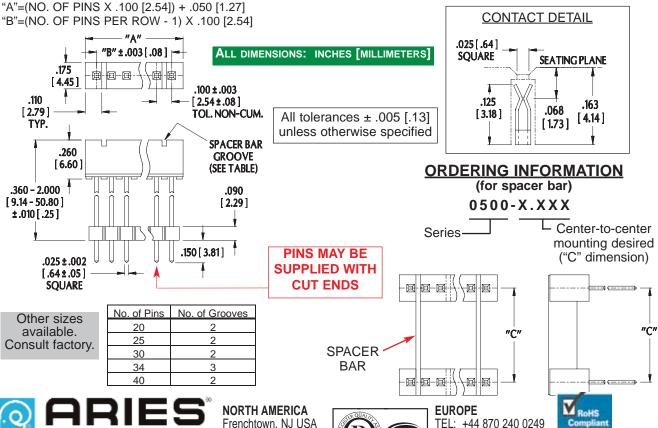


FAX: +44 871 919 6033

europe@arieselec.com

12010

REV.E



TEL: (908) 996-6841

FAX: (908) 996-3891