

## CBL-1M-SMNM+

### $50\Omega$ 1M DC to 18 GHz

#### Maximum Ratings

Operating Temperature	-55°C to 105°C
Storage Temperature	-55°C to 105°C
Permanent damage may eccur if any	of those limits are evenedos

Shielding Effectiveness	>100 dB
	891W Max. at 0.4 GHz
	539W Max. at 1 GHz
Power Handling at 25°C	363W Max. at 2 GHz
	180W Max. at 6 GHz
	117W Max. at 12 GHz
	88W Max. at 18 GHz
Jacket	Clear FEP

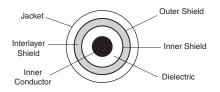
# Outline Drawing CONN 2 FLEX CABLE C ACROSSILATS AET E ACROSSILATS

\*OVERALL CONNECTOR OR CABLE & BOOT DIMENSION (CONNECTOR SHAPE MAY VARY)

#### Outline Dimensions ( inch mm)

A	В	С	D	E	Т	wt
Meters 1.00						

#### Cable Cross Section



Cable Construction	
Inner Conductor	Solid Silver Plated Copper Clad Steel
Dielectric	Solid PTFE
Shield	Silver-Plated Copper Flat Ribbon Braid Aluminum-Polymide Tape Interlayer 36 GA Silver-Plated Copper Braid (90%k)
Jacket	Clear FEP
Connectors	

#### Product Guarantee\*

Mini-Circuits\* will repair or replace your test cable at its option if the connector attachment fails within <u>six</u> months of shipment. This guarantee excludes cable or connector interface damage from misuse or abuse.

#### Features

- · RoHS compliant
- wideband coverage, DC to 18 GHz
- extra rugged construction with strain relief for longer life
- · stainless steel connectors for long mating-cycle life
- useful over temperature range, -55°C to 105°C
- · triple shield cable for excellent shielding effectiveness
- flexible for easy connection & bend radius
- superior stability of insertion loss, VSWR & phase vs. flexing
- 6 month guarantee\*

#### Applications

- high volume production test stations
- research & development labs
- environmental & temperature test chambers
- replacement for OEM test port cables
- · field RF testing
- · cellular infrastructure site testing

# CASE STYLE: GM1105-3.28

Connectors		Model	Price Q	ty.
Conn1	Conn2			
SMA-MALE	N-MALE	CBL-1M-SMNM+	\$105.95 ea. (1	-9)

+ RoHS compliant in accordance with EU Directive (2002/95/EC)

The +Suffix has been added in order to identify RoHS Compliance. See our web site for RoHS Compliance methodologies and qualifications.

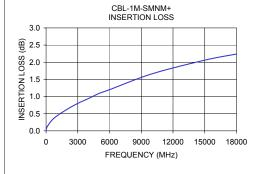
#### Electrical Specifications at 25°C

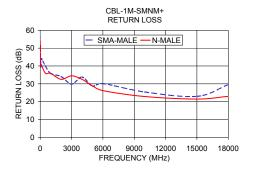
FREQ. (GHz)	LENGTH (M)	INSERTION LOSS (dB)					N LOSS B)		
		DC-2.5 GHz	2.5-6 GHz	6-12 GHz	12-18 GHz	DC-2.5 GHz	2.5-6 GHz	6-12 GHz	12-18 GHz
$f_L$ - $f_U$		Тур. Мах.	Тур. Мах.	Typ. Max.	Тур. Мах.	Typ. Min.	Typ. Min.	Typ. Min.	Typ. Min.
DC-18	1	0.6 0.8	1.0 1.4	1.9 2.1	2.2 2.7	30 23	30 20	27 17	27 17

Custom sizes available, consult factory.

#### Typical Performance Data

Frequency (MHz)	Insertion Loss (dB)	Return Loss (dB)	
		SMA-MALE	N-MALE
0.30	0.01	59.20	54.25
5.00	0.03	49.22	48.44
10.00	0.04	46.25	44.99
50.00	0.08	39.59	40.58
100.00	0.12	44.19	40.81
500.00	0.29	39.88	35.96
1000.00	0.43	35.88	35.85
2000.00	0.63	34.08	32.53
3000.00	0.80	29.87	34.48
4000.00	0.94	33.78	32.51
5000.00	1.09	28.73	28.86
6000.00	1.20	30.14	26.19
10000.00	1.66	25.43	22.88
15000.00	2.06	22.97	21.46
18000.00	2.24	29.53	22.97





Mini-Circuits

ISO 9001 ISO 14001 AS 9100 CERTIFIED

For detailed performance specs

P.O. Box 350166, Brooklyn, New York 11235-0003 (718) 934-4500 Fax (718) 332-4661 The Design Engineers Search Engine Provides ACTUAL Data Instantly at minicipality.com