

LCD EMI FILTER/TVS ARRAY



DESCRIPTION

The EM8Q-100 is a QFN-16, 8 line low pass filter array with integrated TVS diodes. The EM8Q-100 is designed to suppress unwanted EMI/RFI signals and provide ESD protection for high-speed data interfaces such as LCD displays and SMART phones.

With a desired cutoff frequency of 150MHz, the EM8Q-100 provides good EMI/RFI attenuation better than 25dB in the 800MHz - 3GHz bandwidth. This blocks RF noises from GSM, DCS or Bluetooth which can affect the baseband chipset and other blocks. Coupled with the integrated TVS diodes, this device is able to meet IEC 61000-4-2 (ESD) and 61000-4-4 (EFT) immunity requirements.

FEATURES

- Compatible with IEC 61000-4-2 (ESD): Air 15kV, Contact 8kV
- Compatible with IEC 61000-4-4 (EFT): 40A 5/50ns
- ESD Protection > 25 kilovolts
- Bidirectional EMI Filtering/TVS Low Pass Filters
- Low Insertion Loss: -3dB Roll-Off @ 150MHz
- Protects up to 8 Data Lines
- RoHS Compliant
- REACH Compliant

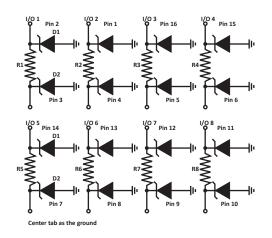
MECHANICAL CHARACTERISTICS

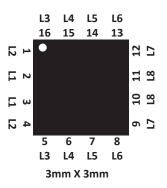
- Molded JEDEC QFN-16 Package
- Approximate Weight: 7 milligrams
- Lead-Free Pure-Tin Plating (Annealed)
- Solder Reflow Temperature:
 - Pure-Tin Sn, 100: 260-270°C
- 12mm Tape and Reel Per EIA Standard 481
- Flammability Rating UL 94V-0

APPLICATIONS

- SMART Phones
- LCD Display Panel
- Portable Electronics
- SMART Cards

CIRCUIT DIAGRAM & PIN CONFIGURATION





TYPICAL DEVICE CHARACTERISTICS

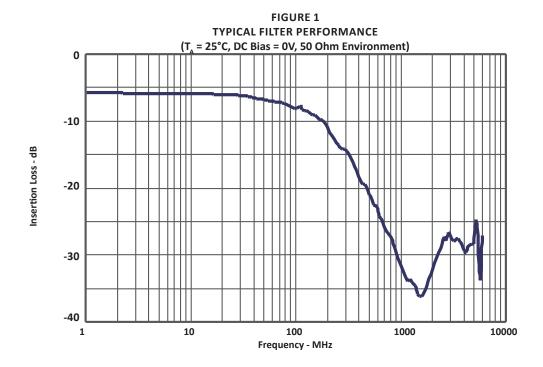
MAXIMUM RATINGS @ 25°C Unless Otherwise Specified									
PARAMETER SYMBOL VALUE UNITS									
Operating Temperature	T _A	-40 to 85	°C						
Storage Temperature	T _{stg}	-55 to 150	°C						
DC Power per Resistor	Р	100	mW						
Typical Resistance @ ±15%	R	100	OHMs						
Soldering Temperature for 10 seconds	T _L	265	°C						

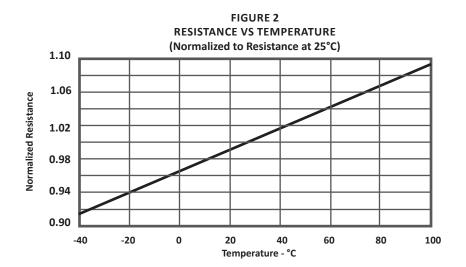
ELECTRICAL CHARACTERISTICS PER LINE @ 25°C Unless Otherwise Specified									
PART NUMBER	RATED STAND-OFF VOLTAGE	AND-OFF BREAKDOWN LEAKAGE FORWARD ATTENUATION FREQUENCY CAPACITANO							
	V _{wm} VOLTS	@ 1mA V _(BR) VOLTS	@ 3V I _D μΑ	@ 10mA V _F VOLTS	@ 800-3000 MHz dB	fC MHz	@2.5V, 1MHz C pF		
EM8Q-100	5.0	6.0	0.1	0.8	25	150	20		

NOTES

^{1. ± 20%} tolerance.

TYPICAL DEVICE CHARACTERISTICS





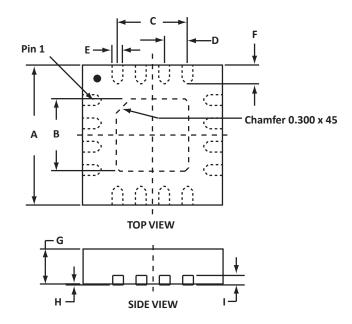


QFN-16 PACKAGE INFORMATION

	OUTLINE DIMENSIONS							
DIM	MILLIN	IETERS	INCHES					
DIIVI	MIN MAX		MIN	MAX				
А	3.00) SQ	0.11	8 SQ				
В	1.65	1.75	0.065	0.069				
С	1.50	BSC	0.059 BSC					
D	0.50	BSC	0.020) BSC				
Е	0.18	0.28	0.007	0.011				
F	0.35 0.45		0.014	0.018				
G	0.71 0.81		0.028	0.032				
Н	0.00	0.05	0.00	0.002				
I	0.18	0.23	0.007	0.009				

NOTES

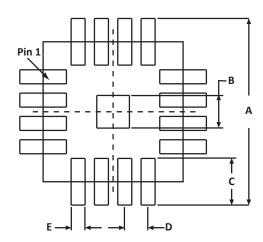
- 1. Controlling dimension: inches.
- 2. Dimensioning and tolerances per ANSI Y14.M, 1985.
- 3. Decimal tolerances for mounting pad and outline .xxx \pm 0.05mm (± 0.002").
- 4. Package length, width and height does not include protrusions, lead and gate burrs.



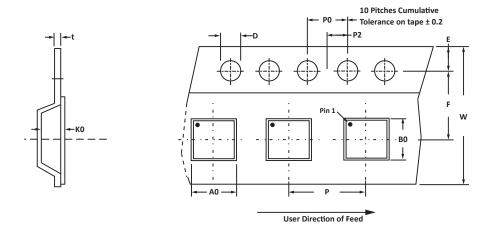
PAD LAYOUT DIMENSIONS							
DIM	MILLIMETERS	INCHES					
	NOMINAL	NOMINAL					
А	4.00	0.16					
В	0.70	0.028					
С	1.00	0.040					
D	0.50	0.020					
Е	0.30	0.012					

NOTES

1. Controlling dimension: millimeters.



TAPE AND REEL



	SPECIFICATIONS											
REEL DIA.	TAPE WIDTH	A0	В0	ко	D	E	F	w	P0	P2	Р	tmax
178mm (7")	12mm	3.30 ± 0.10	3.30 ± 0.10	1.00 ± 0.10	1.50 ± 0.10	1.75 ± 0.10	5.50 ± 0.10	12.00 ± 0.30	4.00 ± 0.10	2.00 ± 0.05	8.00 ± 0.10	0.25

NOTES

- 1. Dimensions are in millimeters.
- 2. Surface mount product is taped and reeled in accordance with EIA-481.
- 3. Suffix T73 = 7" Reel 3,000 pieces per 12mm tape.
- 4. Suffix T13 = 13" Reel 10,000 pieces per 12mm tape.
- 5. Marking on Part logo, part number and pin one defined by dot on package.

Package outline, pad layout and tape specifications per document number 06054.R3 3/11.

ORDERING INFORMATION								
BASE PART NUMBER LEADFREE SUFFIX TAPE SUFFIX QTY/REEL REEL SIZE TUBE QTY								
EM8Q-100	-LF	-T73	3,000	7"	n/a			
EM8Q-100 -LF -T13 10,000 7" n/a								
This device is only available in a Lead-Free configuration.								

05217.R6 9/12 Page 5 <u>www.protekdevices.com</u>



COMPANY INFORMATION

COMPANY PROFILE

In business more than 20 years, ProTek Devices™ is a privately-held company located in Tempe, Arizona, that offers a product line of transient voltage suppressors (TVS); avalanche breakdown diodes; steering diode TVS arrays and other surge suppressor component products. These TVS devices protect electronic systems from the effects of lightning, electrostatic discharge (ESD), nuclear electromagnetic pulses (NEMP), inductive switching and EMI / RFI. ProTek Devices also offers high performance interface and linear products that include analog switches; multiplexers; LED drivers; audio control ICs; RF and related high frequency products. The analog devices work in a host of consumer; industrial; automotive and other applications.

CONTACT US

Corporate Headquarters

2929 South Fair Lane Tempe, Arizona 85282 USA

By Telephone

General: 602-431-8101

Sales: & Marketing: 602-414-5109 Customer Service: 602-414-5114

Product Technical Support: 602-414-5107

By Fax

General: 602-431-2288

By E-mail:

Sales: sales@protekdevices.com

Customer Service: service@protekdevices.com
Technical Support: support@protekdevices.com

ProTek Devices (Asia Pacific) Pte. Ltd.

8 Ubi Road 2, #06-19

Zervex

Singapore - 408538 Tel: +65-67488312 Fax: +65-67488313

Web

www.protekdevices.com

COPYRIGHT © ProTek Devices 2005 - This literature is subject to all applicable copyright laws and is not for resale in any manner.

SPECIFICATIONS: ProTek reserves the right to change the electrical and or mechanical characteristics described herein without notice

DESIGN CHANGES: ProTek reserves the right to discontinue product lines without notice and that the final judgement concerning selection and specifications is the buyer's and that in furnishing engineering and technical assistance. ProTek assumes no responsibility with respect to the selection or specifications of such products. ProTek makes no warranty, representation or guarantee regarding the suitability of its products for any particular purpose, nor does ProTek assume any liability arising out of the application or use of any product or circuit and specifically disclaims any and all liability without limitation special, consequential or incidental damages.

LIFE SUPPORT POLICY: ProTek Devices products are not authorized for use in life support systems without written consent from the factory.