

Features

- Galvanic isolation between primary and secondary circuit
- ◆ Hall effect measuring principle
- ◆ Isolation voltage 3000V
- ◆ Low power consumption
- ◆ Extended measuring range(3*I_{PN})
- Power supply $\pm 15V$

Advantages

- ◆ Low insertion losses
- Easy to mount with automatic handling system
- ◆ Small size and space saving
- Only one design for wide current ratings range
- ◆ High immunity to external interference.

Industrial applications

- ◆ DC motor drives
- ◆ Switched Mode Power Supplies(SMPS)
- ◆ AC variable speed drives
- ◆ Uninterruptible Power Supplies(UPS)
- ◆ Battery supplied applications
- ◆ Power supplies for welding application

TYPES OF PRODUCTS					
Туре	Primary nominal current	Primary current measuring range			
	$\mathbf{r.\ m.\ s\ I_{PN}\ (A)}$	$\mathbf{I}_{\mathbf{P}}\left(\mathbf{A}\right)$			
SIOT1S10V2	10	±30			
SIOT1S15V2	15	±45			
SIOT1S20V2	20	±60			
SIOT1S25V2	25	±75			
SIOT1S30V2	30	±90			

General Description

For the electronic measurement of currents: DC, AC, pulsed, mixed, with a galvanic isolation between the primary circuit and the secondary circuit.



Parameters Table

PARAMETERS	SYMBOL	UNIT	VALUE	CONDITIONS		
Electrical data						
Supply voltage(±5%) ⁽¹⁾	V_{C}	V	±15			
Current consumption	I_{C}	mA	<±15			
Output voltage	V_{out}	V	±4	@ \pm I _{PN} , R _L = 10 kΩ, T _A = 25°C		
Output internal resistance	R_{OUT}	Ω	<50			
Load resistance	R_{L}	ΚΩ	≥10			
R. m. s voltage for AC isolation test	V_{d}	KV	>3	@50/60Hz, 1 min		
Accuracy - Dynamic performance data						
Linearity(0±I _{PN})	$\epsilon_{ m L}$	% of I _{PN}	<±1	@ I_{PN} , $T_A = 25^{\circ}C$		
Accuracy(0±I _{PN})	X	% of I _{PN}	<±1.5	@ I_{PN} , $T_A = 25$ °C (without offset)		
Electrical offset voltage	V_{OE}	mV	<±40	$@T_A = 25^{\circ}C$		
Hysteresis offset voltage	V_{OH}	mV	<±30	$ @I_P = 0 $		
Response time	$t_{\rm r}$	μS	≦3	@ 90% of I _{PN}		
Frequency bandwidth	BW	kHz	DC~50	@-3dB		
Thermal drift of V _{OE}	V _{OT}	mV/K	±1.5			
Thermal drift of the gain	$TC\epsilon_G$	%/K	±0.1			
General data						
Ambient operating temperature	T_A	°C	-40 ~ +85			
Ambient storage temperature	T_{S}	°C	-40 ~ +105			

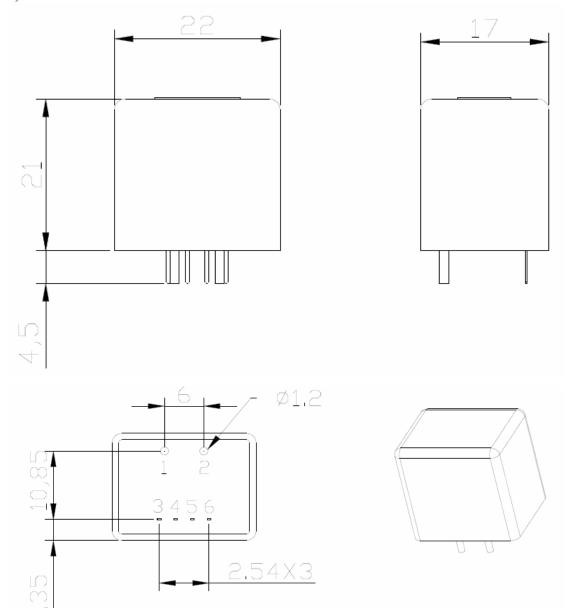
Notes:

1) Operating at $\pm 12V < Vc < \pm 15V$ will reduce measuring range.



Dimensions SIOT1SV2M (in mm. 1 mm = 0.0394 inch)

1) **SIOT1S10...15V2M**

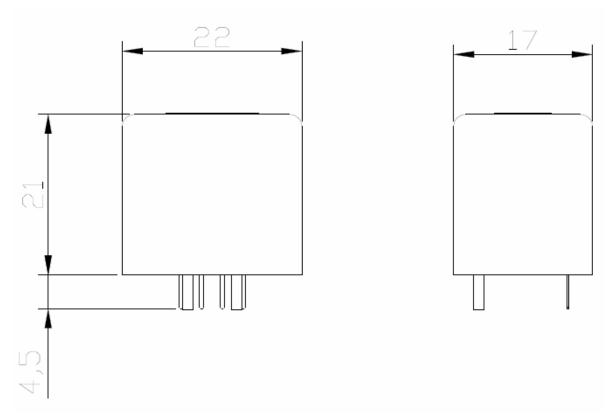


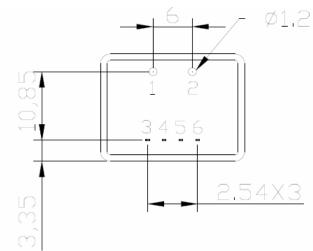
Terminal Pin

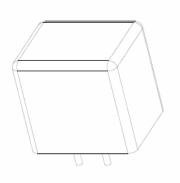
- 1. Primary input Current(-)
- 2. Primary input Current(+)
- 3. Output
- 4. +15V
- 5. 0V
- 6. -15V



2) SIOT1S20...25V2M





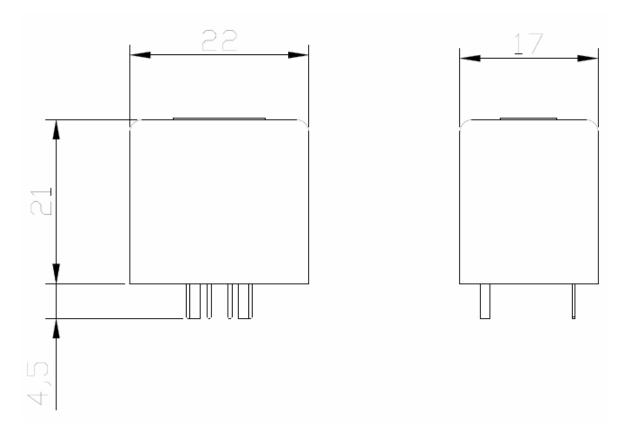


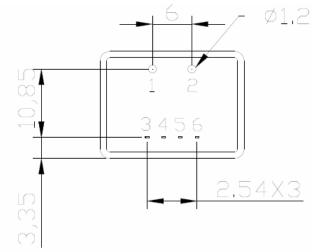
Terminal Pin

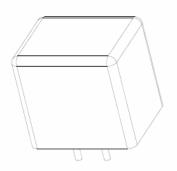
- 1. Primary input Current(-)
- 2. Primary input Current(+)
- 3. Output
- 4. +15V
- 5. 0V
- 6. -15V

3) **SIOT1S30V2M**









Terminal Pin

- 1. Primary input Current(-)
- 2. Primary input Current(+)
- 3. Output
- 4. +15V
- 5. 0V
- 6. -15V



Instructions of use

- 1) When the test current passes through the sensors you can get the size of the output voltage.(Warning: wrong connection may lead to sensors damage)
- 2) Based on user needs, the sensors output range can be appropriately regulated.
- 3) According to user needs, different rated input currents and output voltages of the sensors can be customized.

RESTRICTIONS ON PRODUCT USE

The information contained herein is subject to change without notice.

SEC ELECTRONICS INC. (for short SEC) exerts the greatest possible effort to ensure high quality and reliability. Nevertheless, semiconductor devices in general can malfunction or fail due to their inherent electrical sensitivity and vulnerability to physical stress. It is the responsibility of the buyer, when utilizing SEC products, to comply with the standards of safety in making a safe design for the entire system, including redundancy, fire-prevention measures, and malfunction prevention, to prevent any accidents, fires, or community damage that may ensue. In developing your designs, please ensure that SEC products are used within specified operating ranges as set forth in the most recent SEC products specifications.

The SEC products listed in this document are intended for usage in general electronics applications (computer, personal equipment, office equipment, measuring equipment, industrial robotics, domestic appliances, etc.). These SEC products are neither intended nor warranted for usage in equipment that requires extraordinarily high quality and/or reliability or a malfunction or failure of which may cause loss of human life or bodily injury ("Unintended Usage"). Unintended Usage include atomic energy control instruments, airplane or spaceship instruments, transportation instruments, traffic signal instruments, combustion control instruments, medical instruments, all types of safety devices, etc.. Unintended Usage of SEC products listed in this document shall be made at the customer's own risk.