TOSHIBA Transistor Silicon NPN Epitaxial Planar Type

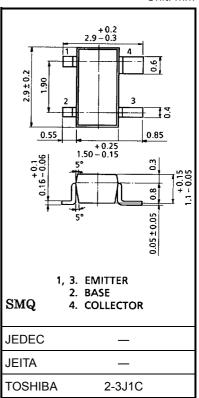
2SC5092

VHF~UHF Band Low Noise Amplifier Applications

- Low noise figure, high gain.
- NF = 1.8dB, $|S_{21e}|^2 = 9.5dB$ (f = 2 GHz)

Maximum Ratings (Ta = 25°C)

Characteristics	Symbol	Rating	Unit	
Collector-base voltage	V _{CBO}	20	V	
Collector-emitter voltage	V _{CEO}	10	V	
Emitter-base voltage	V _{EBO}	1.5	V	
Base current	Ι _Β	20	mA	
Collector current	۱ _C	40	mA	
Collector power dissipation	P _C	150	mW	
Junction temperature	Tj	125	°C	
Storage temperature range	T _{stg}	-55~125	°C	



Weight: 0.012 g (typ.)

Microwave Characteristics (Ta = 25°C)

Characteristics	Symbol	Test Condition	Min	Тур.	Max	Unit		
Transition frequency	f _T	$V_{CE} = 8 \text{ V}, I_{C} = 20 \text{ mA}$	7	10	_	GHz		
Insertion gain	S _{21e} ² (1)	1) $V_{CE} = 8 V$, $I_C = 20 mA$, $f = 1 GHz$ 12 15		15	_	dB		
	S _{21e} ² (2)	$V_{CE} = 8 \text{ V}, I_{C} = 20 \text{ mA}, f = 2 \text{ GHz}$	6.5	9.5	_	UB		
Noise figure	NF (1)	$V_{CE} = 8 \text{ V}, I_{C} = 5 \text{ mA}, f = 1 \text{ GHz}$	_	1.4	2.5	dB		
	NF (2)	$V_{CE} = 8 \text{ V}, \text{ I}_{C} = 5 \text{ mA}, \text{ f} = 2 \text{ GHz}$	_	1.8	3	uD		

Electrical Characteristics (Ta = 25°C)

Characteristics Symbol		Test Condition	Min	Тур.	Max	Unit
Collector cut-off current	I _{CBO}	$V_{CB} = 10 V, I_E = 0$			1	μ A
Emitter cut-off current	I _{EBO}	$V_{EB} = 1 V, I_C = 0$		_	1	μA
DC current gain	h _{FE} (Note 1)	$V_{CE} = 8 \text{ V}, \text{ I}_{C} = 20 \text{ mA}$	50	_	160	
Output capacitance	C _{ob}	V _{CB} = 10 V, I _F = 0, f = 1 MHz (Note 2)		0.7	1.1	pF
Reverse transfer capacitance	C _{re}	$v_{CB} = 10 v, i_E = 0, i = 1 \text{ MHZ} (NOLE 2)$		0.45	0.95	pF

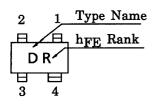
Note 1: h_{FE} classification R: 50~100, O: 80~160

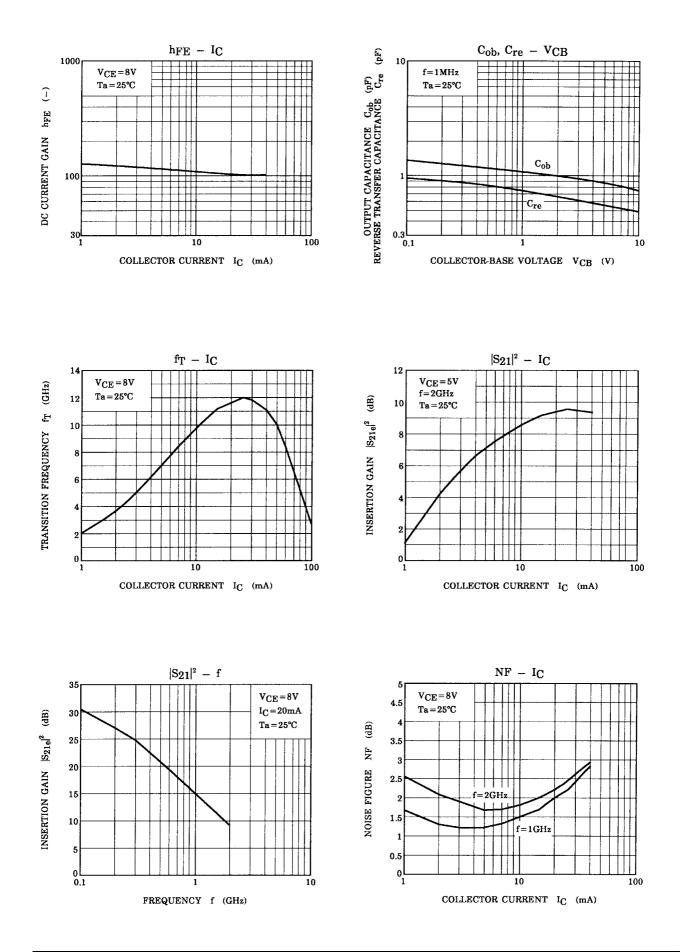
Note 2: C_{re} is measured by 3 terminal method with capacitance bridge.

Unit: mm

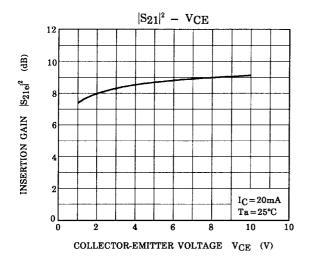
TOSHIBA

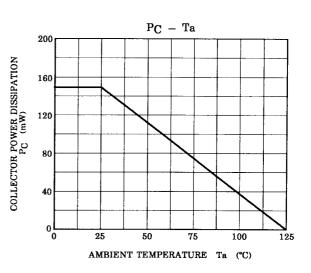
Marking





2003-03-19





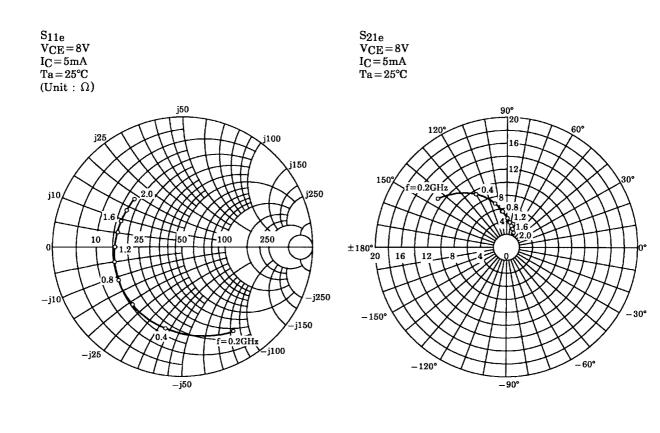
S-Parameter $Z_O = 50 \Omega$, Ta = 25°C

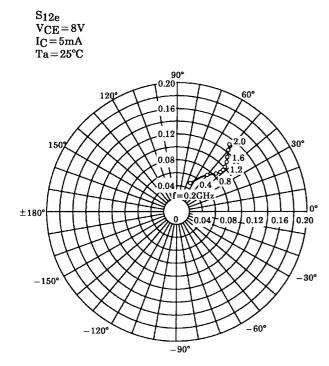
$V_{CE}=8 \ V, \ I_C=5 \ mA$

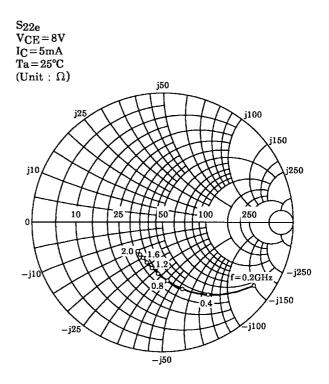
Frequency	S	11	S2	21	S1	2	S	22
(MHz)	Mag.	Ang.	Mag.	Ang.	Mag.	Ang.	Mag.	Ang.
200	0.767	-58.9	12.888	143.5	0.049	62.8	0.856	-34.5
400	0.655	-102.2	9.480	119.3	0.073	48.7	0.663	-57.5
600	0.605	-130.0	7.087	104.6	0.086	43.1	0.535	-72.7
800	0.567	-150.4	5.577	93.9	0.093	40.7	0.456	-84.3
1000	0.547	-166.4	4.548	86.0	0.098	41.1	0.407	-93.8
1200	0.533	-179.7	3.798	79.3	0.103	42.5	0.373	-102.4
1400	0.528	169.1	3.268	76.9	0.109	44.1	0.346	-110.3
1600	0.519	158.4	2.856	69.3	0.116	46.6	0.328	-117.4
1800	0.520	148.3	2.551	65.1	0.124	48.9	0.314	-123.0
2000	0.524	138.7	2.290	61.1	0.133	51.1	0.303	-128.3

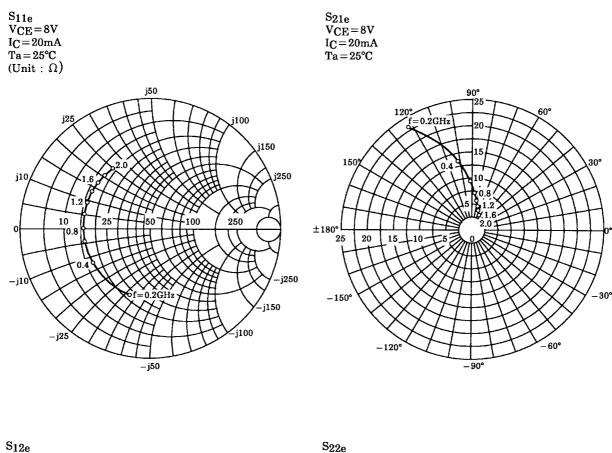
$V_{CE} = 8 V$, $I_C = 20 mA$

Frequency	S11		S21		S12		S22	
(MHz)	Mag.	Ang.	Mag.	Ang.	Mag.	Ang.	Mag.	Ang.
200	0.540	-106.8	23.009	123.0	0.033	56.9	0.605	-57.8
400	0.521	-147.5	13.445	102.7	0.045	54.9	0.392	-81.2
600	0.521	-167.1	9.277	92.8	0.057	57.9	0.309	-95.5
800	0.525	-178.9	7.029	85.7	0.069	60.0	0.271	-107.3
1000	0.526	-168.8	5.651	80.0	0.082	62.5	0.250	-117.9
1200	0.529	-158.7	4.688	75.6	0.094	63.4	0.236	-127.6
1400	0.531	-148.5	4.011	71.6	0.106	64.5	0.225	-136.2
1600	0.536	-140.4	3.531	68.1	0.119	65.1	0.214	-143.8
1800	0.539	-131.7	3.159	64.7	0.133	65.5	0.201	-149.8
2000	0.540	-122.8	2.842	61.8	0.147	65.7	0.190	-154.8

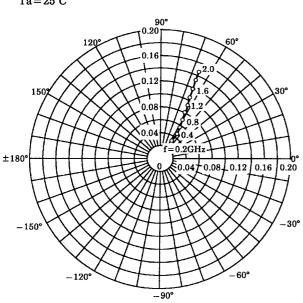


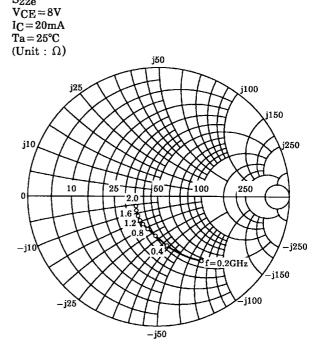












RESTRICTIONS ON PRODUCT USE

- TOSHIBA is continually working to improve the quality and reliability of its products. Nevertheless, semiconductor devices in general can malfunction or fail due to their inherent electrical sensitivity and vulnerability to physical stress. It is the responsibility of the buyer, when utilizing TOSHIBA products, to comply with the standards of safety in making a safe design for the entire system, and to avoid situations in which a malfunction or failure of such TOSHIBA products could cause loss of human life, bodily injury or damage to property. In developing your designs, please ensure that TOSHIBA products are used within specified operating ranges as set forth in the most recent TOSHIBA products specifications. Also, please keep in mind the precautions and conditions set forth in the "Handling Guide for Semiconductor Devices," or "TOSHIBA Semiconductor Reliability Handbook" etc..
- The TOSHIBA products listed in this document are intended for usage in general electronics applications (computer, personal equipment, office equipment, measuring equipment, industrial robotics, domestic appliances, etc.). These TOSHIBA products are neither intended nor warranted for usage in equipment that requires extraordinarily high quality and/or reliability or a malfunction or failure of which may cause loss of human life or bodily injury ("Unintended Usage"). Unintended Usage include atomic energy control instruments, airplane or spaceship instruments, transportation instruments, traffic signal instruments, combustion control instruments, medical instruments, all types of safety devices, etc.. Unintended Usage of TOSHIBA products listed in this document shall be made at the customer's own risk.
- The information contained herein is presented only as a guide for the applications of our products. No responsibility is assumed by TOSHIBA CORPORATION for any infringements of intellectual property or other rights of the third parties which may result from its use. No license is granted by implication or otherwise under any intellectual property or other rights of TOSHIBA CORPORATION or others.
- The information contained herein is subject to change without notice.