


STEVAL-PCC010V1

ST802RT1A Ethernet PHY demonstration board with STM32F107 controller add-on board

Data brief

Features

- ST802RT1A Ethernet PHY demonstration board:
 - ST802RT1A fast Ethernet physical layer transceiver
 - On-board 3.3 V LDO regulator
 - On-board 25 MHz crystal
 - 2 jumpers for boot-strap configuration (MII address, auto-negotiation, loopback, power down, MII/RMII configuration)
 - Several GND test points and jumpers for power consumption measurement
 - Connectors: 20-pin full pitch header connector for debug purposes (compatible with the STM32F107 controller board); 40pin connector compatible with Spirent Communications SmartBits 200/2000 (SMB-200/ SMB-2000) analysis system
 - RJ45 connector with embedded transformer
 - RoHS compliant
- STM32F107 controller add-on board:
 - STM32F107 connectivity line Cortex[™]-M3 based microcontroller with embedded Ethernet MAC
 - On-board 3.3 V LDO regulator
 - On-board 25 MHz crystal
 - Reset button, power LED, general-purpose button and two LEDs
 - Connectors: 20-pin full-pitch header connector for debug purposes, compatible with ST802RT1A demonstration board; 20pin JTAG connector
 - Additional general-purpose 20-pin full pitch header connector; USB device connector (+5 V power supply)
 - RoHS compliant



Description

The STEVAL-PCC010V1 demonstration kit consists of two boards: the ST802RT1A Ethernet PHY demonstration board and the STM32F107 controller add-on board.

The ST802RT1A demonstration board is designed as an evaluation platform for the ST802RT1A device. It allows the user to easily select the PHY boot options to evaluate the power consumption of the chip, and to attach the device to professional test equipment.

The STM32F107 controller board can extend the ST802RT1A demonstration board with the STM32F107 microcontroller and its embedded MAC.

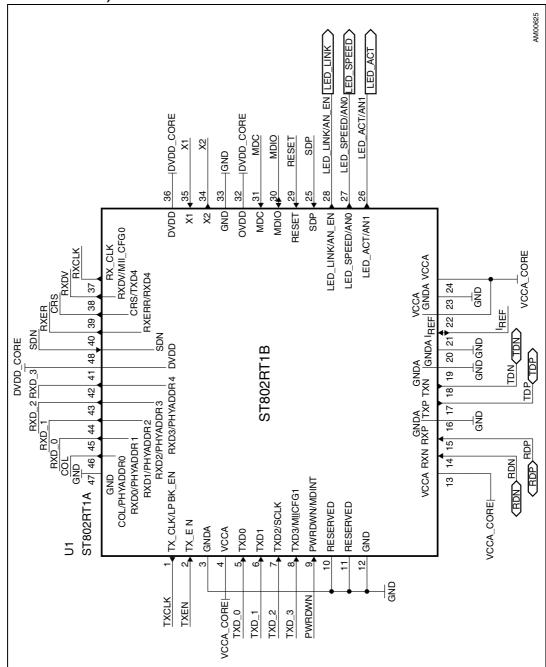
The system allows immediate evaluation of an Internet appliance based on the embedded microcontroller and Ethernet PHY.

By default, the controller board is pre-Flashed with a web server application for demonstration purposes.

Schematic diagrams STEVAL-PCC010V1

1 Schematic diagrams

Figure 1. ST802RT1 TX mode Ethernet PHY demonstration board schematic (part 1 of 4)



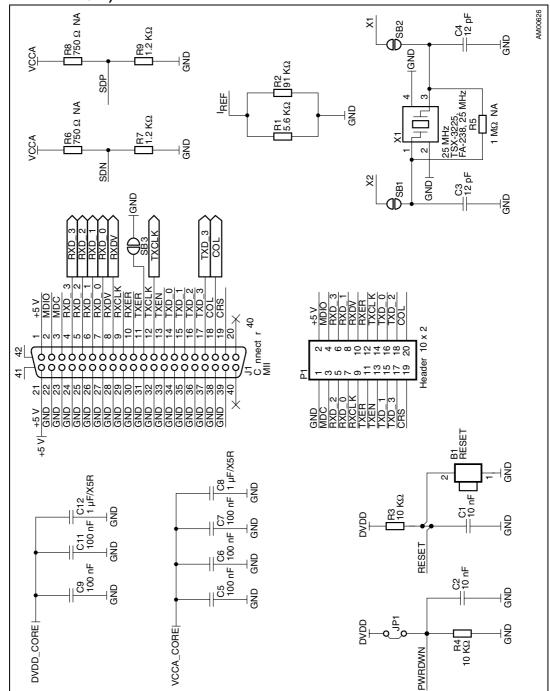


Figure 2. ST802RT1 TX mode Ethernet PHY demonstration board schematic (part 2 of 4)

577

Schematic diagrams STEVAL-PCC010V1

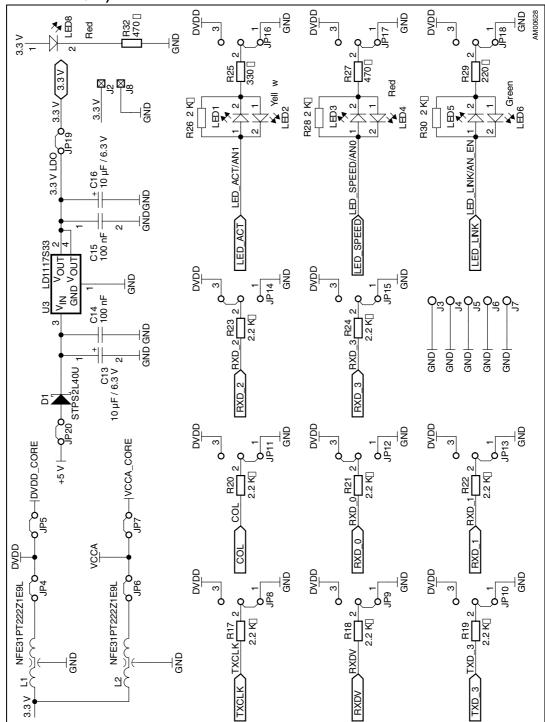


Figure 3. ST802RT1 TX mode Ethernet PHY demonstration board schematic (part 3 of 4)

J9 RJ-45 AM00629 RJ-45 GND GND GND GND GND 13 6 1/02 VBUS 1/01 GND GND GND GND 4 7 俗 쬬 RDN_C RDP_C Typically n t needed at all (terminati nf r unused lines) 100 nF GND GND VCCA C19 75 NA R34 S Ider nly with embedded transf rmer Ϋ́ Typically n t needed at all Pr perly the resist r sh uld be in series with capacit r 75 R33 GND GND 1/02 1/02 VBUS GND 1/01 1/01 DVIULC6-2P6 75 □ NA R31 ပ TDP_C TDN 16 15 4 10 H1300 H1300 NA S Ider nly with embedded transf rmer RX+ CT \Box 100 hF RD_{+} AP-TD+ T T \Box \Box S Ider nly with embedded transf rmer ω N 9 100 nF NA Σ VCCA GND 바 100 nF NA D SB4 ž VCCA S Ider nly with = : standal ne transf rmer S Ider nly with standal ne transf rmer RDP_C RDN_C O TDP J N

Figure 4. ST802RT1 TX mode Ethernet PHY demonstration board schematic (part 4 of 4)

Schematic diagrams STEVAL-PCC010V1

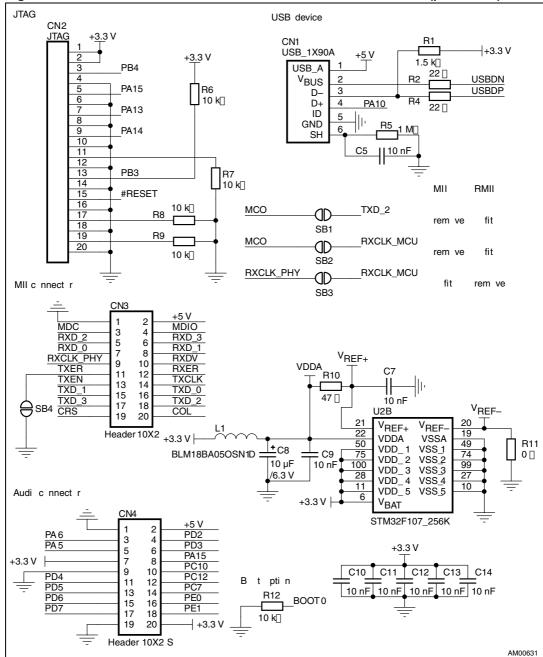


Figure 5. STM32F107 controller demonstration board schematic (part 1 of 2)

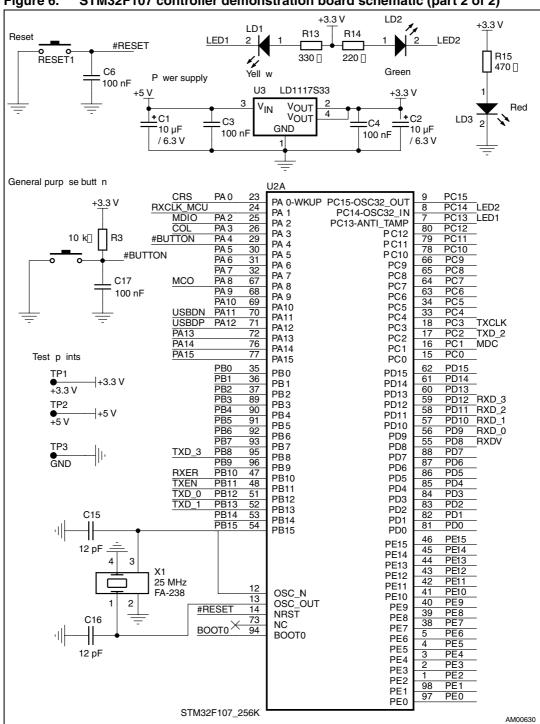


Figure 6. STM32F107 controller demonstration board schematic (part 2 of 2)

Revision history STEVAL-PCC010V1

2 Revision history

Table 1. Document revision history

Date	Revision	Changes
08-Mar-2010	1	Initial release.

Please Read Carefully:

Information in this document is provided solely in connection with ST products. STMicroelectronics NV and its subsidiaries ("ST") reserve the right to make changes, corrections, modifications or improvements, to this document, and the products and services described herein at any time, without notice.

All ST products are sold pursuant to ST's terms and conditions of sale.

Purchasers are solely responsible for the choice, selection and use of the ST products and services described herein, and ST assumes no liability whatsoever relating to the choice, selection or use of the ST products and services described herein.

No license, express or implied, by estoppel or otherwise, to any intellectual property rights is granted under this document. If any part of this document refers to any third party products or services it shall not be deemed a license grant by ST for the use of such third party products or services, or any intellectual property contained therein or considered as a warranty covering the use in any manner whatsoever of such third party products or services or any intellectual property contained therein.

UNLESS OTHERWISE SET FORTH IN ST'S TERMS AND CONDITIONS OF SALE ST DISCLAIMS ANY EXPRESS OR IMPLIED WARRANTY WITH RESPECT TO THE USE AND/OR SALE OF ST PRODUCTS INCLUDING WITHOUT LIMITATION IMPLIED WARRANTIES OF MERCHANTABILITY, FITNESS FOR A PARTICULAR PURPOSE (AND THEIR EQUIVALENTS UNDER THE LAWS OF ANY JURISDICTION), OR INFRINGEMENT OF ANY PATENT, COPYRIGHT OR OTHER INTELLECTUAL PROPERTY RIGHT.

UNLESS EXPRESSLY APPROVED IN WRITING BY AN AUTHORIZED ST REPRESENTATIVE, ST PRODUCTS ARE NOT RECOMMENDED, AUTHORIZED OR WARRANTED FOR USE IN MILITARY, AIR CRAFT, SPACE, LIFE SAVING, OR LIFE SUSTAINING APPLICATIONS, NOR IN PRODUCTS OR SYSTEMS WHERE FAILURE OR MALFUNCTION MAY RESULT IN PERSONAL INJURY, DEATH, OR SEVERE PROPERTY OR ENVIRONMENTAL DAMAGE. ST PRODUCTS WHICH ARE NOT SPECIFIED AS "AUTOMOTIVE GRADE" MAY ONLY BE USED IN AUTOMOTIVE APPLICATIONS AT USER'S OWN RISK.

Resale of ST products with provisions different from the statements and/or technical features set forth in this document shall immediately void any warranty granted by ST for the ST product or service described herein and shall not create or extend in any manner whatsoever, any liability of ST.

ST and the ST logo are trademarks or registered trademarks of ST in various countries.

Information in this document supersedes and replaces all information previously supplied.

The ST logo is a registered trademark of STMicroelectronics. All other names are the property of their respective owners.

© 2010 STMicroelectronics - All rights reserved

STMicroelectronics group of companies

Australia - Belgium - Brazil - Canada - China - Czech Republic - Finland - France - Germany - Hong Kong - India - Israel - Italy - Japan - Malaysia - Malta - Morocco - Philippines - Singapore - Spain - Sweden - Switzerland - United Kingdom - United States of America

www.st.com

