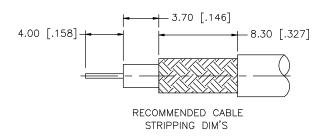
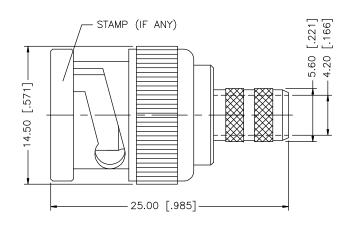
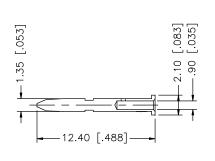
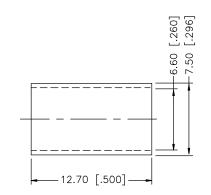
REV.	DATE	DESCRIPTION
Α	06/05/03	UPDATE DRAWING FORMAT









8					UNLESS OTHERWISE SPECIFIED DIMENSIONS ARE IN MILLIMETERS. DIMENSIONS IN [] ARE IN INCHES AND FOR CUSTOMER REFERANCE ONLY.
7					UNLESS OTHERWISE SPECIFIED TOLERANCES FOR MILLIMETERS ARE:
6					0.5 - 8mm ± 0.20mm
5					8 - 30mm ± 0.40mm
4	FERRULE	COPPER	NICKEL	1	30 - 120mm ± 0.50mm
3	INSULATOR	TEFLON	NATURAL	1	UNLESS OTHERWISE SPECIFIED TOLERANCES FOR INCHES ARE:
2	CONTACT PIN	BRASS	GOLD	1	$.020315 = \pm 0.007$ "
1	BODY	BRASS	NICKEL	1	$.315 - 1.180 = \pm 0.015$ " $1.180 - 4.724 = \pm 0.020$ "
	DESCRIPTION	MATERIAL	FINISH	QTY	DO NOT SCALE DRAWING

II	IN MILLIME ICHES AND	FOR C	USTOME	ons Or Ri	in [] Feran	CE O	NL
		LESS OF					:
		- 8					

.020 -	315	=	±	0.007
.315 -	1.180	=	±	0.015
1.180 -	4.724	=	±	0.020

RE I .Y.		APF	PROV	DATE		
	DRAWN	G.R.S.			06/05/03	
	CHECKED					
	ISSUED					
	SHEET	1	OF	1		

Amphenol Connex

SCALE NA

PART DESCRIPTION BNC CRIMP PLUG (FOR 734A CABLE)

PART NO.	
	112951

C:/112/11	2951.DWG	DWG. NO.	112951.DWG	REV. A	SIZ

Mouser Electronics

Authorized Distributor

Click to View Pricing, Inventory, Delivery & Lifecycle Information:

 $\frac{\text{Amphenol}}{\frac{112951}{}}$