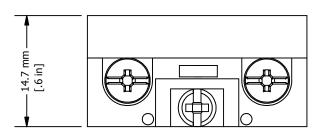


**S7** Normally Open Gold plated

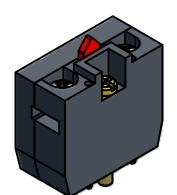


DATE

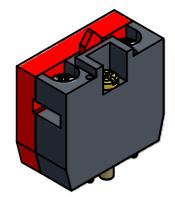
11/15/2007

REVISED BY

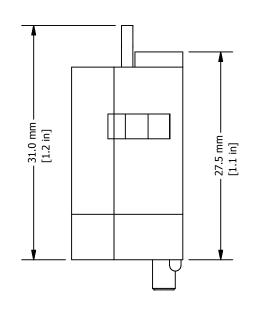
PHILIPP E.



**S6** Normally Closed Silver



**S8** Normally Closed Gold plated

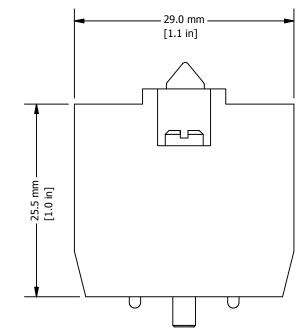


REVISION FOR DWG # 1PB-S5-8

DESCRIPTION

ORIGINAL DESIGN

CH.NO.



UNLESS	OTHERWISE	SPECIF	ED:

- ALL DIMENSIONS ARE IN MILLIMETERS
  THIRD ANGLE PROJECTION

TOLERANCE

XX ±1 mm XX.X ±0.5 mm ±0.2 mm XX.XX

This Drawing is the property of

Altrech!

35 Royal Road Flemington, NJ 08822-6000 (908) 806-9400 Fax (908) 806-9490

AND IS A CONFIDENTIAL DISCLOSURELENT WITHOUT CONSIDERATION OTHER THAN THE BORROWER'S AGREEMENT THAT IT SHALL NOT BE REPRODUCED, COPIED, LENT OR DISPOSED OF DIRECTLY OR INDIRECTLY NOR USED FOR ANY PURPOSE OTHER THAN THAT FOR WHICH IT IS SPECIFICALLY FURNISHED.

22 mm Push button Switch Contacts Base Mount Types S5, S6, S7, S8

٠,							
	DRAWN BY: Philipp Ernstberger	11/15/2007	DRAWING NO.:		REV.:		
	CHECKED BY: Laszlo Gyorgypal	11/15/2007	1PB-S5-8				
	RELEASED BY: Laszlo Gyorgypal	11/15/2007	SCALE:	SHEET:1 (	OF: 1		