Molex's Mizu-P25[™] miniature wire-to-wire connectors provide the smallest size and highest level of dustproof and waterproof protection of any similar system in the market today. The system is IP67 rated, which ensures connector integrity when submerged in up to one meter of water.

Ideal for applications such as motorcycles or air conditioners that continue to pack more complicated electronics into smaller spaces, the Mizu-P25™ system provides assurance that dust or water will not interfere with signal integrity.

The Mizu-P25[™] family includes two sub-families: the 52213/52266 type, which is rated up to125 volts; and the 52116/52117 type, rated up to 250 volts. Both systems offer features such as integral sealing and secure positive locks. In addition, both versions provide some of the smallest mated diameters of any similar system.

FEATURES AND BENEFITS

50147/50148/52266/52213 Series

Stabilizing bump at tip keeps terminal in place during mating

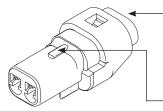
Unique spring-beam design provides high pressure and small deflection for high vibration applications



Raised body design provides polarization



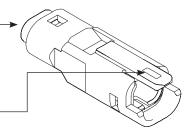
Low Voltage Type



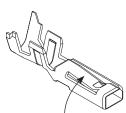
Seal stopper provides waterproof protection and low terminal insertion force

One-body wire seal enables tighter spacing between terminals

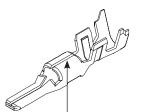
Inner positive lock saves space and protects latch area



50038/50039/52116/52117 Series



Unique spring-beam design provides high pressure and small deflection for high vibration applications

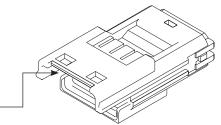


Raised body design provides polarization

Seal stopper provides waterproof protection



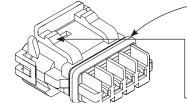
High Voltage Type



molex

Mizu-P25™ 2.50mm (.098") Pitch Miniature Waterproof Connector Systems

50147/50148 52266/52213 125 Volts Type 50038/50039 52116/52117 250 Volts Type



Inner positive lock saves space and protects latch area

SPECIFICATIONS

Electrical

• Contact Resistance: 10 milliohms max.

• Dielectric Withstanding Voltage: 500V AC/1 min.

• Insulation Resistance: 250 Megohms min.

Mizu-P25™ (125 Volts type) Crimp Terminals

Part Number Packaging Voltage Current Wire Range Insulation Range Strip Length Material Plating **Application Tooling** Image Туре 50148-8000 Reel AVSS/CAVS Female 3.0A 0.30 sq. (22 AWG) 50148-8100 Bag 2.00 ~ Phosphor 125 Volts 1.40 ~ Tin See molex.com 1.70mm 2.50mm Bronze max. 50147-8000 Reel AVSS/CAVS Male 4.0A 0.50 sq. (20 AWG) 50147-8100 Bag

Crimp Housings

Image	Туре	Part Number	Circuit Size	Voltage	Current	Housing Material	Housing Color	Packaging
	Receptacle	52213-0211	2	125 Volts max.	4.0 max.	Glass-filled PBT	Black	- - - - -
		52213-0311	3				Black	
		52213-0417	4				Brown	
	Plug	52266-0211	2		4.0 mux.		Black	
		52266-0311	3				Black	
		52266-0417	4				Brown	

Note: Cap-fitting tool needed for final assembly of housing. Contact Molex for details.

Mizu-P25™ (250 Volts type) Crimp Terminals

Image	Туре	Part Number	Packaging	Voltage	Current	Wire Range	Insulation Range	Strip Length	Material	Plating	Application Tooling
A	Female	50039-8000	Reel	250 Volts max.	3.0A	AVSS 0.30 sq. (20-22 AWG)	1.80 ~ 1.90mm	2.00 ~ 2.50mm	Phosphor Bronze	Tin	See molex.com
		50039-8100	Bag								
AD AD	Male	50038-8000	Reel								
		50038-8100	Bag								

Crimp Housings

Image	Туре	Part Number	Circuit Size	Voltage	Current	Housing Material	Housing Color	Packaging
	Receptacle	52117-024x	2	250 Volts max.	3.0 max.	Glass-filled PBT	Black	Tray
		52117-034x	3					
		52117-041x	4					
	Plug	52116-024x	2		J.U IIIUX.			
		52116-034x	3					
		52116-044x	4					

*Note: Replace x with: 0 = White color, 1 = Black color, 2 = Red color (red is available in 2 and 3 circuits only). [†]These series have versions (-0243 and -0413) which accept thinner and lighter AVSS 0.3 square wire. [‡]Cap-fitting tool needed for final assembly of housing. Contact Molex for details.

molex[®]

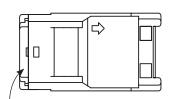
Physical

 \bullet Operating Temperature: -40 to +105 $^\circ\text{C}$

APPLICATION INFORMATION

How the Mizu-P25[™] System Works (52116/52117 Type Shown Below)

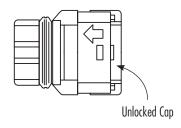
Plug:



Unlocked Cap

Make sure connector cap is in unlocked position

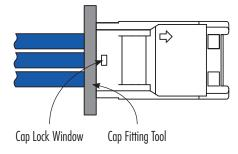
Receptacle:



molex



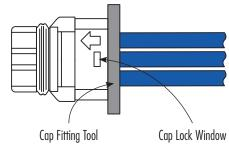
Insert crimped terminal into wire-end rubber seal hole and push the terminal in until you hear it click

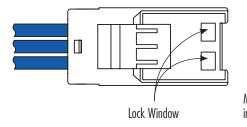


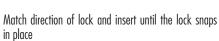
3

Tug on the wire to confirm proper insertion of the terminal. Use "Cap Fitting Tool" to seat the cap into the plug and receptacle

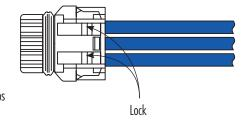
Check and confirm that you can see more than half of cap lock through cap lock window







4



Note: Cap-fitting tool needed for final assembly of housing. Contact Molex for details.

MARKETS AND APPLICATIONS

- Mirror harness
- Lamp harness
- Air conditioning system
- Powered rear view mirrors
- LED street lights
- Vending machines
- Heated toilet seat





Mizu-P25™ 2.50mm (.098") Pitch Miniature Waterproof Connector Systems

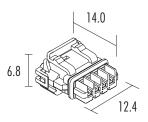
50147/50148

52266/52213 125 Volts Type 50038/50039 52116/52117 250 Volts Type

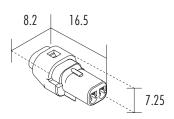


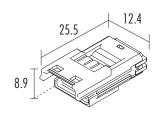
DIMENSIONAL COMPARISON

52117/52116 Series - 2 and 3 circuits

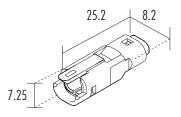


52213/52266 Series - 2 circuits











www.molex.com/link/product/mizup25.html