

Continental Device India Limited

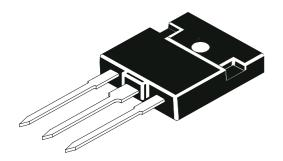
An IS/ISO 9002 and IECQ Certified Manufacturer





NPN SILICON POWER TRANSISTOR

CSC5200F TO-3P



POWER AMPLIFIER APPLICATIONS. Complementary CSA1943F

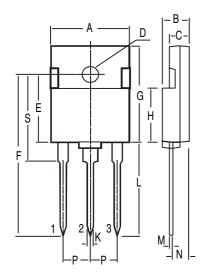
MAXIMUM RATINGS(Ta=25 deg C)

DESCRIPTION	SYMBOL	VALUE	UNIT	
Collector -Base Voltage	VCBO	160	V	
Collector -Emitter Voltage	VCEO	160	V	
Emitter -Base Voltage	VEBO	5.0	V	
Collector Current	IC	12	Α	
Base Current	IB	1.2	Α	
Power Dissipation @ Tc=25 deg C	PC	90	W	
Operating And Storage Junction	Tj, Tstg	-55 to +150	deg C	
Temperature Range	- -		•	

ELECTRICAL CHARACTERISTICS (Ta=25 deg C Unless Otherwise Specified)

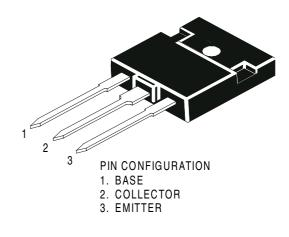
DESCRIPTION	SYMBOL	TEST CONDITION	MIN	TYP	MAX	UNIT
Collector-Cuttoff Current	ICBO	VCB=160V, IE=0	-	-	5.0	uA
Emitter-Cuttoff Current	IEBO	VEB=5V, IC=0	-	-	5.0	uA
Collector -Emitter Voltage	VCEO	IC=50mA, IB=0	160	-	-	V
DC Current Gain	hFE	IC=1A,VCE=5V	55	-	160	
		IC=7A,VCE=5V	35	-	-	
Collector Emitter Saturation Voltage	VCE(Sat)	IC=8A, IB=0.8A	-	-	3.0	V
Base Emitter on Voltage	VBE(on)	IC=7A,VCE=5V	-	-	1.5	V
Transition Frequency	ft	VCE=5V, IC=1A	-	30	-	MHz
Collector Output Capacitance	Cob	VCB=10V, IE=0	-	200	-	pF
		f=1MHz				
*hFE Classification :		R: 55-110, O:	80-160			

TO-3P (TO-218) Plastic Package



DIM	MIN.	MAX.
Α	15.80	16.40
В	5.20	5.70
С	3.80	4.20
D	Ø3.30	Ø3.60
Ε	14.50	15.10
F	33.25	36.75
G	20.75	21.25
Н	11.50	12.25
K	1.00	1.30
L	18.75	21.65
М	0.40	0.60
N	3.15	3.45
Р	5.21	5.72
S	18.75	19.25

All dimensions in mm.



TO BE MOUNTED WITH SILICONE GREASE ON THE BACK SIDE, ENSURING BACK SIDE HOLES FILLED.

Packing Detail

PACKAGE	STANDA	ARD PACK	INNER CARTON BOX		OUTER CARTON BOX		
	Details	Net Weight/Qty	Size	Qty	Size	Qty	Gr Wt
T0-3P	100 pcs/polybag	628 gm/100 pcs	3" x 7.5" x 7.5"	0.3K	17" x 15" x 13.5"	4.8K	42 kgs

Notes

Disclaimer

The product information and the selection guides facilitate selection of the CDIL's Discrete Semiconductor Device(s) best suited for application in your product(s) as per your requirement. It is recommended that you completely review our Data Sheet(s) so as to confirm that the Device(s) meet functionality parameters for your application. The information furnished on the CDIL Web Site/CD is believed to be accurate and reliable. CDIL however, does not assume responsibility for inaccuracies or incomplete information. Furthermore, CDIL does not assume liability whatsoever, arising out of the application or use of any CDIL product; neither does it convey any license under its patent rights nor rights of others. These products are not designed for use in life saving/support appliances or systems. CDIL customers selling these products (either as individual Discrete Semiconductor Devices or incorporated in their end products), in any life saving/support appliances or systems or applications do so at their own risk and CDIL will not be responsible for any damages resulting from such sale(s).

CDIL strives for continuous improvement and reserves the right to change the specifications of its products without prior notice.



CDIL is a registered Trademark of

Continental Device India Limited

C-120 Naraina Industrial Area, New Delhi 110 028, India.

Telephone + 91-11-579 6150 Fax + 91-11-579 9569, 579 5290

e-mail sales@cdil.com www.cdil.com