Series AMSRB-78-Z

Up to 7.5Watt | DC-DC Converter



FEATURES:

- No heatsink required
- 3 Pin SIP package
- Non-isolated
- Low ripple and noise
- Extra low no load current
- RoHS compliant

- Operating temperature -40°C to +85°C
- Very high efficiency up to 94%
- Pin compatible to multiple manufacturers
- Highly Regulated Outputs
- Very high switching frequency





Single output							
Mod	del	Input Voltage (V)	Output Voltage (V)	Output Current max (mA)	Efficiency Vin Max (%)	Efficiency Vin Min (%)	Max Capacitive Load
AMSRB-	783.3Z	4.5 ~ 28	3.3	500	75	89	100µF
AMSRB-	7805Z	7 ~ 28	5	500	80	92	100µF
AMSRB-	7812Z	14 ~ 28	12	500	90	94	100µF
AMSRB-	7815Z	17 ~ 28	15	500	92	94	47µF

NOTE: All specifications in this datasheet are measured at an ambient temperature of 25°C, humidity<75%, nominal input voltage and at rated output load unless otherwise specified.

Input Specifications

ilput Specifications				
Parameters	Conditions	Typical	Maximum	Units
Voltage range	See t	he table above	•	VDC
Filter		Capacitor		
Input Current (No Load)	Maximum		(3.3V) 1.0 (5V) 1.0 (12V) 1.5 (15V) 2.0	mA
Input Current	Vin 4.5 / 28 Vdc Full Load Vin 7 / 28 Vdc Full Load Vin 14 / 28 Vdc Full Load Vin 17 / 28 Vdc Full Load	411 / 78 388 / 127 455 / 238 469 / 291		mA
Startup Time		10		mS
Input Reflected Current		35 mA		Pk-pk
Absolute Max Stress Rating	For 100ms		0-30	Vdc

Output Specifications

output opcomoditions						
Parameters	Conditions	Typical	Maximum	Units		
Voltage accuracy	100% load	±3		%		
Short circuit protection		Continuous				
Short circuit restart		Auto recover	у			
Output current limit			500	mA		
Transient Response Deviation		250		μs		
Line voltage regulation		±0.5	±3	%		
Load voltage regulation	10-100% load	±0.8		%		
Temperature coefficient	-40°C to +85°C ambient	±0.02		%/°C		
Ripple & Noise	20MHz Bandwidth	60		mV p-p		

General Specifications

onoral opcomoditions				
Parameters	Conditions	Typical	Maximum	Units
Switching frequency	100% load	570		KHz
Operating temperature	With derating above 70 °C or 65 °C on 12V & 15V models	-40 to +85		°C
Storage temperature		-55 to	+125	°C
Maximum case temperature			100	°C
Cooling Free air convection				

Series AMSRB-78-Z

Up to 7.5Watt | DC-DC Converter

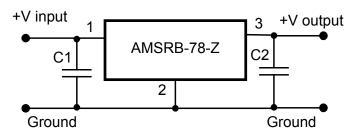
General Specifications (continued)

Parameters	Conditions	Typical	Maximum	Units
Humidity			95	%
Case material	Non	-conductive black plastic	c (UL94V-0 rated)	
Weight	1.8			g
Dimensions (L x W x H)	0.46 x 0.29 x 0.40 inches 11.68 x 7.50 x 10.15 mm			
MTBF	> 4 000 000	hrs (MIL-HDBK-217F, 0	Ground Benign, t=+25°C	
Soldering temperature	1.5 mm from case for 10 sec		260	°C

Safety Specifications

Parameters				
Agency approvals	CE, EN 55022, EN 55024	CE, EN 55022, EN 55024		
	Electrostatic Discharge Immunity	IEC 61000-4-2		
	RF, Electromagnetic Field Immunity	IEC 61000-4-3		
Standards	Electrical Fast Transient/Burst Immunity	IEC 61000-4-4		
Standards	Surge Immunity	IEC 61000-4-5		
	RF, Conducted Disturbance Immunity	IEC 61000-4-6		
	Power frequency Magnetic Field Immunity	IEC 61000-4-8		

Standard Application Circuit

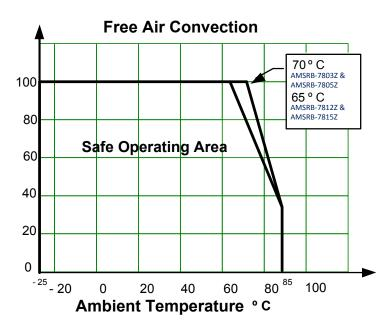


External Capacitor values

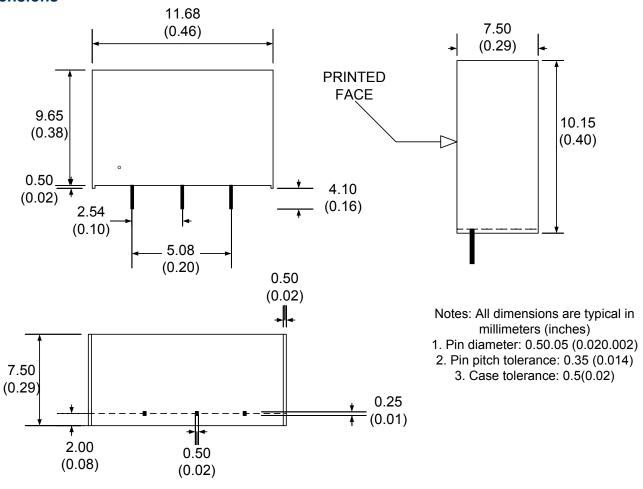
Model Number	C1 (ceramic capacitor)	C2 (ceramic capacitor)
AMSRB-7805Z	22uF/50V	47uF/16V



Derating



Dimensions





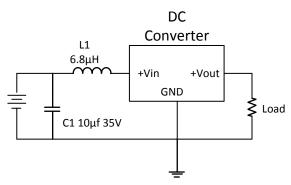


Up to 7.5Watt | DC-DC Converter

Pin Out Specifications

Pin Positive Output		
1	+V Input	
2	Ground	
3	+V Output	

EMI & EMS Class B Solution Circuit



NOTE: 1. Datasheets are updated as needed and as such, specifications are subject to change without notice. Once printed or downloaded, datasheets are no longer controlled by Aimtec; refer to www.aimtec.com for the most current product specifications. 2. Product labels shown, including safety agency certifications on labels, may vary based on the date manufactured. 3. Mechanical drawings and specifications are for reference only. 4. All specifications are measured at an ambient temperature of 25°C, humidity<75%, nominal input voltage and at rated output load unless otherwise specified. 5. Aimtec may not have conducted destructive testing or chemical analysis on all internal components and chemicals at the time of publishing this document. CAS numbers and other limited information are considered proprietary and may not be available for release. 6. This product is not designed for use in critical life support systems, equipment used in hazardous environments, nuclear control systems or other such applications which necessitate specific safety and regulatory standards other the ones listed in this datasheet. 7. Warranty is in accordance with Aimtec's standard Terms of Sale available at www.aimtec.com.