

Technical Data Sheet High Performance with Reflector LEDs

94-22UBC/C430

Features:

- White package.
- Dual-chip, wide-angle, low-profile LEDs.
- Excellent chip to chip consistency
- Super Intensity
- High performance
- Pb-free
- The product itself will remain within RoHS compliant version.

Applications:

- Automotive: backlighting in dashboard and switch.
- Telecommunication: indicator and backlighting in telephone and fax.
- Indicator and backlight for audio and video equipment.
- Indicator and backlight for battery driven equipment.
- Display Screen Illumination on Portable Handheld Devices
- Indicator and backlight in office equipment.
- General use.

Device Selection Guide

Chip		I and Color	
Material	Emitted Color	Lens Color	
GaN/SiC	Blue	Water Clear	



Everlight Electronics Co., Ltd.

Device No. : DSE-942-017

http://www.everlight.com

Prepared date: 22-Sep-2005

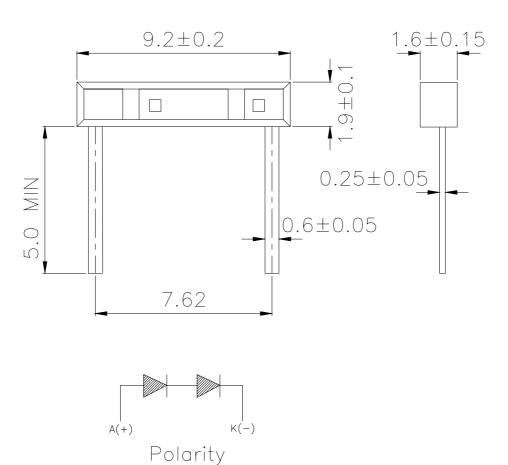
Rev. 2

Page: 1 of 6

Prepared by: Ray Yuan

94-22UBC/C430

Package Dimensions



Notes: All dimensions are in millimeters.

Tolerances unspecified are±0.1mm.

Everlight Electronics Co., Ltd. Device No. : DSE-942-017 http://www.everlight.com Prepared date: 22-Sep-2005 Rev. 2

Page: 2 of 6

Prepared by: Ray Yuan



94-22UBC/C430

Absolute Maximum Ratings (Ta=25°C)

Parameter	Symbol	Rating	Unit	
Reverse Voltage	V_R	5	V	
Forward Current	IF	30	mA	
Operating Temperature	Topr	-40 ~ +85	$^{\circ}\!\mathbb{C}$	
Storage Temperature	Tstg	-40~ +100	$^{\circ}\!\mathbb{C}$	
Electrostatic Discharge(HBM)	ESD	1000	V	
Power Dissipation	Pd	130	mW	
Peak Forward Current(Duty 1/10 @ 1KHz)	I_{FP}	70	mA	
Soldering Temperature		Reflow Soldering : 260 °C for 10 sec.		
	Tsol	Hand Soldering : 350 °C for 3 sec.		

Electro-Optical Characteristics (Ta=25°C)

Parameter	Symbol	Min.	Тур.	Max.	Unit	Condition
Luminous intensity	Iv	35	45		mcd	IF=20mA
Viewing Angle	2 \theta 1/2		130		deg	I _F =20mA
Peak Wavelength	λр		428		nm	I _F =20mA
Dominant Wavelength	λd		466		nm	I _F =20mA
Spectrum Radiation Bandwidth	Δλ		65		nm	I _F =20mA
Forward Voltage	V_{F}		7.6	9.0	V	I _F =20mA
Reverse Current	Ir			10	uA	V _R =5V

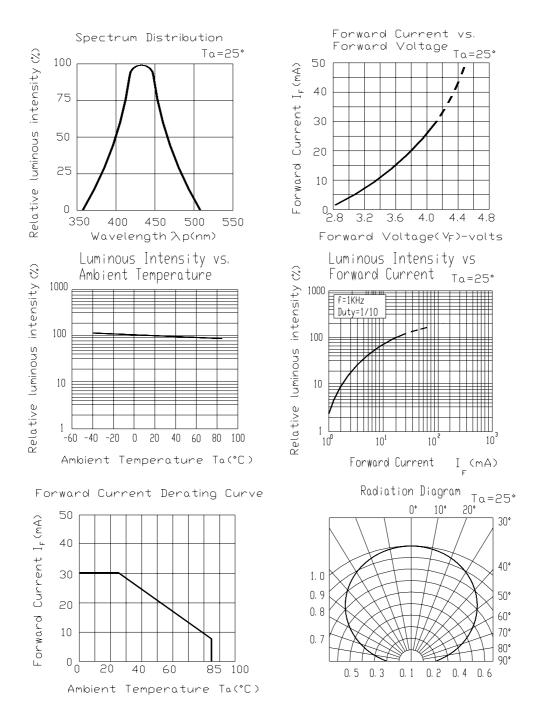
Everlight Electronics Co., Ltd. http://www.everlight.com Rev. 2 Page: 3 of 6

Device No.: DSE-942-017 Prepared date: 22-Sep-2005 Prepared by: Ray Yuan

EVERLIGHT ELECTRONICS CO., LTD

94-22UBC/C430

Typical Electro-Optical Characteristics Curves



Everlight Electronics Co., Ltd. http://www.everlight.com Rev. 2 Page: 4 of 6

Device No.: DSE-942-017 Prepared date: 22-Sep-2005 Prepared by: Ray Yuan

EVERLIGHT ELECTRONICS CO., LTD

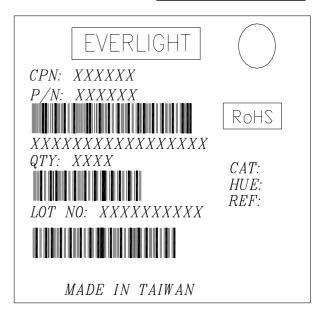
94-22UBC/C430

Label explanation

CAT: Luminous Intensity Rank

HUE: Dom. Wavelength Rank

REF: Forward Voltage Rank



Reliability Test Items And Conditions

The reliability of products shall be satisfied with items listed below.

Confidence level: 90 % LTPD: 10%

No.	Items	Test Condition	Test Hours/Cycles	Sample Size	Ac/Re
1	Soldering Heat	Temp. : 260°C±5°C	10 sec.	22 Pcs.	0/1
2	Temperature Cycle	$H: +100^{\circ}\mathbb{C}$ 15min. \int 5 min. $L: -405^{\circ}\mathbb{C}$ 15min.	300 Cycles	22 Pcs.	0/1
3	Thermal Shock	$H: +100^{\circ}\mathbb{C}$ 5min. $\int 10 \text{ sec.}$ $L: -10^{\circ}\mathbb{C}$ 5min.	300 Cycles	22 Pcs.	0/1
4	High Temperature Storage	Temp. : 100°C	1000 Hrs.	22 Pcs.	0/1
5	Low Temperature Storage	Temp. : -40°C	1000 Hrs.	22 Pcs.	0/1
6	DC Operating Life	$I_F = 20 \text{ mA}$	1000 Hrs.	22 Pcs.	0/1
7	High Temperature / High Humidity	85°C/R.H85%	1000 Hrs.	22 Pcs.	0/1

Page: 5 of 6 Everlight Electronics Co., Ltd. http://www.everlight.com Rev. 2 Device No.: DSE-942-017 Prepared date: 22-Sep-2005 Prepared by: Ray Yuan



94-22UBC/C430

Precautions For Use

1. Over-current-proof

Customer must apply resistors for protection , otherwise slight voltage shift will cause big current change (Burn out will happen).

- 2. Storage
- 2.1 Do not open moisture proof bag before the products are ready to use.
- 2.2 Before opening the package, the LEDs should be kept at 30°C or less and 90%RH or less.
- 2.3 After opening the package: The LED's floor life is 1 year under 30 deg C or less and 60% RH or less. If unused LEDs remain, it should be stored in moisture proof packages.
- 2.4 If the moisture absorbent material (silica gel) has faded away or the LEDs have exceeded the storage time, baking treatment should be performed using the following conditions.

 Baking treatment: 60±5°C for 24 hours.

3. Soldering Iron

Each terminal is to go to the tip of soldering iron temperature less than 350°C for 3 seconds within once in less than the soldering iron capacity 25W. Leave two seconds and more intervals, and do soldering of each terminal. Be careful because the damage of the product is often started at the time of the hand solder.

EVERLIGHT ELECTRONICS CO., LTD.

Office: No 25, Lane 76, Sec 3, Chung Yang Rd, Tucheng, Taipei 236, Taiwan, R.O.C Tel: 886-2-2267-2000, 2267-9936

Fax: 886-2267-6244, 2267-6189, 2267-6306

http://www.everlight.com

Everlight Electronics Co., Ltd. http://www.everlight.com Rev. 2 Page: 6 of 6

Device No.: DSE-942-017 Prepared date: 22-Sep-2005 Prepared by: Ray Yuan