

OPTICAL-PNEUMATIC CONVERTER

DATA SHEET ZLD

The optical-pneumatic converter is used to convert optical signal from master station, etc. to pneumatic signal (0.2 to 1.0kg/cm² etc.). It is installed in site when operating pneumatic final control element such as pneumatic positioner or diaphragm valve.

Signals are processed in digital mode with built-in microcomputer, providing high accuracy and intelligent performance, adoption of piezo-electric element (flapper) has realized low-power operation.

This instrument is $\phi 6$ mm optical fiber cable connection type.



SPECIFICATIONS

Functional specifications

Input signal: FFI system optical digital signal Output signal and air supply pressure:

Output signal	Air supply pressure	
19.6 to 98.1kPa {0.2 to 1.0kgf/cm²}		
39.2 to 196.1kPa {0.4 to 2.0kgf/cm²)	240kPa {2.45kgf/cm²}	
3 to 15psi	20±1psi	
3 to 27psi	32±1psi	
6 to 30psi	35±1psi	

Power supply: Built-in lithium battery (expected life;

about 2 years/cell)

Self-diagnosis: Indication on display unit (option) and transmission to host master station

Item	HHC, MS (*1)	Indication
Battery voltage	0	
Converter temperature	0	
Abnormal output (*2)	0	
Battery voltage drop	0	0

Notes: *(1) HHC: Hand-held communication MS: Master station (2) Output overflow or large offset

Emergency operation:

In case of emergency (abnormal input), output operation can be select from remote setting unit (HHC, MS), as specified.

• Output; Less than -10%

• Output; more than +110%

Explosion proofing:

Intrinisically safety (JIS i3nG5, safety barriers not required)

Ambient temperature:

-20 to +60°C

Storage temperature:

 $-30 \text{ to } +70^{\circ}\text{C}$

Ambient humidity:

0 to 95% RH

Transmission: Half-duplex bidirectional optical trans-

mission with one-line optical fiber Transmission distance; 1.2 km max. (free from effect of noise and surge)

Performance specifications

Accuracy: $\pm 0.5\%$ of full scale

(output ripple; about ±0.1%)

Response speed: 1.5 to 2.5 sec (90% response time at load

capacity 0.5 ℓ)

Input/output characteristic:

Linear

Standard air consumption:

12N ℓ /min.(at air supply pressure 140kPa

{1.43kgf/cm²})

20N ℓ /min.(at air supply pressure 240kPa

{2.45kgf/cm²})

Maximum air flow:

60N ℓ /min.(at air supply pressure 140kPa

{1.43kgf/cm²})

80N ℓ /min.(at air supply pressure 240kPa

{2.45kgf/cm²})

Structure and material

Enclosure: JIS C0920, splash-proof type

(equivalent to IEC IP54)

Finish color: Epoxy/polyurethane double coating, silver

(Case cover blue)

External dimension (HxWxD):

257 x 165 x 220 mm

Mass (weight) Approx. 5 kg

Mounting method:

Mounted on 50A (2B) pipe with U-bolt

Optical cable and connection:

Fuji's specified optical cable (supplied as

separate item)

Connection; Optical connector is used.

Air piping connection:

Rc 1/4 (PT 1/4) 1/4-18NPT as specified

Additional specifications

Display unit: IndicatorLCD, 4 digits (-10°C to +60°C)

Setting unit Pushbutton switch

(4 switches)

Output pressure gauge:

JIS Class-3

Scale; 0 to 2kgf/cm² or 0 to 3 kgf/cm²

(depends on output range)

Lithium battery (2 batteries, built-in):

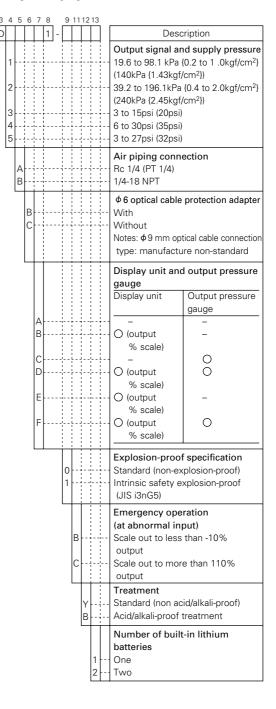
Changed over by internal select switch. [Two batteries can be built into the housing

(standard specification)]

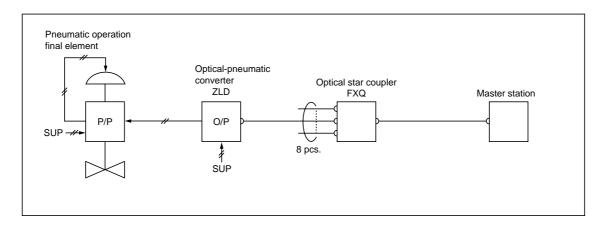
Acid/alkali-proofing:

Mounting U-bolts, nuts and washers; Stainless steel (304 stainless steel)

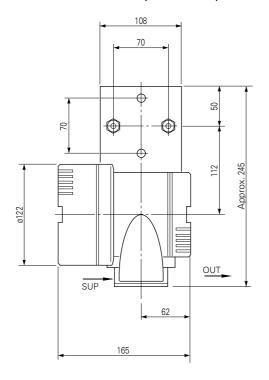
CODE SYMBOLS

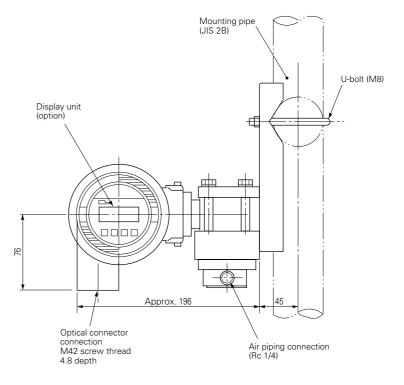


SYSTEM CONFIGURATION DIAGRAMS

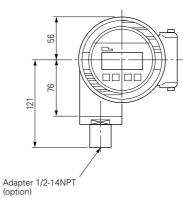


OUTLINE DIAGRAM (Unit:mm)









SCOPE OF DELIVERY

Converter (excluding the optical items), U-bolt.

RELATED DEVICES

- Optical star couple (Data sheet No. EDS 8-48)
- HHC (Data sheet No. EDS 8-44)
- Master station (Data sheet No. EDS 11-86)
- Option connector, cable

ORDERING INFORMATION

- 1. Product name
- 2. Code symbols
- 3. Other necessary items

*Before using this product, be sure to read its instruction manual in advance.

Fuji Electric Systems Co., Ltd.

Head Office

6-17, Sanbancho, Chiyoda-ku, Tokyo 102-0075, Japan http://www.fesys.co.jp/eng

Sales Div.

International Sales Dept.

No.1, Fuji-machi, Hino-city, Tokyo, 191-8502 Japan Phone: 81-42-585-6201, 6202 Fax: 81-42-585-6187

http://www.fic-net.jp/eng