


Vishay High Power Products

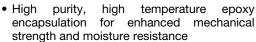
Schottky Rectifier, 19 A

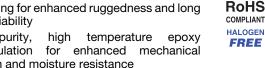


PRODUCT SUMMARY				
I _{F(AV)}	19 A			
V_{R}	15 V			

FEATURES

- 125 °C T_J operation (V_R < 5 V)
- Optimized for OR-ing applications
- Ultralow forward voltage drop
- High frequency operation
- Guard ring for enhanced ruggedness and long term reliability





- Meets MSL level 1, per J-STD-020, LF maximum peak of 260 °C
- Halogen-free according to IEC 61249-2-21 definition
- Compliant to RoHS directive 2002/95/EC
- AEC-Q101 qualified

DESCRIPTION

The VS-19TQ015SPbF Schottky rectifier has been optimized for ultralow forward voltage drop specifically for the OR-ing of parallel power supplies. The proprietary barrier technology allows for reliable operation up to 125 °C junction temperature. Typical applications are in parallel switching power supplies, converters, reverse battery protection, and redundant power subsystems.

MAJOR RATINGS AND CHARACTERISTICS					
SYMBOL	CHARACTERISTICS	VALUES	UNITS		
I _{F(AV)}	Rectangular waveform	19	A		
V _{RRM}		15	V		
I _{FSM}	t _p = 5 μs sine	700	A		
V _F	19 Apk, T _J = 75 °C	0.32	V		
T _J	Range	- 55 to 125	°C		

VOLTAGE RATINGS				
PARAMETER	SYMBOL	VS-19TQ015SPbF	UNITS	
Maximum DC reverse voltage V _R		V		
Maximum working peak reverse voltage	V _{RWM}	15 V		

ABSOLUTE MAXIMUM RATINGS					
PARAMETER	SYMBOL	TEST CONDITIONS		VALUES	UNITS
Maximum average forward current See fig. 5	I _{F(AV)}	50 % duty cycle at T _C = 80 °C, rectangular waveform 19		А	
Maximum peak one cycle non-repetitive surge current See fig. 7	1	5 μs sine or 3 μs rect. pulse	Following any rated load condition and with	700	А
	10 ms sine or 6 ms rect. pulse	rated V _{RRM} applied	330	^	
Non-repetitive avalanche energy	E _{AS}	T _J = 25 °C, I _{AS} = 1.50 A, L = 6 mH		6.75	mJ
Repetitive avalanche current	I _{AR}	Current decaying linearly to zero in 1 μ s Frequency limited by T _J maximum V _A = 3 x V _R typical		1.50	А

Document Number: 94152 Revision: 12-Mar-10

VS-19TQ015SPbF

Vishay High Power Products Schottky Rectifier, 19 A



Revision: 12-Mar-10

ELECTRICAL SPECIFICATIONS					
PARAMETER	SYMBOL	TEST CONDITIONS		VALUES	UNITS
Maximum forward voltage drop See fig. 1	V _{FM} ⁽¹⁾	19 A	- T _J = 25 °C	0.36	V
		38 A		0.46	
		19 A	- T _J = 75 °C	0.32	
		38 A		0.43	
Maximum reverse leakage current See fig. 2	I _{RM} ⁽¹⁾	T _J = 100 °C, V _R = 12 V		465	mA
		T _J = 100 °C, V _R = 5 V		285	
		T _J = 25 °C	- V _R = Rated V _R	10.5	IIIA
		T _J = 100 °C		522	
Maximum junction capacitance	C _T	$V_R = 5 V_{DC}$ (test signal range 100 kHz to 1 MHz), 25 °C		2000	pF
Typical series inductance	L _S	Measured lead to lead 5 mm from package body		8.0	nH
Maximum voltage rate of change	dV/dt	Rated V _R 10 000 V/µs		V/µs	

Note

 $^{^{(1)}\,}$ Pulse width < 300 µs, duty cycle < 2 %

THERMAL - MECHANICAL SPECIFICATIONS						
PARAMETER		SYMBOL	TEST CONDITIONS	VALUES	UNITS	
Maximum junction temper	ature range	T_J		- 55 to 125	- °C	
Maximum storage tempera	ature range	T _{Stg}		- 55 to 150		
Maximum thermal resistar junction to case	ice,	R_{thJC}	DC operation See fig. 4	1.50	°C/W	
Typical thermal resistance case to heatsink	,	R _{thCS}	Mounting surface, smooth and greased	0.50	C/VV	
Approximate weight				2	g	
				0.07	oz.	
Mounting torque -	minimum			6 (5)	kgf · cm	
	maximum			12 (10)	(lbf \cdot in)	
Marking device			Case style D ² PAK	19TQ	015S	



Schottky Rectifier, 19 A Vishay High Power Products

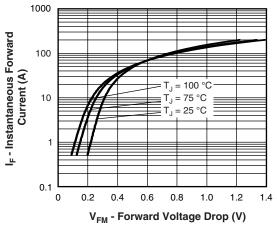


Fig. 1 - Maximum Forward Voltage Drop Characteristics

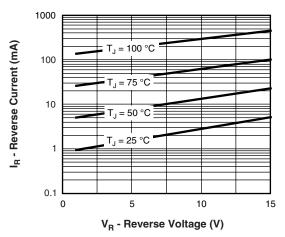


Fig. 2 - Typical Values of Reverse Current vs. Reverse Voltage

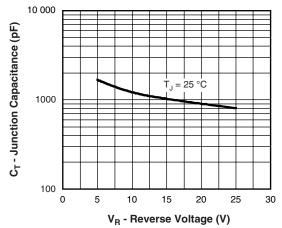


Fig. 3 - Typical Junction Capacitance vs. Reverse Voltage

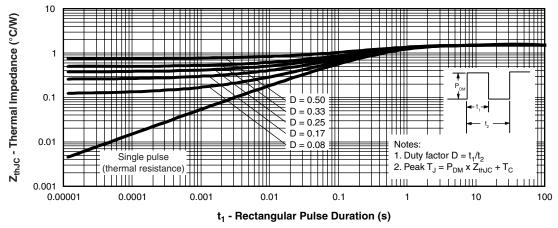


Fig. 4 - Maximum Thermal Impedance Z_{thJC} Characteristics

Vishay High Power Products Schottky Rectifier, 19 A



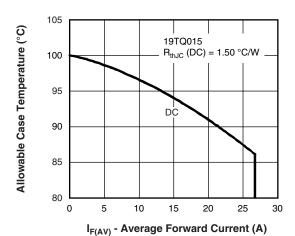


Fig. 5 - Maximum Allowable Case Temperature vs. Average Forward Current

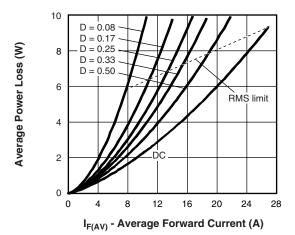


Fig. 6 - Forward Power Loss Characteristics

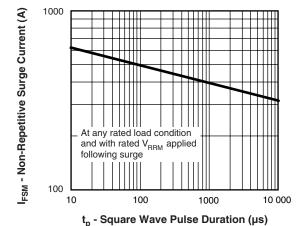


Fig. 7 - Maximum Non-Repetitive Surge Current

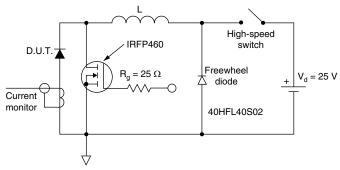


Fig. 8 - Unclamped Inductive Test Circuit

Document Number: 94152 Revision: 12-Mar-10

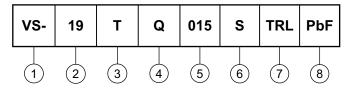
4



Schottky Rectifier, 19 A Vishay High Power Products

ORDERING INFORMATION TABLE

Device code



1 - HPP product suffix

2 - Current rating (19 A)

3 - Circuit configuration: T = TO-220

- Schottky "Q" series

5 - Voltage rating (015 = 15 V)

7 - • None = Tube (50 pieces)

• TRL = Tape and reel (left oriented)

• TRR = Tape and reel (right oriented)

8 - PbF = Lead (Pb)-free

LINKS TO RELATED DOCUMENTS				
Dimensions www.vishay.com/doc?95014				
Part marking information	www.vishay.com/doc?95008			
Packaging information	www.vishay.com/doc?95032			



Vishay

Disclaimer

All product specifications and data are subject to change without notice.

Vishay Intertechnology, Inc., its affiliates, agents, and employees, and all persons acting on its or their behalf (collectively, "Vishay"), disclaim any and all liability for any errors, inaccuracies or incompleteness contained herein or in any other disclosure relating to any product.

Vishay disclaims any and all liability arising out of the use or application of any product described herein or of any information provided herein to the maximum extent permitted by law. The product specifications do not expand or otherwise modify Vishay's terms and conditions of purchase, including but not limited to the warranty expressed therein, which apply to these products.

No license, express or implied, by estoppel or otherwise, to any intellectual property rights is granted by this document or by any conduct of Vishay.

The products shown herein are not designed for use in medical, life-saving, or life-sustaining applications unless otherwise expressly indicated. Customers using or selling Vishay products not expressly indicated for use in such applications do so entirely at their own risk and agree to fully indemnify Vishay for any damages arising or resulting from such use or sale. Please contact authorized Vishay personnel to obtain written terms and conditions regarding products designed for such applications.

Product names and markings noted herein may be trademarks of their respective owners.

Revision: 18-Jul-08

Document Number: 91000 www.vishay.com