ULTRA LOW CAPACITANCE TVS ARRAY



DESCRIPTION

The PAM19DF2L0521P is an ultra low capacitance transient voltage suppressor array, designed to protect automotive applications from the damaging effects of Electrostatic Discharge and Electrical Fast Transients.

The PAM19DF2L0521P meets IEC 61000-4-2 (ESD) and IEC 61000-4-4 (EFT) requirements. At higher operating frequencies or faster edge rates, insertion loss and signal integrity are a major concern. This device offers an ultra low capacitance and low leakage current in a miniature DFN-2-0402 package.

FEATURES

- Compatible with IEC 61000-4-2 (ESD)
- Compatible with IEC 61000-4-4 (EFT)
- Compatible with IEC 61000-4-5 (Surge)
- 20 Watts Peak Pulse Power per Line (tp = 8/20μs)
- ESD Protection
- Low Clamping Voltage
- Protects One Bidirectional Line
- Ultra Low Capacitance: 0.6 pF
- · RoHS Compliant
- REACH Compliant

MECHANICAL CHARACTERISTICS

- Molded JEDEC DFN-2-0402 Package
- Approximate Weight: 2 milligrams
- Lead-Free Pure-Tin Plating (Annealed)
- Solder Reflow Temperature:
 - Pure-Tin Sn, 100: 260-270°C
- 8mm Tape and Reel Per EIA Standard 481
- Flammability Rating UL 94V-0

APPLICATIONS

• Automotive Applications

PIN CONFIGURATION





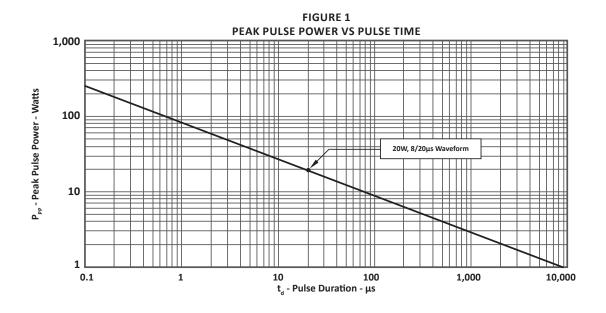
TYPICAL DEVICE CHARACTERISTICS

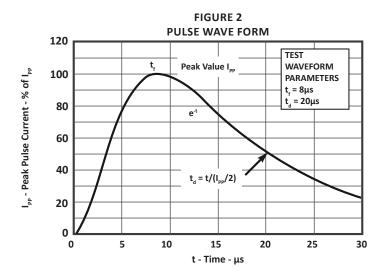
MAXIMUM RATINGS @ 25°C Unless Otherwise Specified							
PARAMETER SYMBOL VALUE U							
Peak Pulse Power (tp = 8/20μs) - See Figure 1	P _{PP}	20	Watts				
Operating Temperature	T _A	-55 to 150	°C				
Storage Temperature	T _{stg}	-55 to 150	°C				

ELECTRICAL CHARACTERISTICS PER LINE @ 25°C Unless Otherwise Specified								
PART NUMBER	DEVICE MARKING	RATED STAND-OFF VOLTAGE	MINIMUM BREAKDOWN VOLTAGE	MAXIMUM LEAKAGE CURRENT	TYPICAL CAPACITANCE			
		V _{wm} VOLTS	@ 1mA V _(BR) VOLTS	@I _p = 1A V _c VOLTS	@V _{wм} Ι _D μΑ	00V, 1MHz C _ر pF		
PAM19DF2L0521P	S	5.0	6.0	20.0	1	0.6		

05364.R0 1/12 Page 2 <u>www.protekdevices.com</u>

TYPICAL DEVICE CHARACTERISTICS





05364.R0 1/12 Page 3 <u>www.protekdevices.com</u>

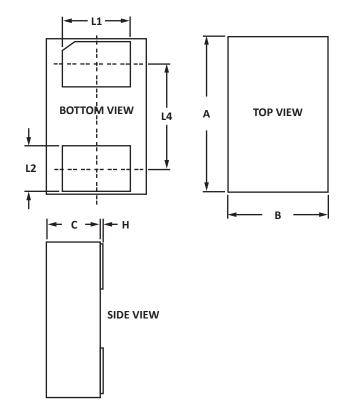


DFN-2-0402 PACKAGE INFORMATION

OUTLINE DIMENSIONS							
DIM	MILLIM	IETERS	INCHES				
	MIN	MAX	MIN	MAX			
А	0.90	1.05	0.035	0.041			
В	0.51	0.65	0.02	0.024			
С	0.51	0.60	0.02	0.024			
Н	0~0.10	0~0.10	0~0.004	0~0.004			
L1	0.45	0.55	0.018	0.022			
L2	0.18	0.30	0.007	0.012			
L4	0.65	BSC	0.026	5 BSC			

NOTES

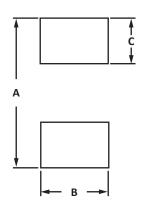
- 1. Dimensioning and tolerances per ANSI Y14.M, 1985.
- 2. Controlling dimension: inches.
- 3. Dimensions are exclusive of mold flash and metal burrs.



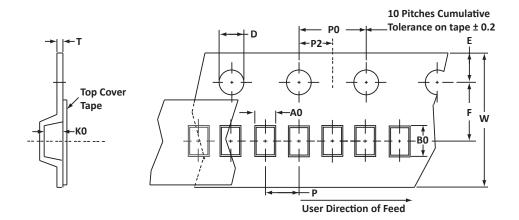
PAD LAYOUT DIMENSIONS							
DINA	MILLIN	1ETERS	INCHES				
DIM	MIN	MAX	MIN	MAX			
Α	1.30	1.50	0.051	0.059			
В	0.60	0.70	0.024	0.028			
С	0.40	0.55	0.016	0.022			
NOTES							

NOTES

1. Controlling dimension: inches.



TAPE AND REEL



SPECIFICATIONS												
REEL DIA.	TAPE WIDTH	A0	В0	ко	D	E	F	w	P0	P2	Р	tmax
178mm (7")	8mm	0.70 ± 0.05	1.15 ± 0.10	0.56 ± 0.05	1.55 ± 0.10	1.75 ± 0.10	3.50 ± 0.05	8.00 ± 0.30	4.00 ± 0.10	2.00 ± 0.05	2.00 ± 0.05	0.25

NOTES

- 1. Dimensions are in millimeters.
- 2. Surface mount product is taped and reeled in accordance with EIA-481.
- 3. Suffix T710 = 7" Reel 10,000 pieces per 8mm tape.
- 4. Marking on Part marking code (see page 2).

Package outline, pad layout and tape specifications per document number 06094.R1 3/11 - Option 2.

ORDERING INFORMATION							
BASE PART NUMBER LEADFREE SUFFIX TAPE SUFFIX QTY/REEL REEL SIZE TUBE QTY							
PAM19DF2L0521P	n/a	-T710	10,000	7"	n/a		
This device is only available in a Lead-Free configuration.							



COMPANY INFORMATION

COMPANY PROFILE

ProTek Devices, based in Tempe, Arizona USA, is a manufacturer of Transient Voltage Suppression (TVS) products designed specifically for the protection of electronic systems from the effects of lightning, Electrostatic Discharge (ESD), Nuclear Electromagnetic Pulse (NEMP), inductive switching and EMI/RFI. With over 25 years of engineering and manufacturing experience, ProTek designs TVS devices that provide application specific protection solutions for all electronic equipment/systems.

ProTek Devices Analog Products Division, also manufactures analog interface, control, RF and power management products.

CONTACT US

Corporate Headquarters

2929 South Fair Lane Tempe, Arizona 85282 USA

By Telephone

General: 602-431-8101 Sales: 602-414-5109

Customer Service: 602-414-5114

By Fax

General: 602-431-2288

By E-mail:

Sales: sales@protekdevices.com

Customer Service: service@protekdevices.com
Technical Support: support@protekdevices.com

Web

www.protekdevices.com www.protekanalog.com

COPYRIGHT © ProTek Devices 2012 - This literature is subject to all applicable copyright laws and is not for resale in any manner.

SPECIFICATIONS: ProTek reserves the right to change the electrical and or mechanical characteristics described herein without notice

DESIGN CHANGES: ProTek reserves the right to discontinue product lines without notice and that the final judgement concerning selection and specifications is the buyer's and that in furnishing engineering and technical assistance. ProTek assumes no responsibility with respect to the selection or specifications of such products. ProTek makes no warranty, representation or guarantee regarding the suitability of its products for any particular purpose, nor does ProTek assume any liability arising out of the application or use of any product or circuit and specifically disclaims any and all liability without limitation special, consequential or incidental damages.

LIFE SUPPORT POLICY: ProTek Devices products are not authorized for use in life support systems without written consent from the factory