

HE500

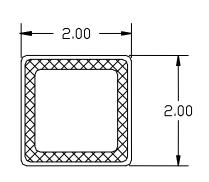
SECONDARY SURGE "LIGHTNING" ARRESTER 120/240-VAC • 1Ø, 3W

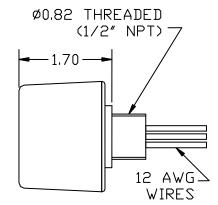
FEATURES

- Industrial/Commercial Version
- MOV Circuit Design
- Made in America utilizing American Components
- Cost Effective
- Reliable Solid-State Protection
- Maintenance Free
- Molded Plastic Case

- Threaded 1/2" NPT conduit nipple with locknut
- 18" Stranded 12 AWG color coded leads
- Suitable for indoor or outdoor installation
- Automatic Recovery, Self Restoring
- UL Listed (File #E121169)

DIMENSIONS





(millimeters)

Dimensions in inches and

DESCRIPTION

The HE500 is a MOV (Metal Oxide Varistor) based hardwired Secondary Surge Arrester, often referred to as a Lightning Arrester. The device is designed to protect electrical equipment from damaging effects of Spikes (+) and Notches (-) caused by lightning, utility switching, insulation arcing, electrical motor cycling, and other large or sudden changes in electrical power flow on incoming AC power lines.

The HE500 is a two pole, single phase, three wire arrester intended to protect 120/240 VAC systems. The epoxy encapsulated arrester is designed to be easily installed in any position indoors or outdoors utilizing the integral 1/2" NPT threaded nipple and supplied metal lock nut. The HE500 replaces the HE500S.

The housing is molded from flame retardant plastic that is both weather and UV resistant, and complies with the UL standard for strength and flame resistance properties. The arrester is sealed with UL component recognized epoxy potting compound. The HE500 has three 18" long, 12 AWG multi-stranded leads that are color coded for ease of installation.

The HVPSI HE500 is ideal protection for outdoor lighting and pole lamps, panel boards, oilfield pumps, workshops, irrigation and sump pumps, refrigeration systems, farm equipment including milking machines and poultry processing equipment, electric motors and controls, heat pumps and air conditioning equipment and many other electrical devices.

The HE500 utilizes a single MOV per pole to reduce the potential load balancing/sharing problems during operation.

Other UL listed versions: HE510 120/240V Single Phase, Three Wire, Residential Version

HE1203 120/208V Three Phase, Four Wire, Industrial/Commercial Version HE4803 277/480V Three Phase, Four Wire, Industrial/Commercial Version

Rev 4 August 2007

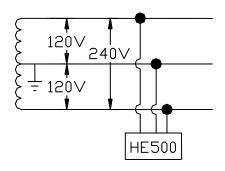


PO Box 700968 • Dallas TX 75370 Ph (972) 248-7691 • Fax (972) 381-9998

HE500

SECONDARY SURGE "LIGHTNING" ARRESTER 120/240-VAC • 1Ø. 3W

HOOKUP DIAGRAM



ELECTRICAL CHARACTERISTICS

PART NUMBER	SERVICE VOLTAGE AC	PHASE	WIRE CONFIGURATION	TYPICAL CLAMP VOLTAGE 8 X 20uS Current Wave (Line to Ground)				
				1.5kA	5kA	10kA	20kA	25kA
HE500	120/240 175V Max (rms)	SINGLE	Line 1 (Black) Line 2 (Black) Neutral/Ground (White)	500V ⁽¹⁾ 625V ⁽²⁾	650V ⁽¹⁾ 950V ⁽²⁾	750V ⁽¹⁾ 1400V ⁽²	950V ⁽¹⁾ 2200V ⁽²⁾	1050V ⁽¹⁾ 2600V ⁽²⁾

(1) 1" leads (2) 18" leads

ARCHITECT and ENGINEERS SUGGESTED SPECIFICATIONS

The two pole, single phase, three wire Secondary Surge Arrester for 120/240 volt AC service or machine equipment shall be a High Voltage Power Solutions Model HE500. The lightning arrester shall be of a single MOV per pole design and provide protection for Category C Transient Surges as defined in ANSI C62.41 (Formerly IEEE Std. 587-1980) without degradation of the components. The surge protector shall protect between each line and neutral/ground conductor. The lightning arrester shall be UL listed as a Secondary Surge Arrester UL category OWHX. The enclosure shall be molded of fire retardant plastic. The unit will be sealed with a UL component recognized epoxy potting compound to minimize moisture and pollution intrusion. A one-half inch conduit nipple and metal lock nut shall be provided. 18 inch, stranded 12 gauge color coded leads shall be provided. The arrester shall carry a one year warrantee.

HIGH VOLTAGE POWER SOLUTIONS, INC. reserves the right to make changes in these specifications at any time and without notice in order to supply the best product possible.

© 2007 • HIGH VOLTAGE POWER SOLUTIONS, INC. • Printed in U.S.A.

SPECIFICATIONS and STANDARDS

TECHNOLOGY: Metal Oxide Varistors (MOV) each line to neutral/ground.

PEAK SURGE CURRENT: (8x20uS) 25,000 Amps

M C O V: 175 VAC rms (Line to Neutral).

ENCLOSURE: Black molded flame retardant plastic housing with 1/2" x 20 threaded nipple. The housing is weatherproof and UV resistant.

ENCAPSULATION: UL component recognized epoxy potting material.

WIRING: Three 12 gauge stranded color coded leads.

Black for each line White for neutral/ground

OPERATION TEMPERATURE: -40°C to +85°C

RESPONSE TIME: <5ns CURRENT DRAIN: <100uA UNIT WEIGHT: 7.5 ounces

SHIPPING WEIGHT: per arrester 8.5 ounces

per carton (12) 6.75 lbs. per case (48) 28.5 lbs

ANSI: C62.11-1987

UL: OWHX Secondary Surge Arrester

