

- Ideal for 403.966 MHz Transmitters
- Very Low Insertion Loss
- Quartz Stability
- Ultra Miniature Ceramic SMD Package (QCC4A)

SR5502

Absolute Maximum Rating (Ta=25°C)							
Parameter		Rating	Unit				
CW RF Power Dissipation	Р	0	dBm				
DC Voltage	$V_{ m DC}$	±30	V				
Operating Temperature Range	T <sub>A</sub>	-10 ~ +60	°C				
Storage Temperature Range	$T_{ m stg}$	-40 ~ +85	°C				

Electronic Characteristics							
	Parameter	Sym	Minimum	Typical	Maximum	Unit	
Frequency (25°C)	Nominal Frequency	f <sub>c</sub>	NS	403.966	NS	MHz	
	Tolerance from 403.966 MHz	$\Delta f_c$	-	-	± 75	KHz	
Insertion Loss		IL	-	1.3	1.8	dB	
Quality Factor	Unloaded Q-Value	Qu	-	9,060	-	-	
	$50\Omega$ Loaded Q-Value	$Q_L$	-	1,250	-	-	
Temperature Stability	Turnover Temperature	To	25	-	55	°C	
	Turnover Frequency	f <sub>o</sub>	-	$f_c$	-	KHz	
	Frequency Temperature Coefficient	FTC	-	0.032	-	ppm/°C <sup>2</sup>	
Frequency Aging	Absolute Value during the First Year	$ f_A $	-	-	10	ppm/yr	
DC Insulation Resistance Between any Two Pins		-	1.0	-	-	ΜΩ	
RF Equivalent RLC Model	Motional Resistance	R <sub>M</sub>	-	16.0	23.0	Ω	
	Motional Inductance	L <sub>M</sub>	-	57.1562	-	μН	
	Motional Capacitance	$C_{\scriptscriptstyle M}$	-	2.7185	-	fF	
	Shunt Static Capacitance	Co	2.40	2.65	2.90	pF	

NS = Not Specified

#### Note:

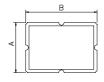
- The frequency f<sub>c</sub> is the frequency of minimum IL with the resonator in the specified test fixture in a 50Ω test system with VSWR ≤ 1.2:1.
- 2. Unless noted otherwise, case temperature TC = +25°C±2°C.
- 3. Frequency aging is the change in fC with time and is specified at +65°C or less. Aging may exceed the specification for prolonged temperatures above +65°C. Typically, aging is greatest the first year after manufacture, decreasing in subsequent years.
- Turnover temperature, T0, is the temperature of maximum (or turnover) frequency, f0. The nominal frequency at any case temperature, TC, may be calculated from: f = f<sub>o</sub> [1 - FTC (T<sub>O</sub> - T<sub>C</sub>)<sup>2</sup>].
- 5. This equivalent RLC model approximates resonator performance near the resonant frequency and is provided for reference only. The capacitance C<sub>0</sub> is the measured static (nonmotional) capacitance between input terminal and ground or output terminal and ground.

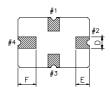
- The measurement includes case parasitic capacitance.
- Derived mathematically from one or more of the following directly measured parameters: f<sub>c</sub>, IL, 3 dB bandwidth, f<sub>C</sub> versus T<sub>C</sub>, and Co.
- The specifications of this device are based on the test circuit shown above and subject to change or obsolescence without notice.
- Typically, equipment utilizing this device requires emissions testing and government approval, which is the responsibility of the equipment manufacturer.
- Our liability is only assumed for the Surface Acoustic Wave (SAW) component(s) per se, not for applications, processes and circuits implemented within components or assemblies.
- For questions on technology, prices and delivery, please contact our sales offices or e-mail to sales@vanlong.com.

Phone: +86 10 6301 4184 Fax: +86 10 6301 9167 Email: sales@vanlong.com Web: http://www.vanlong.com



## Package Dimensions (QCC4A)







#### **Electrical Connections**

Terminals	Connection
1	Terminal 1
3	Terminal 2
2,4	Case-Ground

#### **Package Dimensions**

Dimensions	Nom (mm)	Dimensions	Nom (mm)	
Α	3.5	D	0.5	
В	5.0	Е	0.8	
С	1.4	F	1.2	

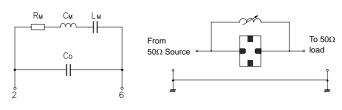
### Marking



- 1. R5502 Part Code
- 2. Frequency in MHz
- B. Date Code:

Y: Last digit of year WW: Week No.

## **Equivalent LC Model and Test Circuit**

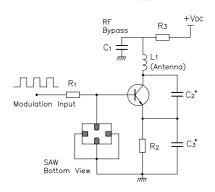


Equivalent LC Model

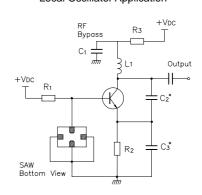
Typical Test Circiut

# **Typical Application Circuit**

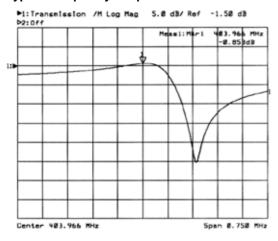
#### Low Power Transmitter Application



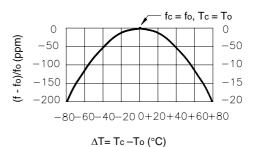
## Local Oscillator Application



# **Typical Frequency Response**



## **Temperature Characteristics**



The curve shown above accounts for resonator contribution only and does not include oscillator temperature characteristics.

Phone: +86 10 6301 4184

Fax: +86 10 6301 9167

Email: sales@vanlong.com

Web: http://www.vanlong.com