

#### 20mm BIG LAMP

Part Number: DLC/6ID

High Efficiency Red

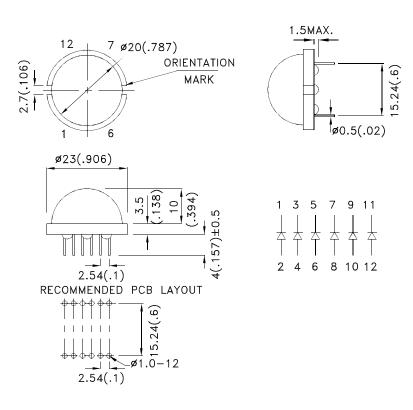
#### **Features**

- 12 pins.
- High luminous intensity.
- Low power consumption.
- Wide viewing angle.
- Categorized for luminous intensity.
- Excellent on / off contrast.
- Easy mounting on P.C. board or sockets.
- Solid state reliability.
- RoHS compliant.

#### Description

The High Efficiency Red source color devices are made with Gallium Arsenide Phosphide on Gallium Phosphide Orange Light Emitting Diode.

### **Package Dimensions**





- 1. All dimensions are in millimeters (inches).
- 2. Tolerance is  $\pm 0.25(0.01")$  unless otherwise noted.
- S. Lead spacing is measured where the leads emerge from the package.
   The specifications, characteristics and technical data described in the datasheet are subject to change without prior notice.

SPEC NO: DSAD0526 **REV NO: V.9 DATE: NOV/01/2010** PAGE: 1 OF 4 APPROVED: WYNEC **CHECKED: Allen Liu** DRAWN: D.M.Su ERP: 1338000039

# Kingbright

### **Selection Guide**

Part No.	Dice	Lens Type	lv (mcd) [2] @ 10mA		Viewing Angle [1]
		21	Min.	Тур.	201/2
DLC/6ID	High Efficiency Red (GaAsP/GaP)	RED DIFFUSED	20	49	120°

#### Notes:

- 1. θ1/2 is the angle from optical centerline where the luminous intensity is 1/2 the optical centerline value. 2. Luminous intensity/ luminous Flux: +/-15%.

### Electrical / Optical Characteristics at TA=25°C

Symbol	Parameter	Device	Тур.	Max.	Units	Test Conditions
λpeak	Peak Wavelength	High Efficiency Red	627		nm	IF=20mA
λD [1]	Dominant Wavelength	High Efficiency Red	625		nm	IF=20mA
Δλ1/2	Spectral Line Half-width	High Efficiency Red	45		nm	IF=20mA
С	Capacitance	High Efficiency Red	15		pF	VF=0V;f=1MHz
VF [2]	Forward Voltage	High Efficiency Red	2	2.5	V	IF=20mA
lR	Reverse Current	High Efficiency Red		10	uA	VR = 5V

- 1.Wavelength: +/-1nm. 2. Forward Voltage: +/-0.1V.

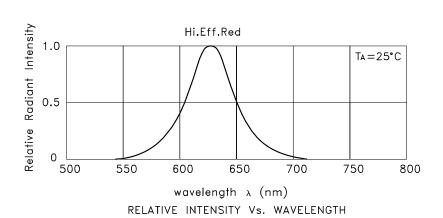
## Absolute Maximum Ratings at TA=25°C

Parameter	High Efficiency Red	Units	
Power dissipation	75	mW	
DC Forward Current	30	mA	
Peak Forward Current [1]	160	mA	
Reverse Voltage	5	V	
Operating/Storage Temperature	-40°C To +85°C		
Lead Solder Temperature [2]	260°C For 3-5 Seconds		

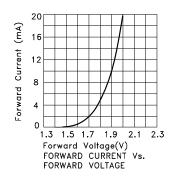
- 1. 1/10 Duty Cycle, 0.1ms Pulse Width.
   2. 2mm below package base.

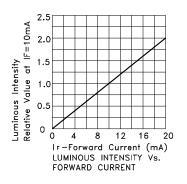
SPEC NO: DSAD0526 **REV NO: V.9 DATE: NOV/01/2010** PAGE: 2 OF 4 APPROVED: WYNEC **CHECKED: Allen Liu** DRAWN: D.M.Su ERP: 1338000039

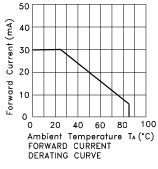
# **Kingbright**

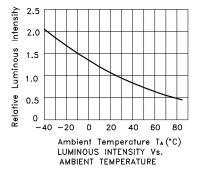


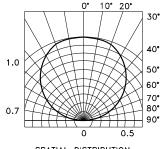
High Efficiency Red DLC/6ID









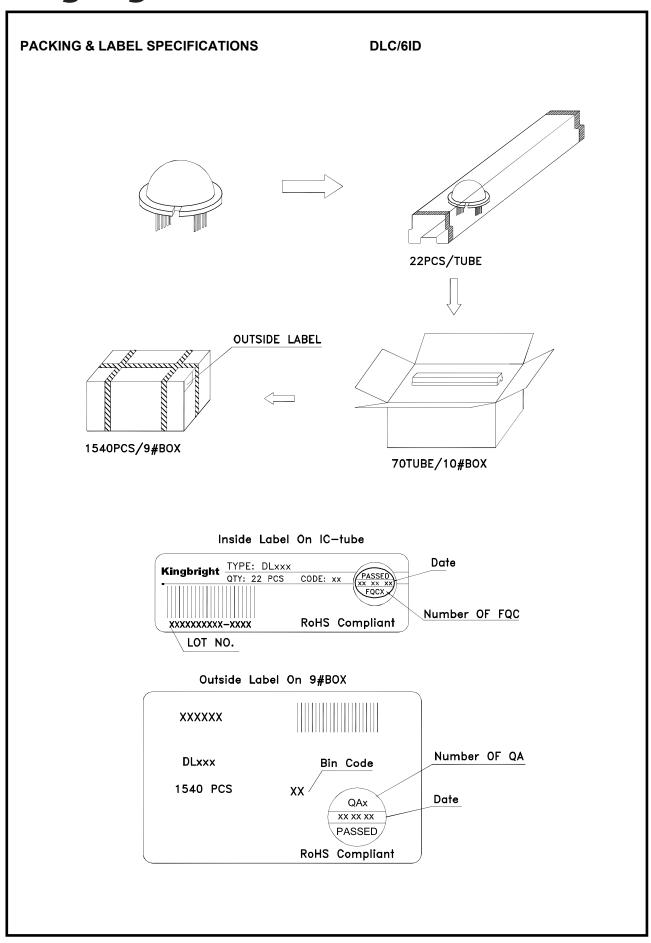


SPATIAL DISTRIBUTION

SPEC NO: DSAD0526 REV NO: V.9 DATE: NOV/01/2010 PAGE: 3 OF 4

APPROVED: WYNEC CHECKED: Allen Liu DRAWN: D.M.Su ERP: 1338000039

# **Kingbright**



SPEC NO: DSAD0526 APPROVED: WYNEC REV NO: V.9 CHECKED: Allen Liu DATE: NOV/01/2010 DRAWN: D.M.Su PAGE: 4 OF 4 ERP: 1338000039