

### 20mm BIG LAMP

Part Number: DLC/6SGD

Super Bright Green

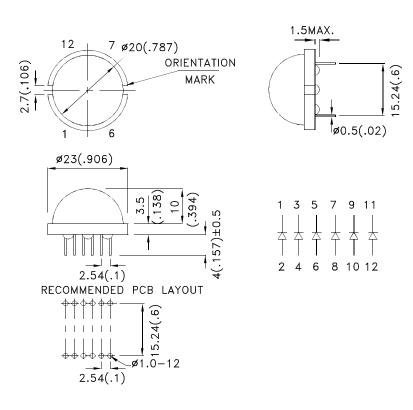
### **Features**

- 12 pins.
- High luminous intensity.
- Low power consumption.
- Wide viewing angle.
- Categorized for luminous intensity.
- Excellent on / off contrast.
- Easy mounting on P.C. board or sockets.
- Solid state reliability.
- RoHS compliant.

## Description

The Super Bright Green source color devices are made with Gallium Phosphide Green Light Emitting Diode.

# **Package Dimensions**





- 1. All dimensions are in millimeters (inches).
- 2. Tolerance is  $\pm 0.25(0.01")$  unless otherwise noted.
- Lead spacing is measured where the leads emerge from the package.
   The specifications, characteristics and technical data described in the datasheet are subject to change without prior notice.

SPEC NO: DSAD0529 **REV NO: V.9 DATE: NOV/01/2010** PAGE: 1 OF 4 APPROVED: WYNEC **CHECKED: Allen Liu** DRAWN: D.M.Su ERP: 1338000049

# Kingbright

# **Selection Guide**

Part No.	Dice	Lens Type	lv (mcd) [2] @ 20mA		Viewing Angle [1]
			Min.	Тур.	201/2
DLC/6SGD	Super Bright Green (GaP)	GREEN DIFFUSED	40	99	120°

- 1. 01/2 is the angle from optical centerline where the luminous intensity is 1/2 the optical centerline value. 2. Luminous intensity/ luminous Flux: +/-15%.

# Electrical / Optical Characteristics at TA=25°C

Symbol	Parameter	Device	Тур.	Max.	Units	Test Conditions
λpeak	Peak Wavelength	Super Bright Green	565		nm	IF=20mA
λD [1]	Dominant Wavelength	Super Bright Green	568		nm	IF=20mA
Δλ1/2	Spectral Line Half-width	Super Bright Green	30		nm	IF=20mA
С	Capacitance	Super Bright Green	15		pF	VF=0V;f=1MHz
VF [2]	Forward Voltage	Super Bright Green	2.2	2.5	V	IF=20mA
lR	Reverse Current	Super Bright Green		10	uA	VR = 5V

- 1.Wavelength: +/-1nm.
- 2. Forward Voltage: +/-0.1V.

# Absolute Maximum Ratings at TA=25°C

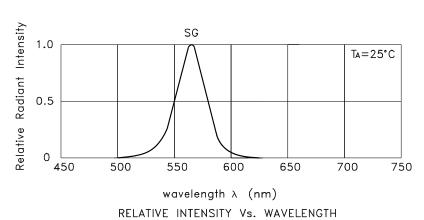
Aboolato maximum ratingo at 171 20 0					
Parameter	Super Bright Green	Units			
Power dissipation	62.5	mW			
DC Forward Current	25	mA			
Peak Forward Current [1]	140	mA			
Reverse Voltage	5	V			
Operating/Storage Temperature	-40°C To +85°C				
Lead Solder Temperature [2]	260°C For 3-5 Seconds				

## Notes:

- 1. 1/10 Duty Cycle, 0.1ms Pulse Width.
   2. 2mm below package base.

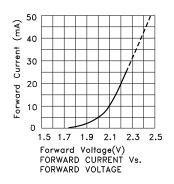
SPEC NO: DSAD0529 **REV NO: V.9** DATE: NOV/01/2010 PAGE: 2 OF 4 APPROVED: WYNEC **CHECKED: Allen Liu** DRAWN: D.M.Su ERP: 1338000049

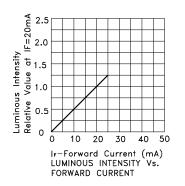
# **Kingbright**

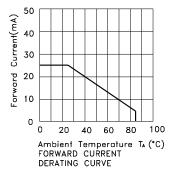


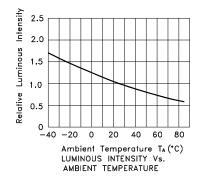
Super Bright Green

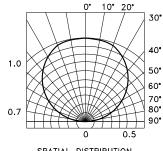
**DLC/6SGD** 









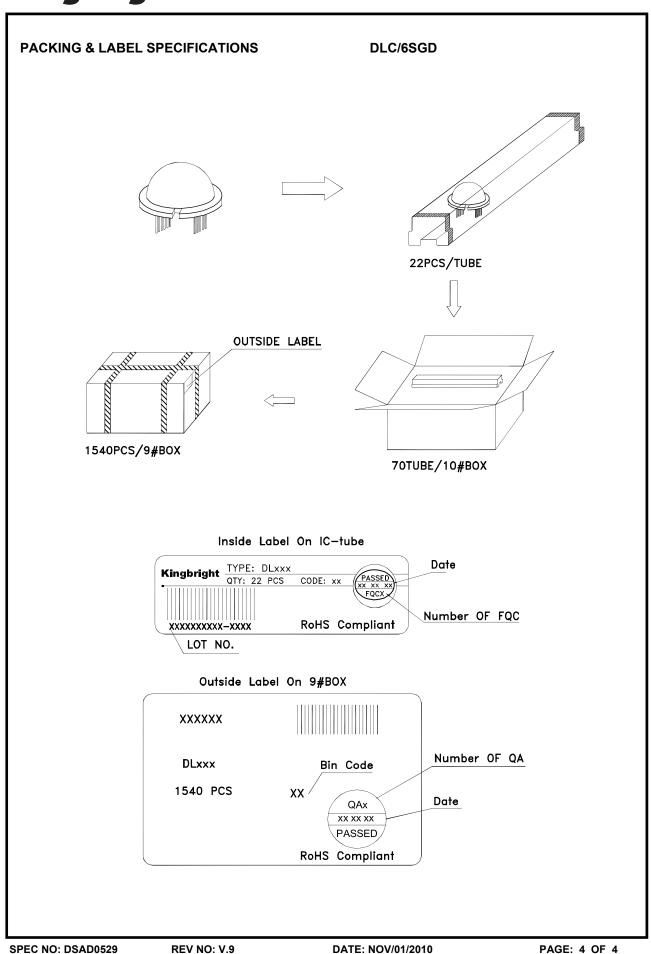


SPATIAL DISTRIBUTION

 SPEC NO: DSAD0529
 REV NO: V.9
 DATE: NOV/01/2010
 PAGE: 3 OF 4

 APPROVED: WYNEC
 CHECKED: Allen Liu
 DRAWN: D.M.Su
 ERP: 1338000049

# **Kingbright**



SPEC NO: DSAD0529
APPROVED: WYNEC

CHECKED: Allen Liu

DATE: NOV/01/2010 DRAWN: D.M.Su PAGE: 4 OF 4 ERP: 1338000049