



Micro Commercial Components 20736 Marilla Street Chatsworth CA 91311

Phone: (818) 701-4933 Fax: (818) 701-4939 BC556,B BC557,A,B,C BC558,B

Features

- Lead Free Finish/RoHS Compliant ("P" Suffix designates RoHS Compliant. See ordering information)
- 150°C Junction Temperature
- Through Hole Package
- Epoxy meets UL 94 V-0 flammability rating
- Moisure Sensitivity Level 1
- Marking:Type Number

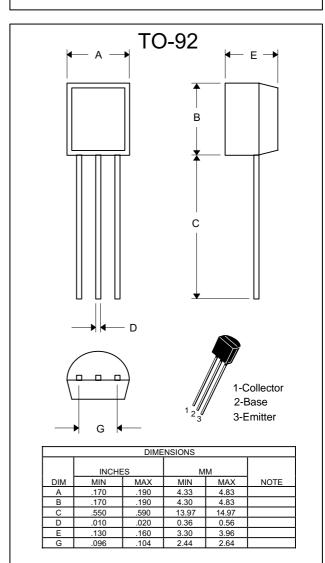
Mechanical Data

Case: TO-92, Molded PlasticPolarity: indicated as below.

Maximum Ratings @ 25°C Unless Otherwise Specified

Charateristic		Symbol	Value	Unit	
Collector-Emitter Voltage	BC556		-65		
	BC557	V_{CEO}	-4 5	V	
	BC558		-30		
Collector-Base Voltage	BC556		-80		
	BC557	V_{CBO}	-50	V	
	BC558		-30		
Emitter-Base Voltage		V_{EBO}	-5.0	V	
Collector Current(DC)		I _C	-100	mA	
Power Dissipation@T _A =25°C		D	625	mW	
		P_d	5.0	mW/°C	
Power Dissipation@T _C =25°C		P_d	1.5	W	
		' d	12	mW/°C	
Thermal Resistance, Junction to Ambient Air		$R_{ heta JA}$	200	°C/W	
Thermal Resistance, Junction to Case		$R_{ heta$ JC	83.3	°C/W	
Operating & Storage Temperature		T _j , T _{STG}	-55~150	°C	

PNP Silicon Amplifier Transistor 625mW



1 of 5 **Revision: A** 2011/01/01

BC556 thru BC558B



Micro Commercial Components

ELECTRICAL CHARACTERISTICS (T_A = 25°C unless otherwise noted)

Characteristic		Symbol	Min	Тур	Max	Unit
OFF CHARACTERISTICS						
Collector Cut-off Current (V _{CB} = -70 V, I _E = 0)		I _{CBO}	_	_	-100	nA
Collector-Emitter Breakdown Voltage (I _C = -2.0 mAdc, I _B = 0)	BC556 BC557 BC558	V(BR)CEO	-65 -45 -30	_ _	_ _ _	V
Collector-Base Breakdown Voltage (I _C = -100 μAdc)	BC556 BC557 BC558	V(BR)CBO	-80 -50 -30		_ _ _	V
Emitter-Base Breakdown Voltage ($I_E = -100 \mu Adc, I_C = 0$)	BC556 BC557 BC558	V(BR)EBO	-5.0 -5.0 -5.0	_ _ _	_ _ _	V
ON CHARACTERISTICS						
DC Current Gain $(I_C = -10 \ \mu Adc, \ V_{CE} = -5.0 \ V)$ $(I_C = -2.0 \ mAdc, \ V_{CE} = -5.0 \ V)$	BC557A BC556B/557B/558B BC557C BC556 BC557 BC558	hFE		90 150 270 — —		_
$(I_C = -100 \text{ mAdc}, V_{CE} = -5.0 \text{ V})$	BC557A BC556B/557B/558B BC557C BC557A BC556B/557B/558B BC557C		120 180 420 — — —	170 290 500 120 180 300	220 460 800 — — —	
Collector – Emitter Saturation Voltage (I _C = –100mAdc, I _B = –5.0 mAdc)		VCE(sat)	_		-0.3	V
Base-Emitter Saturation Voltage (I _C = -100 mAdc, I _B = -5.0mAdc)		V _{BE(sat)}	_	_	-1.0	V
Base–Emitter On Voltage ($I_C = -2.0 \text{ mAdc}$, $V_{CE} = -5.0 \text{ Vdc}$) ($I_C = -10 \text{ mAdc}$, $V_{CE} = -5.0 \text{ Vdc}$)		V _{BE} (on)	-0.55 	-0.62 -0.7	-0.7 -0.82	V
SMALL-SIGNAL CHARACTERISTICS		•		-	-	-
Current-Gain — Bandwidth Product ($I_C = -10 \text{ mA}, V_{CE} = -5.0 \text{ V}, f = 100 \text{ MHz}$)	BC556 BC557 BC558	fΤ	150 150 150	280 320 360	_ _ _	MHz
Output Capacitance (V _{CB} = -10 V, I _C = 0, f = 1.0 MHz)		C _{ob}	_	3.0	6.0	pF

BC556 thru BC558B



Micro Commercial Components

BC557/BC558

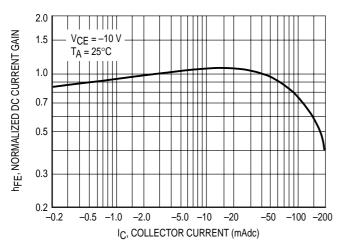


Figure 1. Normalized DC Current Gain

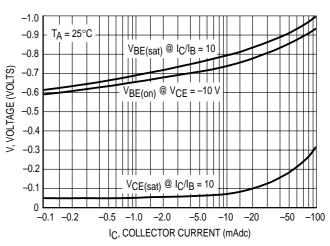


Figure 2. "Saturation" and "On" Voltages

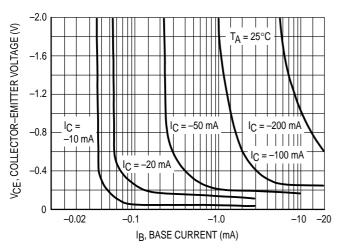


Figure 3. Collector Saturation Region

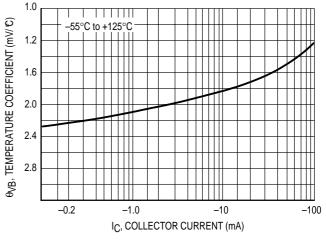


Figure 4. Base-Emitter Temperature Coefficient

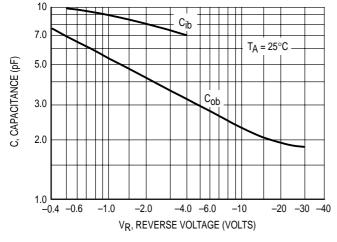


Figure 5. Capacitances



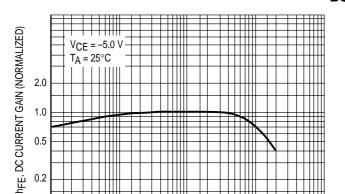
Figure 6. Current-Gain - Bandwidth Product

BC556 thru BC558B

-0.1 -0.2



Micro Commercial Components



I_C, COLLECTOR CURRENT (AMP)

Figure 7. DC Current Gain

-100 -200

-5.0 -10 -20

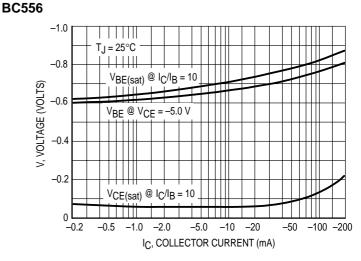


Figure 8. "On" Voltage

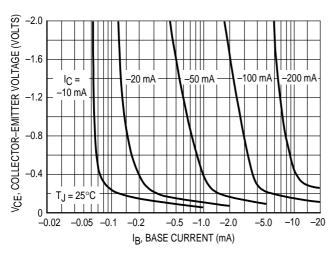


Figure 9. Collector Saturation Region

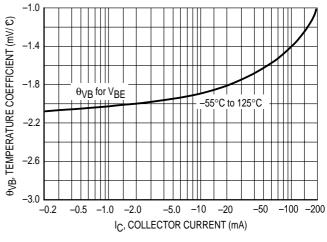


Figure 10. Base-Emitter Temperature Coefficient

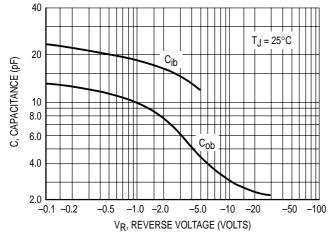


Figure 11. Capacitance

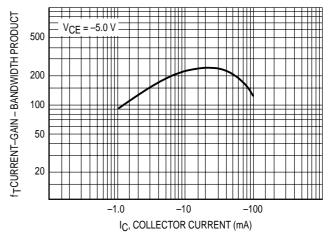


Figure 12. Current-Gain - Bandwidth Product



Micro Commercial Components

Ordering Information:

Device	Packing		
Part Number-AP	Ammo Packing: 2Kpcs/Ammo Box		
Part Number-BP	Bulk: 100Kpcs/Carton		

IMPORTANT NOTICE

Micro Commercial Components Corp. reserves the right to make changes without further notice to any product herein to make corrections, modifications, enhancements, improvements, or other changes. **Micro Commercial Components Corp.** does not assume any liability arising out of the application or use of any product described herein; neither does it convey any license under its patent rights, nor the rights of others. The user of products in such applications shall assume all risks of such use and will agree to hold **Micro Commercial Components Corp.** and all the companies whose products are represented on our website, harmless against all damages.

LIFE SUPPORT

MCC's products are not authorized for use as critical components in life support devices or systems without the express written approval of Micro Commercial Components Corporation.

CUSTOMER AWARENESS

Counterfeiting of semiconductor parts is a growing problem in the industry. Micro Commercial Components (MCC) is taking strong measures to protect ourselves and our customers from the proliferation of counterfeit parts. MCC strongly encourages customers to purchase MCC parts either directly from MCC or from Authorized MCC Distributors who are listed by country on our web page cited below. Products customers buy either from MCC directly or from Authorized MCC Distributors are genuine parts, have full traceability, meet MCC's quality standards for handling and storage. MCC will not provide any warranty coverage or other assistance for parts bought from Unauthorized Sources. MCC is committed to combat this global problem and encourage our customers to do their part in stopping this practice by buying direct or from authorized distributors.