

EH37 45

Series RoHS Compliant (Pb-free) 2.5V 4 Pad 3.2mm x 5mm Ceramic SMD LVCMOS Oscillator

Frequency Tolerance/Stability ±50ppm Maximum

Nominal Frequency 34.560MHz

> Pin 1 Connection Tri-State (High Impedance)

-34.560M

Duty Cycle

Operating Temperature Ran 0°C to +70°C

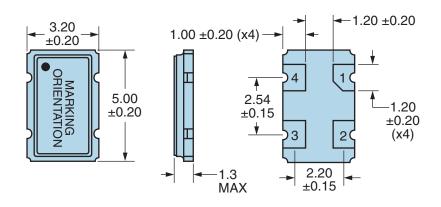
ige	50 ±10(%)

ΤS

ELECTRICAL SPECIFICATIONS Nominal Frequency 34.560MHz ±50ppm Maximum (Inclusive of all conditions: Calibration Tolerance at 25°C, Frequency Stability over the **Frequency Tolerance/Stability** Operating Temperature Range, Supply Voltage Change, Output Load Change, First Year Aging at 25°, 260°C Reflow, Shock, and Vibration) Aging at 25°C ±5ppm/Year Maximum **Operating Temperature Range** 0°C to +70°C Supply Voltage 2.5Vdc ±5% Input Current 7mA Maximum (No Load) Output Voltage Logic High (Voh) 90% of Vdd Minimum (IOH = -8mA) **Output Voltage Logic Low (Vol)** 10% of Vdd Maximum (IOL = +8mA) **Rise/Fall Time** 6nSec Maximum (Measured at 20% to 80% of waveform) **Duty Cycle** 50 ±10(%) (Measured at 50% of waveform) Load Drive Capability 15pF Maximum **Output Logic Type** CMOS **Pin 1 Connection** Tri-State (High Impedance) Tri-State Input Voltage (Vih and Vil) 90% of Vdd Minimum or No Connect to Enable Output, 10% of Vdd Maximum to Disable Output (High Impedance) Standby Current 10µA Maximum (Pin 1 = Ground) Absolute Clock Jitter ±100pSec Maximum Start Up Time 10mSec Maximum -55°C to +125°C Storage Temperature Range **ENVIRONMENTAL & MECHANICAL SPECIFICATIONS** MIL-STD-883 Method 3015 Class 1 HBM: 1500\/ ESD Susceptibility

MIL-STD-883, Method 3015, Class 1, HBM: 1500V
MIL-STD-883, Method 1014, Condition A
UL94-V0
MIL-STD-883, Method 1014, Condition C
MIL-STD-883, Method 2002, Condition B
MIL-STD-883, Method 1004
J-STD-020, MSL 1
MIL-STD-202, Method 210, Condition K
MIL-STD-202, Method 215
MIL-STD-883, Method 2003
MIL-STD-883, Method 1010, Condition B
MIL-STD-883, Method 2007, Condition A

MECHANICAL DIMENSIONS (all dimensions in millimeters)



PIN	CONNECTION
1	Tri-State
2	Case Ground
3	Output
4	Supply Voltage
LINE	MARKING
1	EPO
2	XXXXX XXXXX=Ecliptek Manufacturing Identifier

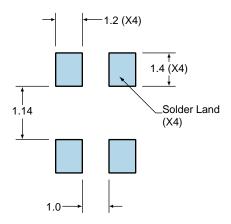
ORPORATION

ECL

K

Suggested Solder Pad Layout

All Dimensions in Millimeters



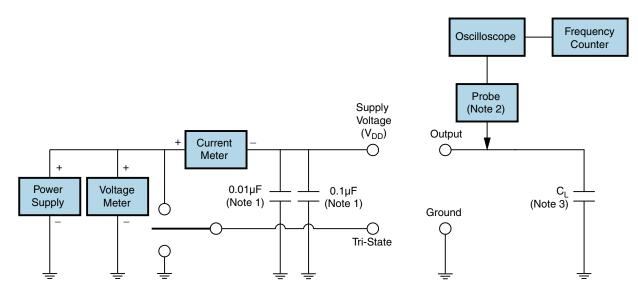
All Tolerances are ±0.1



OUTPUT WAVEFORM & TIMING DIAGRAM



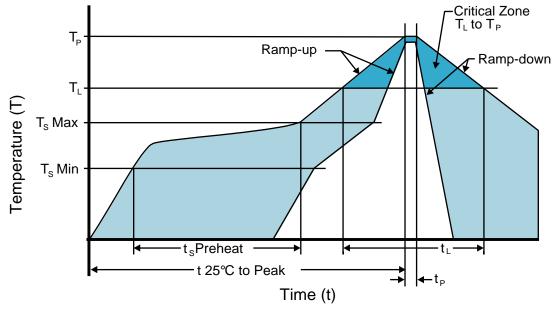
Test Circuit for CMOS Output



- Note 1: An external 0.01µF ceramic bypass capacitor in parallel with a 0.1µF high frequency ceramic bypass capacitor close (less than 2mm) to the package ground and supply voltage pin is required.
- Note 2: A low capacitance (<12pF), 10X attenuation factor, high impedance (>10Mohms), and high bandwidth (>300MHz) passive probe is recommended. Note 3: Capacitance value C_L includes sum of all probe and fixture capacitance.



Recommended Solder Reflow Methods



High Temperature Infrared/Convection

T _s MAX to T _L (Ramp-up Rate)	3°C/second Maximum
Preheat	
- Temperature Minimum (T _s MIN)	150°C
 Temperature Typical (T_s TYP) 	175°C
 Temperature Maximum (T_s MAX) 	200°C
- Time (t _s MIN)	60 - 180 Seconds
Ramp-up Rate (T⊾ to T _P)	3°C/second Maximum
Time Maintained Above:	
- Temperature (T∟)	217°C
- Time (t∟)	60 - 150 Seconds
Peak Temperature (T _P)	260°C Maximum for 10 Seconds Maximum
Target Peak Temperature (T _P Target)	250°C +0/-5°C
Time within 5°C of actual peak (t _p)	20 - 40 seconds
Ramp-down Rate	6°C/second Maximum
Time 25°C to Peak Temperature (t)	8 minutes Maximum
Moisture Sensitivity Level	Level 1

ECLIPTER CORPORATION

Recommended Solder Reflow Methods

EH3745TS-34.560M



Low Temperature Infrared/Convection 240°C

T _s MAX to T _L (Ramp-up Rate)	5°C/second Maximum
Preheat	
- Temperature Minimum (Ts MIN)	N/A
- Temperature Typical (T _s TYP)	150°C
- Temperature Maximum (T _s MAX)	N/A
- Time (t _s MIN)	60 - 120 Seconds
Ramp-up Rate (T _L to T _P)	5°C/second Maximum
Time Maintained Above:	
- Temperature (T∟)	150°C
- Time (t∟)	200 Seconds Maximum
Peak Temperature (T _P)	240°C Maximum
Target Peak Temperature (T _P Target)	240°C Maximum 1 Time / 230°C Maximum 2 Times
Time within 5°C of actual peak (t _p)	10 seconds Maximum 2 Times / 80 seconds Maximum 1 Time
Ramp-down Rate	5°C/second Maximum
Time 25°C to Peak Temperature (t)	N/A
Moisture Sensitivity Level	Level 1

Low Temperature Manual Soldering

185°C Maximum for 10 seconds Maximum, 2 times Maximum.

High Temperature Manual Soldering

260°C Maximum for 5 seconds Maximum, 2 times Maximum.