METAL SHELL RIGHT ANGLE FEMALE RECEPTACLES FOR PCB MOUNTING



LR49571 E60980

PHYSICAL PROPERTIES

INSULATION MATERIAL: Glass filled thermoplastic rated UL 94V-0 COLOR: Black CONTACTS: High strength copper alloy METAL SHELL: Steel, bright tin plate DURABILITY: Up to 500 insertions and withdrawals without degradation of performance, dependent upon contact plating thickness selected

ELECTRICAL PROPERTIES

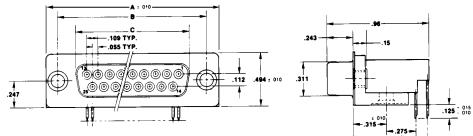
OPERATING VOLTAGE: 600 VDC (sea level) CURRENT RATING: 5 Amperes CONTACT RESISTANCE: 10 milliohms max. @ rated current INSULATION RESISTANCE: 5000 megohms minimum DIELECTRIC WITHSTANDING VOLTAGE: 1000 VAC minimum

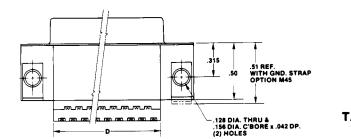
ENVIRONMENTAL PROPERTIES

TEMPERATURE RATING: -55°C TO 125°C

For grounding straps, see page 365

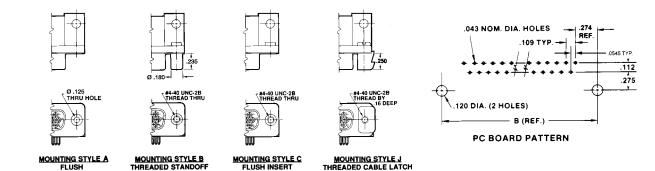








112



Ordering Information

NUMBER OF	CATALOG NUMBER BY MOUNTING STYLE BASIC CONNECTOR ROUND STANDOFF FLUSH INSERT LATCH W/STANDOFF				DIMENSIONS			
CONTACTS	BASIC CONNECTOR W/THRU HOLES	4-40 THREAD	4-40 THREAD	& 4-40 THREADED INSERT	А	В	С	D
9	H4R09RA29A	H4R09RA29B	H4R09RA29C	H4R09RA29J	1.224	.984	.646	.624
15	H4R15RA29A	H4R15RA29B	H4R15RA29C	H4R15RA29J	1.552	1.312	.974	.952
25	H4R25RA29A	H4R25RA29B	H4R25RA29C	H4R25RA29J	2.092	1.852	1.514	1.492
37	H4R37RA29A	H4R37RA29B	H4R37RA29C	H4R37RA29J	2.740	2.500	2.162	2.140
Add suffix S for metal snap latches and P for plastic. See page 386 for descriptions. Not available on basic connector.								

Thomas & Betts Electronics/OEM Division Tel: 901-252-5000 Fax: 901-252-1312

Dimensions shown are for reference only. Dimensions are in millimeters (inches).