

## 3.2X1.6mm SMD CHIP LED LAMP

Part Number: KPC-3216QBC-G



**ATTENTION** OBSERVE PRECAUTIONS FOR HANDLING **ELECTROSTATIC** DISCHARGE SENSITIVE **DEVICES** 

### **Features**

- 3.2X1.6mm SMT LED, 1.1mm thickness.
- Low power consumption.
- Wide viewing angle.
- Ideal for backlight and indicator.
- Various colors and lens types available.
- Package: 2000pcs / reel .
- Moisture sensitivity level : level 3.
- RoHS compliant.

## Description

The Blue source color devices are made with InGaN Light Emitting Diode.

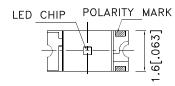
Blue

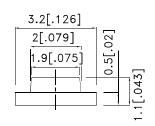
Static electricity and surge damage the LEDS.

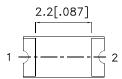
It is recommended to use a wrist band or anti-electrostatic glove when handling the LEDs.

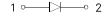
All devices, equipment and machinery must be electrically grounded.

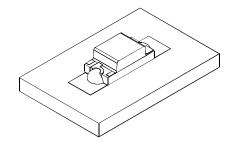
## **Package Dimensions**











- 1.All dimensions are in millimeters (inches).
- 2.Tolerance is ±0.2(0.008") unless otherwise noted.
- 3.The specifications, characteristics and technical data described in the datasheet are subject to change without prior notice.
  4.The device has a single mounting surface. The device must be mounted according to the specifications.





PAGE: 1 OF 5 SPEC NO: DSAJ9136 **REV NO: V.3** DATE: OCT/19/2010 APPROVED: WYNEC **CHECKED: Allen Liu** DRAWN: Y.F.Lv ERP: 1203010260

## **Selection Guide**

Part No.	Dice	Lens Type	lv (mcd) [2] @ 20mA		Viewing Angle [1]
		,	Min.	Тур.	201/2
KPC-3216QBC-G	Blue (InGaN)	Water Clear	100	160	120°

- 1. θ1/2 is the angle from optical centerline where the luminous intensity is 1/2 of the optical peak value. 2. Luminous intensity/ luminous Flux: +/-15%.

## Electrical / Optical Characteristics at TA=25°C

Symbol	Parameter	Device	Тур.	Max.	Units	Test Conditions
λpeak	Peak Wavelength	Blue	461		nm	IF=20mA
λD [1]	Dominant Wavelength	Blue	465		nm	IF=20mA
Δλ1/2	Spectral Line Half-width	Blue	25		nm	IF=20mA
С	Capacitance	Blue	100		pF	VF=0V;f=1MHz
VF [2]	Forward Voltage	Blue	3.3	4	V	IF=20mA
lR	Reverse Current	Blue		50	uA	V <sub>R</sub> =5V

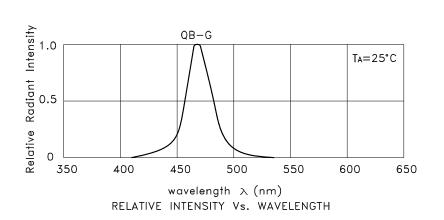
- 1.Wavelength: +/-1nm. 2. Forward Voltage: +/-0.1V.

## Absolute Maximum Ratings at TA=25°C

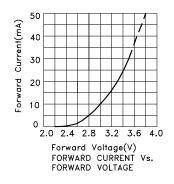
Parameter	Blue	Units	
Power dissipation	120	mW	
DC Forward Current	30	mA	
Peak Forward Current [1]	150	mA	
Reverse Voltage	5	V	
Operating Temperature	-40°C To +85°C		
Storage Temperature	-40°C To +85°C		

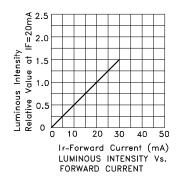
1. 1/10 Duty Cycle, 0.1ms Pulse Width.

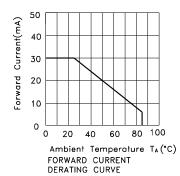
SPEC NO: DSAJ9136 **REV NO: V.3** DATE: OCT/19/2010 PAGE: 2 OF 5 APPROVED: WYNEC **CHECKED: Allen Liu** DRAWN: Y.F.Lv ERP: 1203010260

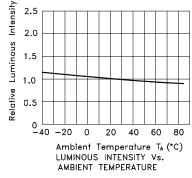


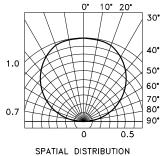
Blue KPC-3216QBC-G











 SPEC NO: DSAJ9136
 REV NO: V.3
 DATE: OCT/19/2010
 PAGE: 3 OF 5

 APPROVED: WYNEC
 CHECKED: Allen Liu
 DRAWN: Y.F.Lv
 ERP: 1203010260

### KPC-3216QBC-G

Reflow soldering is recommended and the soldering profile is shown below. Other soldering methods are not recommended as they might cause damage to the product.

Reflow Soldering Profile For Lead-free SMT Process.




- NOTES:

  1.We recommend the reflow temperature 245°C(+/-5°C). The maximum soldering temperature should be limited to 260°C.

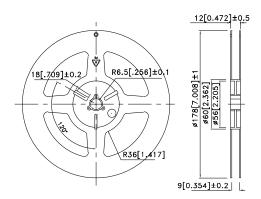
  2.Don't cause stress to the epoxy resin while it is exposed to high temperature.

  3.Number of reflow process shall be 2 times or less.

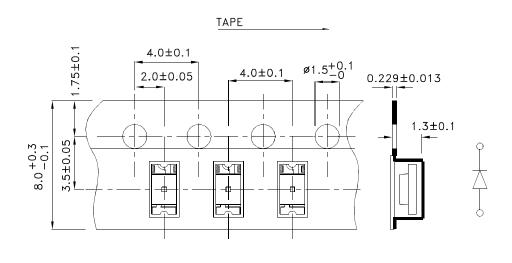
## **Recommended Soldering Pattern** (Units: mm; Tolerance: ± 0.1)



## **Reel Dimension**



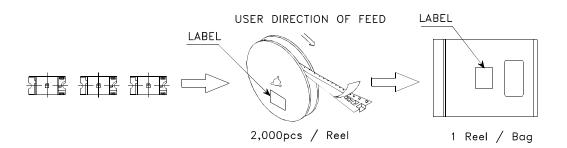
**Tape Dimensions** (Units: mm)

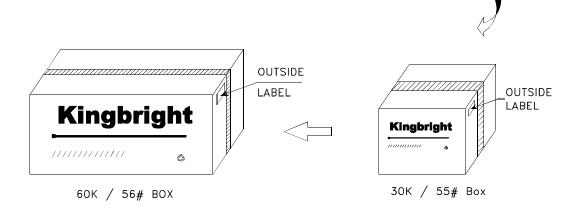


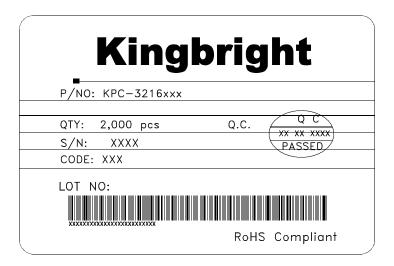
SPEC NO: DSAJ9136 **REV NO: V.3 DATE: OCT/19/2010** PAGE: 4 OF 5 APPROVED: WYNEC **CHECKED: Allen Liu** DRAWN: Y.F.Lv ERP: 1203010260

## **PACKING & LABEL SPECIFICATIONS**

## KPC-3216QBC-G







SPEC NO: DSAJ9136 APPROVED: WYNEC

**REV NO: V.3 CHECKED: Allen Liu**  **DATE: OCT/19/2010** DRAWN: Y.F.Lv

PAGE: 5 OF 5 ERP: 1203010260