


REVISION D


FIG. 3

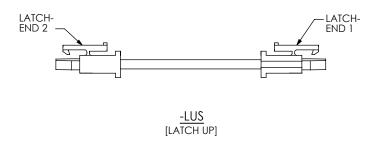
PMSS-05-22-XX-XX.X-D-LUS SHOWN
[DIFFERENT AS SHOWN, OTHERWISE SAME AS FIG. 1]

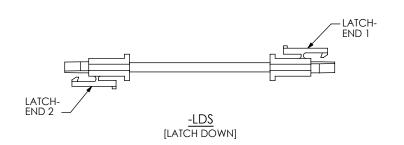
FIG. 4

PMSS-05-22-XX-XX.XX-D-LDS SHOWN
[DIFFERENT AS SHOWN, OTHERWISE SAME AS FIG. 1]









PMSS color coded wire sequence										
	color									
	brown	red	orange	yellow	green	blue	violet	gray	white	black
pin#	1	2	3	4	5	6	7	8	9	10

PROPRIETARY NOTE

THIS DOCUMENT CONTAINS INFORMATION CONFIDENTIAL AND PROPRIETARY TO SAMTEC, INC. AND SHALL NOT BE REPRODUCED OR TRANSFERRED TO OTHER DOCUMENTS OR DISCLOSED TO OTHERS OR USED FOR ANY PURPOSE OTHER THAN THAT WHICH IT WAS OBTAINED WITHOUT THE EXPRESSED WRITTEN CONSENT OF SAMTEC, INC.

DO NOT SCALE DRAWING

SHEET SCALE: 0.875:1



520 PARK EAST BLVD, NEW ALBANY, IN 47150 PHONE: 812-944-6733 FAX: 812-948-5047 e-Mail: info@SAMTEC.com code: 55322

DESCRIPTION

.165[4.19] SOCKET DISCREET CABLE ASSEMBLY

WG. NO.

PMSS-XX-XXXX-XX-XXXX-X-XXXX
BY: DEAN P 04/14/2005 SHEET 2 OF 2