EVERLIGHT ELECTRONICS CO.,LTD.

EVERLIGHT EVE Technical Data Sheet High Power LED – 1W

EHP-AX08S/SUG01-P01/J4K2

Features

- Feature of the device: small package with high efficiency
- View angle: 170°.
- High light flux output: more than 53 Im @ 350mA.
- ESD protection.
- Soldering methods: Hot bar soldering.
- Grouping parameter: total luminous flux, dominant wavelength.
- Optical efficiency: 40 lm/W.
- Thermal resistance (junction to lead): 15 K/W.
- The product itself will remain within RoHS compliant version.

Applications

- TFT LCD display backlight
- Decorative and entertainment illumination
- Signal and symbol luminaries for orientation marker lights (e.g. steps, exit ways, etc.)
- Exterior and interior automotive illumination

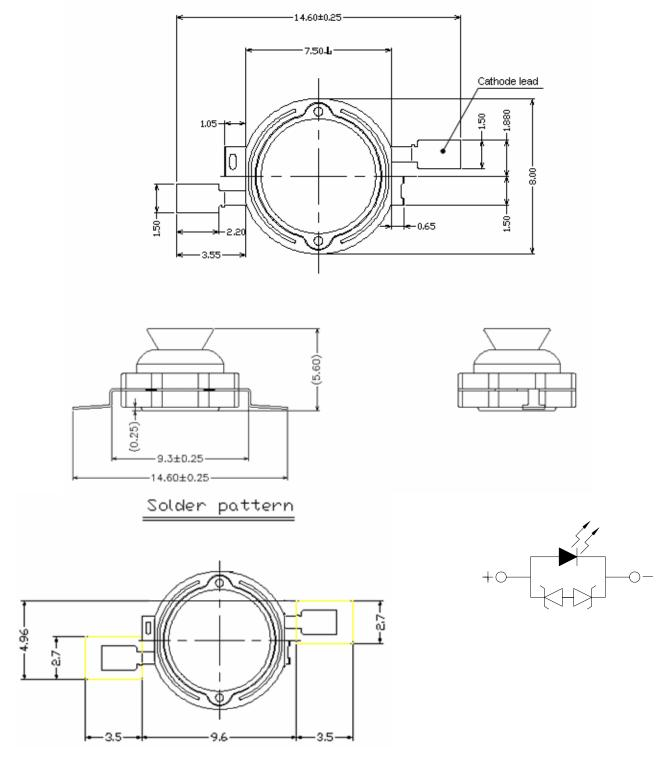
Materials

Items	Description	
Housing black body	Heat resistant polymer	
Encapsulating Resin	Silicone resin	
Lens	Heat resistant clear polymer	
Electrodes	Ag plating copper alloy	
Die attach	Silver paste	
Chip	InGaN	





Dimensions



Notes: 1. Dimensions are in millimeters 2. Tolerances unless dimensions ±0.25mm

Everlight Electronics Co., Ltd. Device No. : DSE-8S1-X04

http://www.everlight.com Prepared date: Apr 16, 2007

Rev.1.0 Prepared by: Anita Chen EVERLIGHT

EHP-AX08S/SUG01-P01/J4K2

Maximum Ratings (T Ambient=25°C)

Parameter	Symbol	Rating	Unit
Operating Temperature	T _{opr}	-40 ~ +100	°C
Storage Temperature	T _{stg}	-40 ~ +100	°C
Junction temperature	Tj	125	°C
Forward Current	I _F	500	mA
Power Dissipation	P _d	2.0	w
Junction to heat-sink thermal resistance	R _{th}	15	K/W
Viewing Angle ₍₁₎	θ _{peak}	80	deg

Electro-Optical Characteristics (*T*_{Ambient}=25°C)

Parameter	Bin	Symbol	Min	Тур.	Мах	Unit	Condition
Luminous Flux ₍₂₎	J4	${oldsymbol{arPhi}}_{ m v}$	39		45	Im	I _F =350mA
	J5		45		52		
	K1		52		60		
	K2		60		70		
Forward Voltage ₍₃₎	V2	V _F	3.25		3.55	v	
	V3		3.55		3.85		
	V4		3.85		4.15		
Wavelength ₍₄₎	C6	λ _d	515		520	nm	
	G1		520		525		
	G2		525		530		
	G3		530		535		

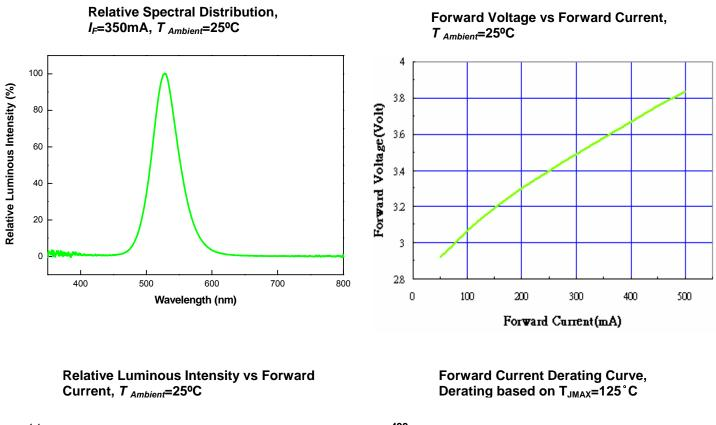
Note. 1. θ_{peak} is the off axis angle from lamp centerline where the luminous intensity reaches the peak value.

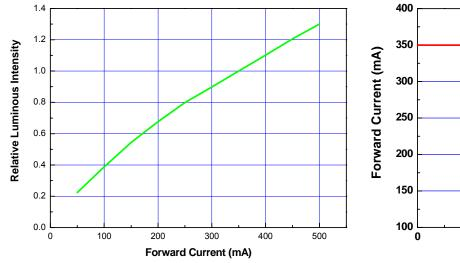
- 2. Luminous flux measurement tolerance : ±10%
- 3. Forward Voltage measurement tolerance : ±0.1V
- 4. Wavelength measurement tolerance : ±1nm

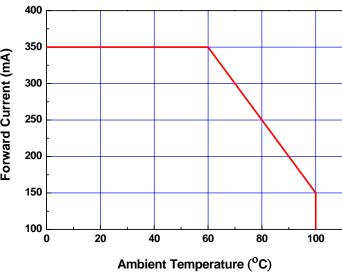
VERLIGHT EVERLIGHT ELECTRONICS CO., LTD.

EHP-AX08S/SUG01-P01/J4K2

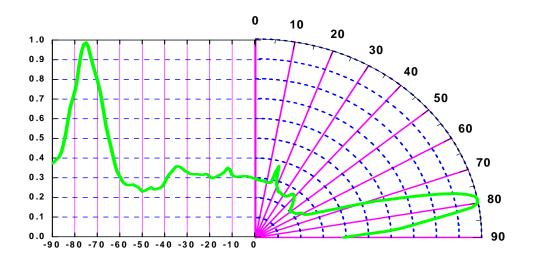
Typical Electro-Optical Characteristics Curves







Typical Representative Spatial Radiation Pattern



EVERLIGHT EVERLIGHT ELECTRONICS CO., LTD.

EHP-AX08S/SUG01-P01/J4K2

Label explanation

- **CPN: Customer's Production Number**
- P/N : Production Number
- QTY: Packing Quantity
- CAT: Ranks
- **HUE: Dominant Wavelength**
- **REF: Reference**
- LOT No: Lot Number
- **MADE IN TAIWAN: Production Place**



2. Inner Carton

EVERLIGHT

/N: XXXXXXXXXXX

NO: XXXXXXXXX

MADE IN TAIWAN

RoHS

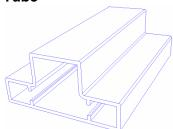
CAT: Bin lm HUE: REF:

CPN

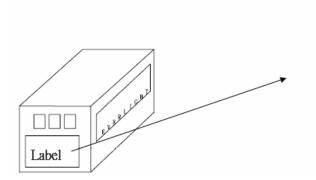
LOT

Tube Packing Specifications

1. Tube



3. Outside Carton



Packing Quantity

- 1. 60 Pcs / Per Tube
- 2. 20 Tubes / Inner Carton
- 3. 12 Inner Cartons / Outside Carton

Reliability Test Items and Results

Stress Test	Stress Condition	Stress Duration	
Solderability	Tsol=230℃, 5sec	1 times	
Resistance to Solder Heat	Tsol=260℃, 10sec, 6min	3 times	
Thermal Shock	H:+110℃ 20min. '∫ 10sec. 'L:- 40℃ 20min.	500 Cycles	
Temperature Cycle	H: + 100℃ 30min. '∫ 5min. 'L: - 40℃ 30min.	1000 Cycles	
High Temperature/Humidity Reverse Bias	Ta=85℃,RH=85%	1000hours	
High Temperature/Humidity Operation	Ta=85℃,RH=60%, IF=225mA	1000hours	
High Temperature Storage	Ta=110℃	1000hours	
Low Temperature Storage	Ta=-40 ℃	1000hours	
Intermittent operational Life	Ta=25℃, IF=1000mA 30mS on/ 2500mS off	1000hours	
High Temperature Operation Life #1	Ta=55℃, IF=350mA	1000hours	
High Temperature Operation Life #2	Ta=85℃, IF=225mA	1000hours	
High Temperature Operation Life #3	Ta=100℃, IF=150mA	1000hours	
Low Temperature Operation Life	Ta=-40℃, IF=350mA	1000hours	
Power Temperature Cycle	H:+85℃ 15min. '∫ 5min. 'L:— 40℃ 15min. IF=225mA,2min on/off	1000cycles	
ESD Human Body Model	2000V, Interval:0.5sec	3 times	
ESD Machine Model	200V, Interval:0.5sec	3 times	

*Im: BRIGHTNESS ATTENUATE DIFFERENCE(1000hrs) < 50%

*VF: FORWARD VOLTAGE DIFFERENCE < 20%

Everlight Electronics Co., Ltd. Device No. : DSE-8S1-X04

http://www.everlight.com Prepared date: Apr 16, 2007

Rev.1.0 Prepared by: Anita Chen

Precautions For Use

1. Over-current-proof

Though EHP-A08 has conducted ESD protection mechanism, customer must not use the device in reverse and should apply resistors for extra protection. Otherwise slight voltage shift may cause enormous current change and burn out failure would happen.

2. Storage

- i. Do not open moisture proof bag before the products are ready to use.
- ii. Before opening the package, the LEDs should be kept at 30° C or less and 90%RH or less.
- iii. The LEDs should be used within a year.
- iv. After opening the package, the LEDs should be kept at 30° C or less and 70%RH or less.
- v. The LEDs should be used within 168 hours (7 days) after opening the package.
- vi. If the moisture absorbent material (silicone gel) has faded away or the LEDs have exceeded the storage time, baking treatment should be performed using the following conditions.
- vii. Pre-curing treatment : $60\pm5^{\circ}$ C for 24 hours.

3. Thermal Management

 For maintaining the high flux output and achieving reliability, EHP-A08 series LED package should be mounted on a metal core printed circuit board (MCPCB) with proper thermal connection to dissipate approximately 1W of thermal energy under 350mA operation.

MCPCB structure



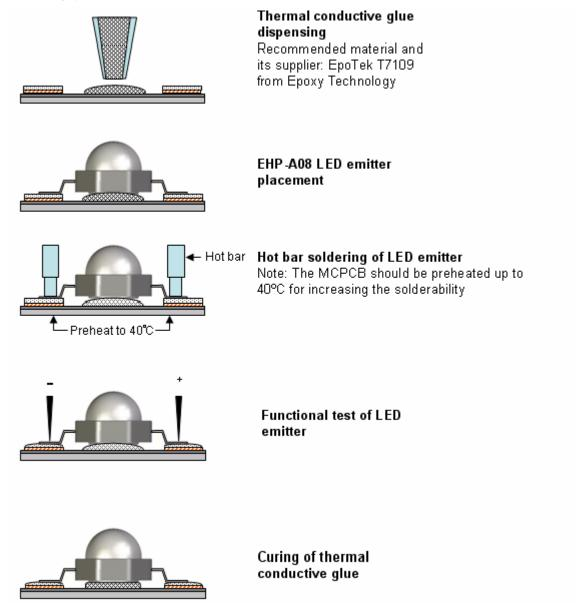
Kavano Industrial Co., Ltd.

- TT Electronics
- Special thermal designs are also recommended to take in outer heat sink design, such as FR4
 PCB on Aluminum with thermal vias or FPC on Aluminum with thermal conductive adhesive, etc.
- iii. Sufficient thermal management must be conducted, or the die junction temperature will be over the limit under large electronic driving and LED lifetime will decrease critically.

EVERLIGHT

EHP-AX08S/SUG01-P01/J4K2

4. Assembly process flow



Handling Indications : Do not handle the EHP-A08 by the lens at any time during the assembly process. This can cause damage to the optical surfaces or may dislocate the lens if excessive force is applied.

5. Soldering Iron

- i. For prototype builds or small series production runs it is possible to place and solder the LED by hand.
- Dispensing thermal conductive glue or grease on the substrates and follow its curing spec. Press LED housing to closely connect LED and substrate.

EVERLIGHT

EHP-AX08S/SUG01-P01/J4K2

- iii. It is recommended to hand solder the leads with a solder tip temperature of 280°C for less than 3 seconds within once in less than the soldering iron capacity 25W. Leave two seconds and more intervals, and do soldering of each terminal.
- iv. Be careful because the damage of the product is often started at the time of the hand solder.