TOSHIBA LED Lamps

TLRH1106(T11), TLRMH1106(T11), TLSH1106(T11), TLOH1106(T11), TLYH1106(T11), TLGH1106(T11)

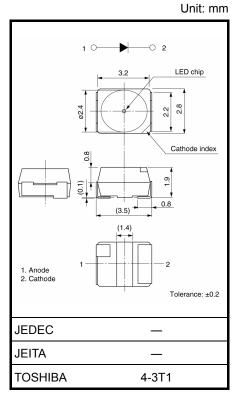
Panel Circuit Indicator

- Surface-mount devices
- $3.2 (L) \times 2.8 (W) \times 1.9 (H) mm$
- Flat-top type
- InGaAℓP LEDs
- High luminous intensity
- Low drive current, high-intensity light emission
- Colors: red, orange, yellow, green
- Pb-free reflow soldering is possible
- Applications: automotive use,

message signboards, backlighting etc.

• Standard embossed tape packing: T11 (2000/reel)

8-mm tape reel



Weight: 0.035 g (typ.)

Color and Material

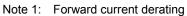
| Product Name | Color | Material |
|--------------|--------|----------|
| TLRH1106 | Red | |
| TLRMH1106 | Red | |
| TLSH1106 | Red | InGaAlP |
| TLOH1106 | Orange | IIIGaAtF |
| TLYH1106 | Yellow | |
| TLGH1106 | Green | |

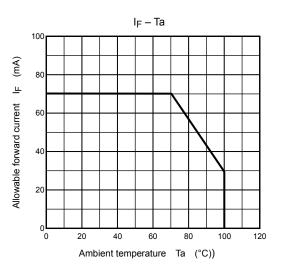
Absolute Maximum Ratings (Ta = 25°C)

| Product Name | Forward Current I _F (mA) Please see Note 1 | Reverse Voltage V _R (V) | Power Dissipation P _D (mW) | Operation Temperature T _{opr} (°C) | Storage Temperature T _{stg} (°C) |
|--------------|---|---------------------------------------|---------------------------------------|---|---|
| TLRH1106 | | | | | |
| TLRMH1106 | | | | | |
| TLSH1106 | 70 | 4 | 175 | -40~100 | -40~100 |
| TLOH1106 | 70 | + | 175 | -40* 100 | -40*100 |
| TLYH1106 | | | | | |
| TLGH1106 | | | | | |

Note: Using continuously under heavy loads (e.g. the application of high temperature/current/voltage and the significant change in temperature, etc.) may cause this product to decrease in the reliability significantly even if the operating conditions (i.e. operating temperature/current/voltage, etc.) are within the absolute maximum ratings.

Please design the appropriate reliability upon reviewing the Toshiba Semiconductor Reliability Handbook ("Handling Precautions"/"Derating Concept and Methods") and individual reliability data (i.e. reliability test report and estimated failure rate, etc).





Electrical Characteristics (Ta = 25°C)

| Product Name | F | Forward \ | /oltage V | F | Reverse Current I _R | |
|--------------|-----|-----------|-----------|----------------|-----------------------------------|----|
| | Min | Тур. | Max | ١ _F | Max | VR |
| TLRH1106 | 1.8 | 2.1 | 2.5 | | | |
| TLRMH1106 | 1.8 | 2.1 | 2.5 | 50 | 10 | 4 |
| TLSH1106 | 1.8 | 2.2 | 2.5 | | | |
| TLOH1106 | 1.8 | 2.2 | 2.5 | | | |
| TLYH1106 | 1.8 | 2.2 | 2.5 | | | |
| TLGH1106 | 1.8 | 2.2 | 2.5 | | | |
| Unit | | V | | mA | μA | V |

| Product Name | Luminous Intensity IV | | | | Available Iv rank |
|----------------|-----------------------|------|------|----------------|-------------------|
| Flouder Marile | Min | Тур. | Max | ١ _F | Please see Note 2 |
| TLRH1106 | 160 | 380 | 800 | 50 | SA / TA / UA |
| TLRMH1106 | 160 | 380 | 800 | 50 | SA / TA / UA |
| TLSH1106 | 250 | 500 | 1250 | 50 | TA / UA / VA |
| TLOH1106 | 250 | 600 | 1250 | 50 | TA / UA / VA |
| TLYH1106 | 250 | 450 | 1250 | 50 | TA / UA / VA |
| TLGH1106 | 100 | 200 | 500 | 50 | RA / SA / TA |
| Unit | mcd | mcd | mcd | mA | |

Optical Characteristics–1 (Ta = 25°C)

Note 2: The specification on the above table is used for lv classification of LEDs in Toshiba facility. Each reel includes the same rank LEDs. Let the delivery ratio of each rank be unquestioned.

| Rank | Luminous Intensity I_V | | | |
|------|--------------------------|------|--|--|
| rank | Min | Max | | |
| RA | 100 | 200 | | |
| SA | 160 | 320 | | |
| TA | 250 | 500 | | |
| UA | 400 | 800 | | |
| VA | 630 | 1250 | | |
| Unit | mcd | mcd | | |

Optical Characteristics-2 (Ta = 25°C)

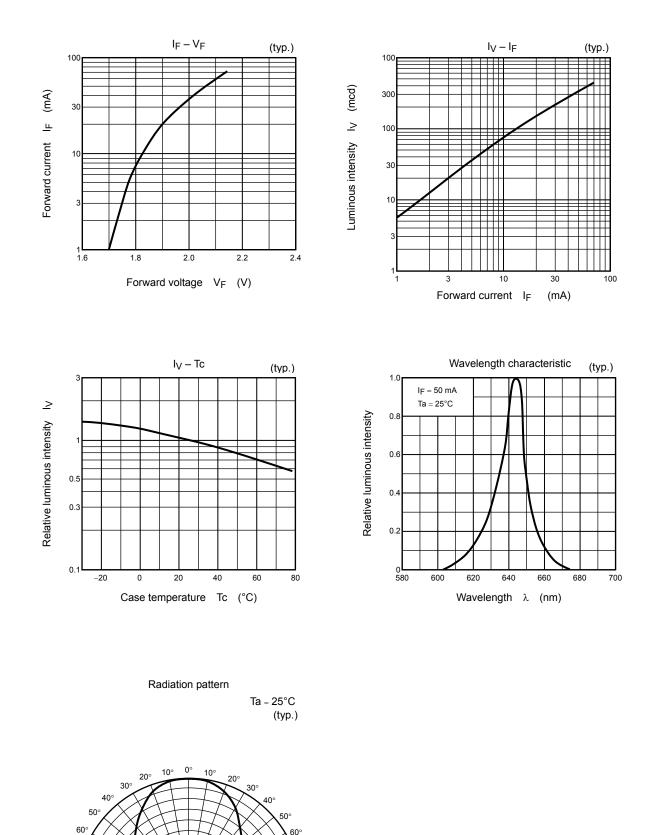
| | Emission Spectrum | | | | | | | |
|--------------|-------------------|-----------------------|-----|------|-----------------------------------|------|-------------------|----|
| Product Name | | ak Emiss avelength | | Δλ | Dominant Wavelength λ_{d} | | ength λ_d | ١F |
| | Min | Тур. | Max | Тур. | Min | Тур. | Max | .1 |
| TLRH1106 | _ | 644 | | 18 | 624 | 630 | 638 | |
| TLRMH1106 | | 636 | | 17 | 620 | 626 | 634 | |
| TLSH1106 | — | 623 | — | 17 | 607 | 613 | 621 | 50 |
| TLOH1106 | _ | 612 | _ | 15 | 599 | 605 | 613 | 50 |
| TLYH1106 | _ | 590 | _ | 15 | 581 | 587 | 595 | |
| TLGH1106 | _ | 574 | _ | 11 | 565 | 571 | 576 | |
| Unit | | nm | | nm | | nm | | mA |

The cautions

- This visible LED lamp also emits some IR light If a photodetector is located near the LED lamp, please ensure that it will not be affected by the IR light.
- This product is designed as a general display light source usage, and it has applied the measurement standard that matched with the sensitivity of human's eyes. Therefore, it is not intended for usage of functional application (ex. Light source for sensor, optical communication and etc) except general display light source.

70° 80° 90°

TLRH1106



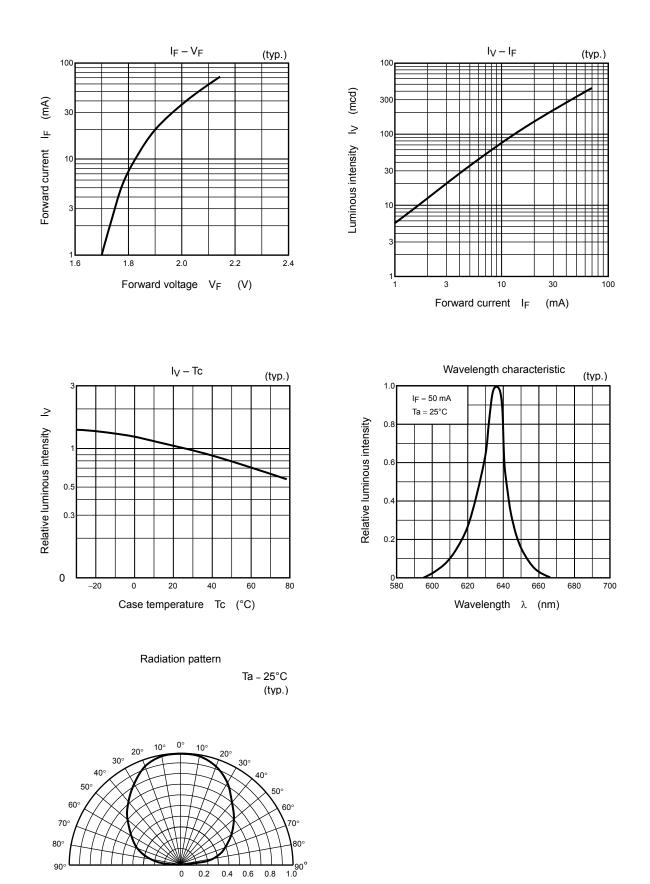
1.0

0.2 0.4 0.6 0.8

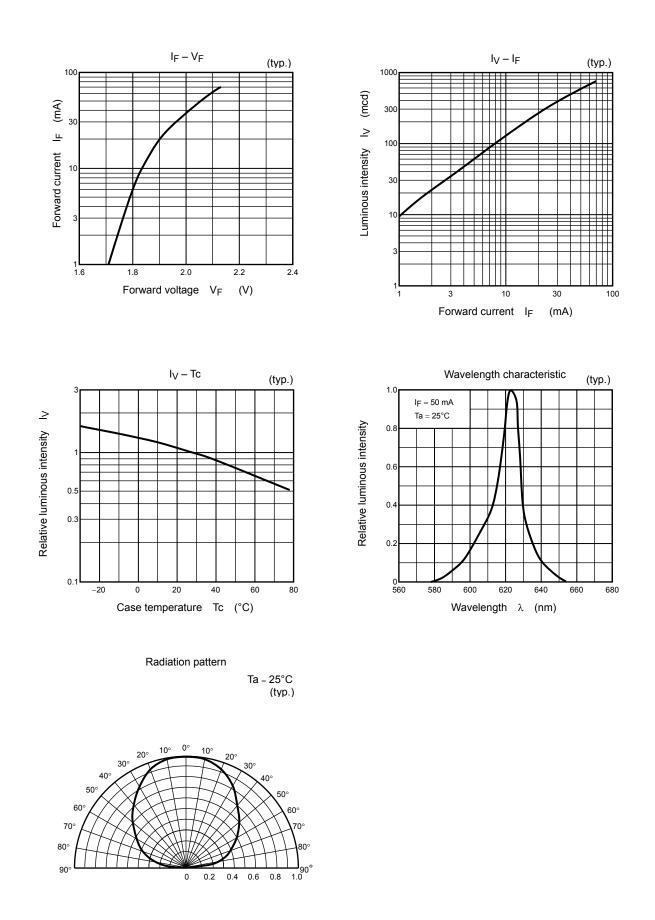
0

TOSHIBA

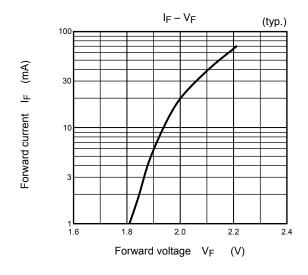
TLRMH1106

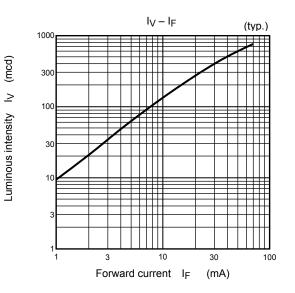


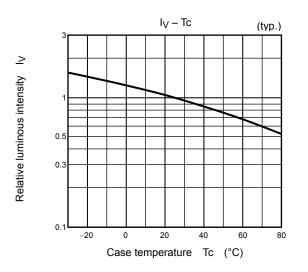
TLSH1106

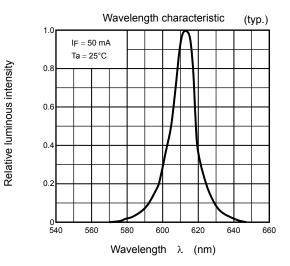


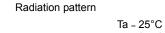
TLOH1106



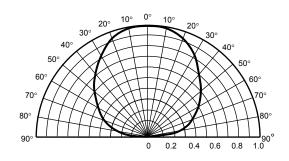








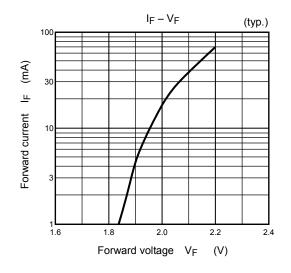
(typ.)

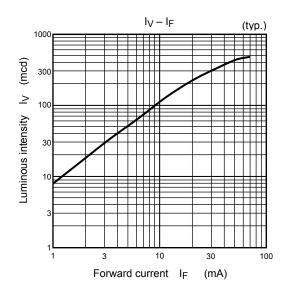


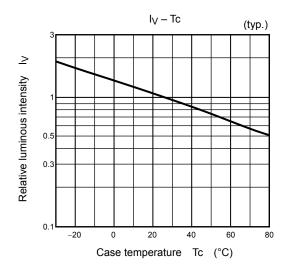
TL(RH,RMH,SH,OH,YH,GH)1106(T11)

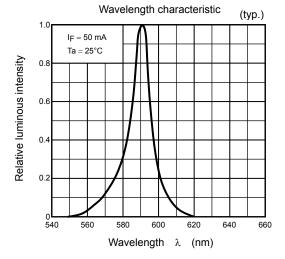
TLYH1106

TOSHIBA



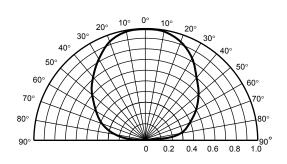






Radiation pattern

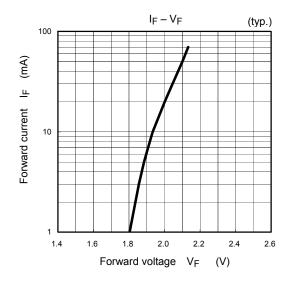


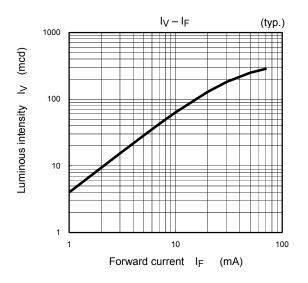


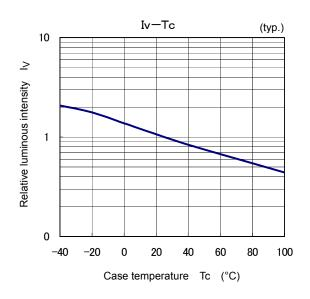
TL(RH,RMH,SH,OH,YH,GH)1106(T11)

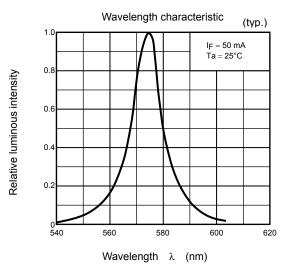
TLGH1106

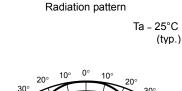
TOSHIBA

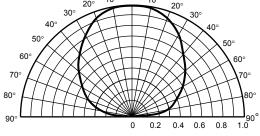












Packaging

These LED devices are packed in an aluminum envelope with a silica gel and a moisture indicator to avoid moisture absorption. The optical characteristics of the devices may be affected by exposure to moisture in the air before soldering and they should therefore be stored under the following conditions:

- This moisture proof bag may be stored unopened within 12 months at the following conditions. Temperature: 5°C~30°C Humidity: 90% (max)
- 2. After opening the moisture proof bag, the devices should be assembled within 168 hours in an environment of 5°C to 30°C/60% RH or below.
- 3. If upon opening, the moisture indicator card shows humidity 30% or above (Color of indication changes to pink) or the expiration date has passed, the devices should be baked in taping with reel. After baking, use the baked devices within 72 hours, but perform baking only once. Baking conditions: 60±5°C, for 12 to 24 hours.
- Expiration date: 12 months from sealing date, which is imprinted on the same side as this label affixed.4. Repeated baking can cause the peeling strength of the taping to change, then leads to trouble in mounting. Furthermore, prevent the devices from being destructed against static electricity for baking of it.
- If the packing material of laminate would be broken, the hermeticity would deteriorate. Therefore, do not throw or drop the packed devices.

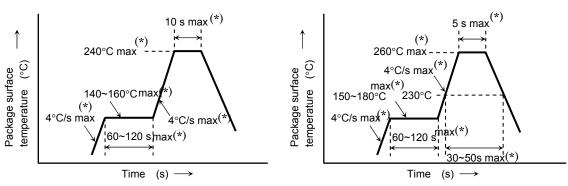
Mounting Method

Soldering

• Reflow soldering (example)

Temperature profile for Pb soldering (example)

Temperature profile for Pb-free soldering (example)



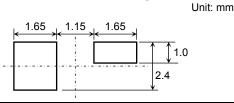
- The products are evaluated using above reflow soldering conditions. No additional test is performed exceed the condition (i.e. the condition more than (*)MAX values) as a evaluation. Please perform reflow soldering under the above conditions.
- Please perform the first reflow soldering with reference to the above temperature profile and within 168 h of opening the package.
- Second reflow soldering

In case of second reflow soldering should be performed within 168 h of the first reflow under the above conditions.

Storage conditions before the second reflow soldering: 30°C, 60% RH (max)

- Make any necessary soldering corrections manually.
 - (only once at each soldering point) Soldering iron: 25 W Temperature : 300°C or less
 - Time : within 3 s
- If the products need to be performed by other soldering method (ex. wave soldering), please contact Toshiba sales representative.

Recommended soldering pattern



Recommended Cu area: Anode terminal 24mm² min Cathode terminal 24mm² min



Cleaning

When cleaning is required after soldering, Toshiba recommends the following cleaning solvents. It is confirmed that these solvents have no effect on semiconductor devices in our dipping test (under the recommended conditions). In selecting the one for your actual usage, please perform sufficient review on washing condition, using condition and etc.

| ASAHI CLEAN AK-225AES KAO CLEAN TROUGH 750H PINE ALPHA ST-100S | : (made by ASAHI GLASS) : (made by KAO) : (made by ARAKAWA CHEMICAL) |
|--|--|
| TOSHIBA TECHNOCARE | : (made by GE TOSHIBA SILICONES) |
| (FRW-17, FRW-1, FRV-100) | |

Precautions when Mounting

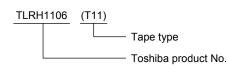
Do not apply force to the plastic part of the LED under high-temperature conditions. To avoid damaging the LED plastic, do not apply friction using a hard material. When installing the PCB in a product, ensure that the device does not come into contact with other cmponents.

Tape Specifications

1. Product number format

The type of package used for shipment is denoted by a symbol suffix after the product number. The method of classification is as below. (this method, however does not apply to products whose electrical characteristics differ from standard Toshiba specifications)

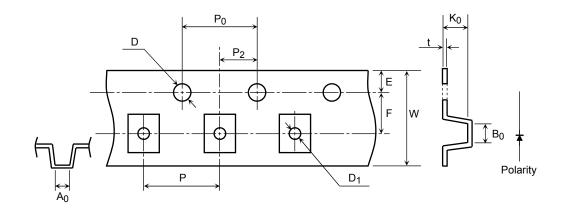
- (1) Tape Type: T14 (4-mm pitch)
- (2) Example



2. Tape dimensions

| Symbol | Dimension | Tolerance |
|----------------|-----------|-----------|
| D | 1.5 | +0.1/-0 |
| Е | 1.75 | ±0.1 |
| P ₀ | 4.0 | ±0.1 |
| t | 0.3 | ±0.05 |
| F | 3.5 | ±0.05 |
| D ₁ | 1.5 | ±0.1 |

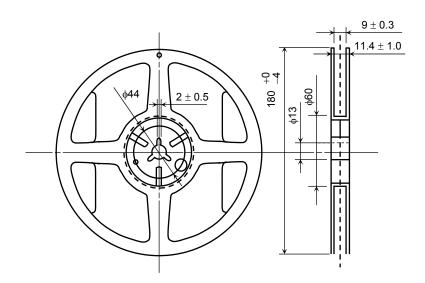
| | | Unit: mm |
|----------------|-----------|-----------|
| Symbol | Dimension | Tolerance |
| P ₂ | 2.0 | ±0.05 |
| W | 8.0 | ±0.3 |
| Р | 4.0 | ±0.1 |
| A ₀ | 2.9 | ±0.1 |
| B ₀ | 3.7 | ±0.1 |
| K ₀ | 2.3 | ±0.1 |



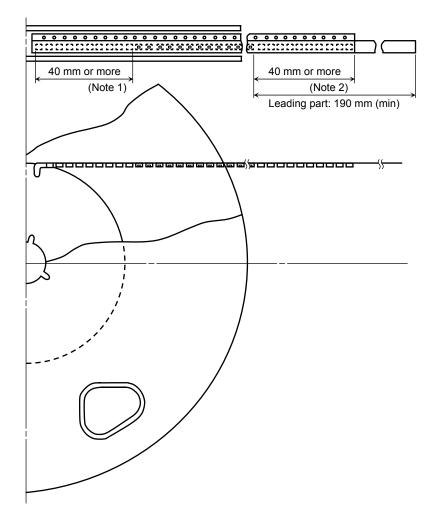
TOSHIBA

3. Reel dimensions

Unit: mm



4. Leader and trailer sections of tape



Note1: Empty trailer section Note2: Empty leader section

5. Packing form

(1) Packing quantity

| Reel | 2,000 pcs |
|--------|------------|
| Carton | 10,000 pcs |

(2) Packing form: Each reel is sealed in an aluminum pack with silica gel.

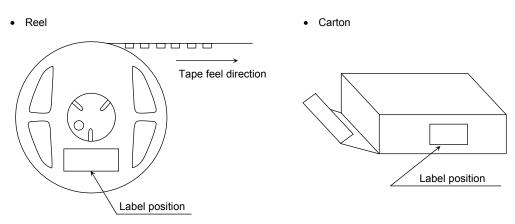
6. Label format

(1) Example: TLRH1106 (T11)

| P/N: | | | | TOSHIBA |
|--------|---------------------------------|---------|-----------|---------|
| TYPE | TLRH1106 | | | |
| ADDC | (T11) | Q'TY | 2,000 pcs | |
| | ber Key code for TSB SYMBOL) | 32C | 2000 | |
| Use ur | nder 5-30degC/60%RH wi | thin 16 | 8h | TC. |

| | SEAL DATE: |
|-----------------------|--------------------|
| [[G]]/RoHS COMPATIBLE | DIFFUSED IN ***** |
| *Y3804xxxxxxxxxxxxxx | ASSEMBLED IN ***** |
| | |
| | |
| | |

(2) Label location



• The aluminum package in which the reel is supplied also has the label attached to center of one side.

RESTRICTIONS ON PRODUCT USE

20070701-EN

- The information contained herein is subject to change without notice.
- TOSHIBA is continually working to improve the quality and reliability of its products. Nevertheless, semiconductor devices in general can malfunction or fail due to their inherent electrical sensitivity and vulnerability to physical stress. It is the responsibility of the buyer, when utilizing TOSHIBA products, to comply with the standards of safety in making a safe design for the entire system, and to avoid situations in which a malfunction or failure of such TOSHIBA products could cause loss of human life, bodily injury or damage to property.
 In developing your designs, please ensure that TOSHIBA products are used within specified operating ranges as set forth in the most recent TOSHIBA products specifications. Also, please keep in mind the precautions and conditions set forth in the "Handling Guide for Semiconductor Devices," or "TOSHIBA Semiconductor Reliability Handbook" etc.
- The TOSHIBA products listed in this document are intended for usage in general electronics applications (computer, personal equipment, office equipment, measuring equipment, industrial robotics, domestic appliances, etc.).These TOSHIBA products are neither intended nor warranted for usage in equipment that requires extraordinarily high quality and/or reliability or a malfunction or failure of which may cause loss of human life or bodily injury ("Unintended Usage"). Unintended Usage include atomic energy control instruments, airplane or spaceship instruments, transportation instruments, traffic signal instruments, combustion control instruments, medical instruments, all types of safety devices, etc.. Unintended Usage of TOSHIBA products listed in his document shall be made at the customer's own risk.
- The products described in this document shall not be used or embedded to any downstream products of which manufacture, use and/or sale are prohibited under any applicable laws and regulations.
- The information contained herein is presented only as a guide for the applications of our products. No responsibility is assumed by TOSHIBA for any infringements of patents or other rights of the third parties which may result from its use. No license is granted by implication or otherwise under any patents or other rights of TOSHIBA or the third parties.
- GaAs(Gallium Arsenide) is used in this product. The dust or vapor is harmful to the human body. Do not break, cut, crush or dissolve chemically.
- Please contact your sales representative for product-by-product details in this document regarding RoHS compatibility. Please use these products in this document in compliance with all applicable laws and regulations that regulate the inclusion or use of controlled substances. Toshiba assumes no liability for damage or losses occurring as a result of noncompliance with applicable laws and regulations.