

REVISION U

| -29 TABLE 3 S-S, SL-SL | | | | | | | | |
|------------------------|--------------------|--------------------|--------|--|--|--|--|--|
| PIN OUT | | | | | | | | |
| J1 PIN POSITION | WIRE LABEL | J2 PIN POSITION | | | | | | |
| 1 | TMDS DATA 2+ | 1 | _ | | | | | |
| 2 | TMDS DATA 2 SHIELD | 2 | PAIR | | | | | |
| 3 | TMDS DATA 2 - | 3 | ΡŹ | | | | | |
| 4 | TMDS DATA 1+ | 4 | 2 | | | | | |
| 5 | TMDS DATA 1 SHIELD | 5 | PAIR | | | | | |
| 6 | TMDS DATA 1 - | 6 | | | | | | |
| 7 | TMDS DATA 0 + | 7 | PAIR 3 | | | | | |
| 8 | TMDS DATA 0 SHIELD | 8 | IR. | | | | | |
| 9 | TMDS DATA 0 - | 9 | | | | | | |
| 10 | TMDS CLOCK + | 10 | R 4 | | | | | |
| 11 | TMDS CLOCK SHIELD | 11 | I.R | | | | | |
| 12 | TMDS CLOCK - | 12 | PA | | | | | |
| 13 | TMDS DATA 5+ | 13 | 2 | | | | | |
| 14 | TMDS DATA 5 SHIELD | 14 | PAIR | | | | | |
| 15 | TMDS DATA 5- | 15 | | | | | | |
| 16 | TMDS DATA 4+ | 16 | 9 | | | | | |
| 17 | TMDS DATA 4 SHIELD | 17 | PAIR | | | | | |
| 18 | TMDS DATA 4- | 18 | | | | | | |
| 19 | TMDS DATA 3+ | 19 | ^ | | | | | |
| 20 | TMDS DATA 3 SHIELD | 20 | PAIR | | | | | |
| 21 | TMDS DATA 3- | 21 | | | | | | |
| 22 | CEC | 22 | ┙ | | | | | |
| 23 | RESERVED | 23 | Д | | | | | |
| 24 | RESERVED | 24 | ₾ | | | | | |
| 25 | SCL | 25 | ω | | | | | |
| 26 | SDA | 26 | ¥ | | | | | |
| 27 | DDC/CEC GROUND | 27 | PAI | | | | | |
| 28 | + 5V POWER | 28 | Д | | | | | |
| 29 | HOT PLUG DETECT | 29 | 凸 | | | | | |
| SHELL | BRAIDED CABLE | SHELL | | | | | | |

| -19 | TABLE 4 S-S, S | L-SL | |
|--------------------|--------------------|--------------------|----------|
| | PIN OUT | | |
| J1 PIN POSITION | WIRE LABEL | J2 PIN POSITION | |
| 1 | TMDS DATA 2 + | 1 | - |
| 2 | TMDS DATA 2 SHIELD | 2 | PAIR |
| 3 | TMDS DATA 2 - | 3 | <u>/</u> |
| 4 | TMDS DATA 1 + | 4 | 2 |
| 5 | TMDS DATA 1 SHIELD | 5 | PAIR |
| 6 | TMDS DATA 1 - | 6 | _ |
| 7 | TMDS DATA 0 + | 7 | PAIR 3 |
| 8 | TMDS DATA 0 SHIELD | 8 | 岩 |
| 9 | TMDS DATA 0 - | 9 | ď |
| 10 | TMDS CLOCK + | 10 | 4 |
| 11 | TMDS CLOCK SHIELD | 11 | PAIR 4 |
| 12 | TMDS CLOCK - | 12 | /d |
| 13 | CEC | 13 | Д |
| 14 | RESERVED | 14 | △ |
| 15 | SCL | 15 | 2 |
| 16 | SDA | 16 | PR |
| 17 | DDC/CEC GROUND | 17 | △ |
| 18 | +5V POWER | 18 | 凸 |
| 19 | HOT PLUG DETECT | 19 | Ъ |
| SHELL | BRAIDED CABLE | SHELL | |

| -19 TABLE 5 M-S | | | | | | | | |
|--------------------|--|-------|--------|--|--|--|--|--|
| PIN OUT | | | | | | | | |
| J1 PIN POSITION | \\\\\\\\\\\\\\\\\\\\\\\\\\\\\\\\\\\\\\ | | | | | | | |
| 1 | TMDS DATA 2 SHIELD | 2 | 1 | | | | | |
| 2 | TMDS DATA 2 + | 1 | PAIR | | | | | |
| 3 | TMDS DATA 2 - | 3 | | | | | | |
| 4 | TMDS DATA 1 SHIELD | 5 | 2 | | | | | |
| 5 | TMDS DATA 1 + | 4 | PAIR | | | | | |
| 6 | TMDS DATA 1 - | 6 | | | | | | |
| 7 | TMDS DATA 0 SHIELD | 8 | 3 | | | | | |
| 8 | TMDS DATA 0 + | 7 | PAIR | | | | | |
| 9 | TMDS DATA 0 - | 9 | b/ | | | | | |
| 10 | TMDS CLOCK SHIELD | 11 | 4 | | | | | |
| 11 | TMDS CLOCK + | 10 | PAIR 4 | | | | | |
| 12 | TMDS CLOCK - | 12 | Ь/ | | | | | |
| 13 | DDC/CEC/ GROUND | 17 | Ь | | | | | |
| 14 | CEC | 13 | Ь | | | | | |
| 15 | SCL | 15 | 5 2 | | | | | |
| 16 | SDA | 16 | PR | | | | | |
| 17 | RESERVED | 14 | Р | | | | | |
| 18 | +5V POWER | 18 | Ь | | | | | |
| 19 | HOT PLUG DETECT | 19 | Ь | | | | | |
| SHELL | BRAIDED CABLE | SHELL | | | | | | |

PROPRIETARY NOTE

THIS DOCUMENT CONTAINS INFORMATION CONFIDENTIAL AND PROPRIETARY 10 SAMTEC, INC. AND SHALL NOT BE REPRODUCED OR TRANSFERRED TO OTHER DOCUMENTS OR DISCLOSED TO OTHERS THAN USED FOR ANY PURPOSE OTHER THAN THAT WHICH IT WAS OBTAINED WITHOUT THE EXPRESSED WRITTEN CONSENT OF SAMTEC, INC.

DO NOT SCALE DRAWING

SHEET SCALE: 1:1



520 PARK EAST BLVD, NEW ALBANY, IN 47150 PHONE: 812-944-6733 FAX: 812-948-5047 e-Mail info@SAMTEC.com code 55322

DESCRIPTION:

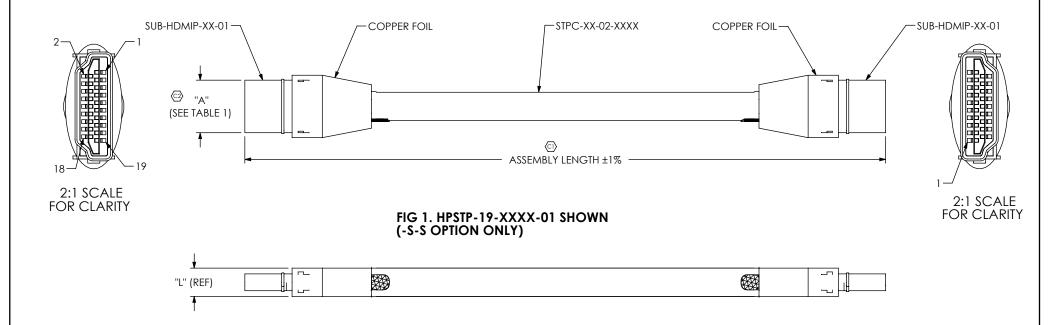
HDMI SHIELDED TWISTED PAIR CABLE ASSY

DWG NO

HPSTP-XX-XXXX-XX-XX

BY: John Riley 2/23/2006 SHEET 3 OF 7





| TABLE 2 | | | | | | | | | | | | |
|----------------------------------|-------|---------|-------|---------|-------|---------|-------|---------|------|---------|------|---------|
| POSITIONS "G" "H" "J" "K" "L" "M | | | | | | | | Л" | | | | |
| -19 | 16.71 | [0.658] | 11.50 | [0.453] | 13.00 | [0.512] | 21.20 | [0.835] | 7.70 | [0.303] | 1.53 | [0.060] |
| -19-L | 16.71 | [0.658] | 11.50 | [0.453] | 13.00 | [0.512] | 21.20 | [0.835] | 7.70 | [0.303] | 1.53 | [0.060] |
| -29 | 23.40 | [0.921] | 15.80 | [0.622] | 20.00 | [0.787] | 27.50 | [1.083] | 9.25 | [0.364] | 2.15 | [0.085] |

PROPRIETARY NOTE

THIS DOCUMENT CONTAINS INFORMATION CONFIDENTIAL AND PROPRIETARY 10 SAMTEC, INC. AND SHALL NOT BE REPRODUCED OR TRANSFERRED TO OTHER DOCUMENTS OR DISCLOSED TO OTHERS OR USED FOR ANY PURPOSE OTHER THAN THAT WHICH IT WAS OBTAINED WITHOUT THE EXPRESSED WRITTEN CONSENT OF SAMTEC, INC.

DO NOT SCALE DRAWING

SHEET SCALE: 1:1



520 PARK EAST BLVD, NEW ALBANY, IN 47150 PHONE: 812-944-6733 FAX: 812-948-5047 e-Mail info@SAMTEC.com code 55322

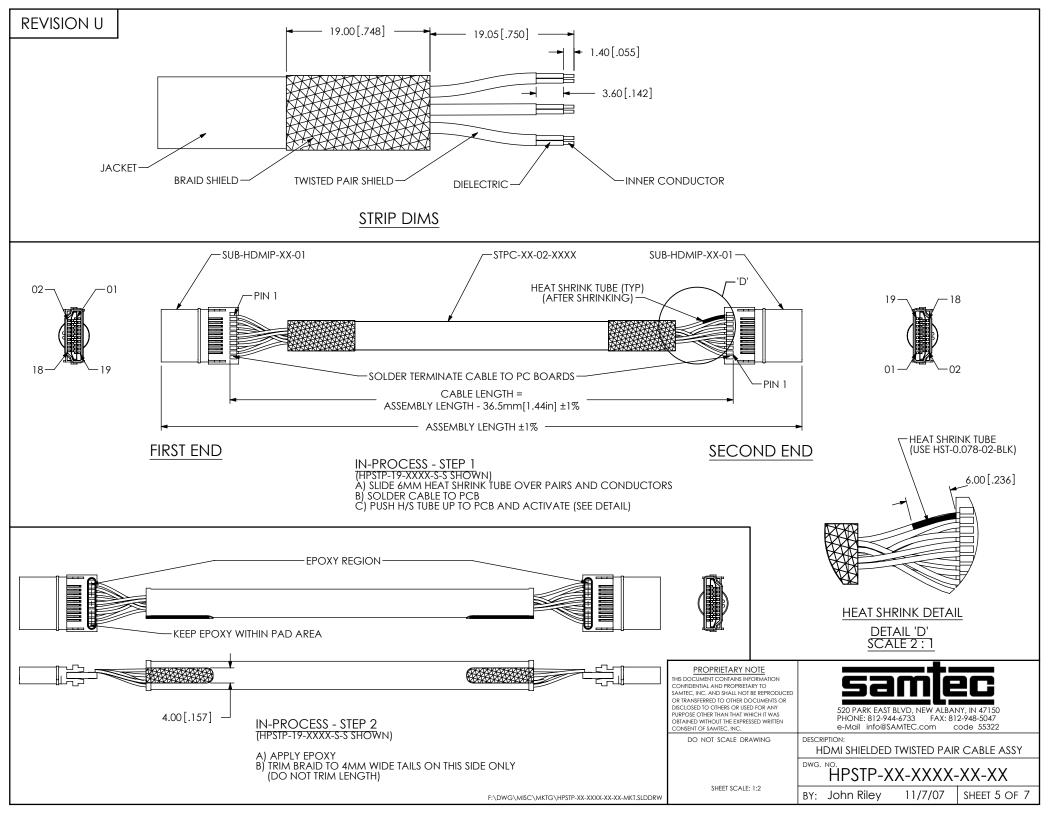
DESCRIPTION:

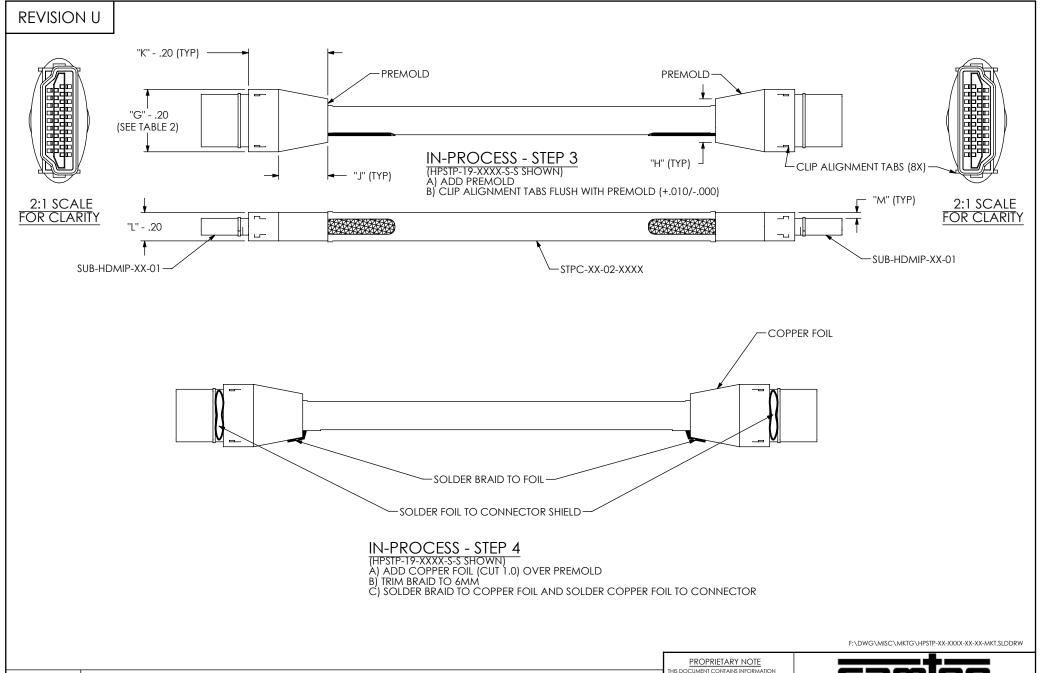
HDMI SHIELDED TWISTED PAIR CABLE ASSY

HPSTP-XX-XXXX-XX-XX

BY: John Riley 2/23/2006 SHEET 4 OF 7

F:\DWG\MISC\MKTG\HPSTP-XX-XXXX-XX-MKT.SLDDRW





| No OF POSITIONS (S=SIGNAL, G=GROUND, P=POWER) | | | | | | | | PROPRIETARY NOTE THIS DOCUMENT CONTAINS INFORMATION CONFIDENTIAL AND PROPRIETARY TO SAMTEC, INC. AND SHALL NOT BE REPRODUCED OR TRANSFERRED TO OTHER DOCUMENTS OR DISCLOSED TO OTHERS OR USED FOR ANY | <u>samtec</u> | |
|---|---------------------|---------------------|---------------------|--|---------------------------|------------------------|----------|--|---|--|
| -19 | PAIR 1 | PAIR 2 | PAIR 3 | PAIR 4 | PAIR 5 15 16 17 18 | 19 | | | PURPOSE OTHER THAN THAT WHICH IT WAS OBTAINED WITHOUT THE EXPRESSED WRITTEN CONSENT OF SAMTEC, INC. | 520 PARK EAST BLVD, NEW ALBANY, IN 47150 PHONE: 812-944-6733 FAX: 812-948-5047 e-Mail info@SAMTEC.com code 55322 |
| | S G S | S G S | S G S | S G S P P | S S G P | Р | | DAID 0 | DO NOT SCALE DRAWING | DESCRIPTION: HDMI SHIELDED TWISTED PAIR CABLE ASSY |
| -29 | PAIR 1 1 2 3 | PAIR 2 4 5 6 | PAIR 3 7 8 9 | PAIR 4 PAIR 10 11 12 13 14 | | PAIR 7 19 20 21 | 22 23 24 | PAIR 8 25 26 27 28 29 | | DWG, NO. HPSTP-XX-XXXX-XX-XX |
| | S G S | S G S | S G S | S G S S G | S S G S | SGS | P P P | S S P P P | SHEET SCALE: 1:2 | BY: John Riley 2/23/2006 SHEET 6 OF 7 |

