

SMT Power Inductors – DO3340 Series



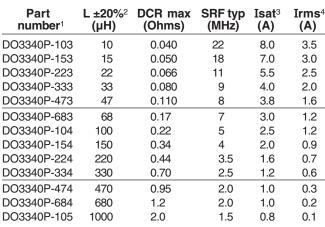
These surface mount power inductors provide excellent current carrying capabilities in a small footprint component — up to 3.5 Arms with an 8 Adc saturation current rating for a 10 µH part.

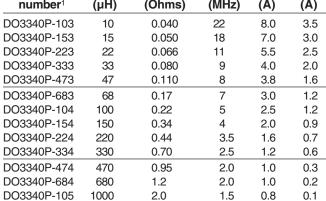
These parts were engineered from the start for reliable surface mounting. They have a flat top and robust temperature deflection to prevent damage during solder reflow.

In addition to the standard versions shown here, custom inductors are available to meet your exact requirements.

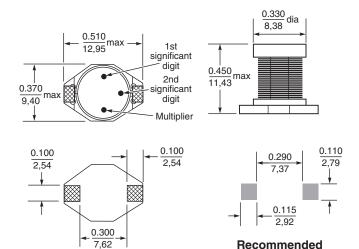
Coilcraft Designer's Kit C110 contains three samples each of the standard parts shown. To order, contact Coilcraft or visit http://order.coilcraft.com.

SPICE models ON OUR WEB SITE OR CD.





- 1. Part number on reel label may have a B suffix to indicate that the reel is not machine ready.
- 2. Inductance tested at 100 kHz, 0.1 Vrms, 0 Adc.
- 3. DC current at which inductance drops 10% (typ) from its value without current.
- 4. Average current for a 40°C rise above 25°C ambient.
- 5. Operating temperature range -40°C to +85°C.
- 6. Electrical specifications at 25°C.
- See Qualification Standards section for environmental and test data.



Land Pattern

Weight: 1.8 - 2.8 g

Nickel/gold over phos bronze Terminations: 225/13" reel 24 mm tape width

For packaging data see Tape and Reel Specifications section.

Coilcraft

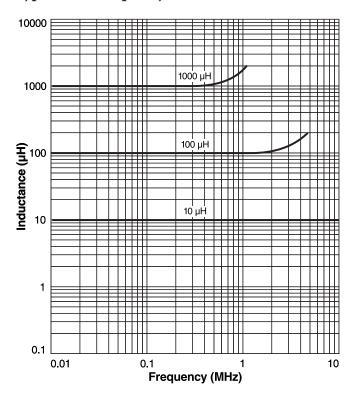
Specifications subject to change without notice. Please check our website for latest information.

Document 171-1 Revised 12/10/04



SMT Power Inductors – DO3340 Series

Typical L vs Frequency



Typical L vs Current

