

Cree® PLCC2 1 in 1 SMD LED CLM1B-RKW/AKW Data Sheet

SMD LEDs are packaged in the industry-standard package. These LEDs have high reliability performance and are designed to work under a wide range of environmental conditions. This high-reliability feature makes them ideally suited to be used under architectural lighting application conditions.

Their wide viewing angle makes these LEDs ideally suited for channel-letter or architectural-lighting applications. The flat-top emitting surface makes it easy for these LEDs to mate with light pipes.



FEATURES

- Size (mm): 3.2 x 2.7
- Color and Typical Dominant Wavelength (nm):
 - » Red(624)
 - » Amber(591)
- Luminous Intensity (mcd)
 - » CLM1B-RKW(450-1120)
 - » CLM1B-AKW(355-900)
- Viewing Angle: 120 degree
- Lead-Free
- RoHS-Compliant

APPLICATIONS

- Light Strip
- Architectural Lighting
- Channel Letter



Absolute Maximum Ratings $(T_A = 25^{\circ}C)$

Items	Symbol	Absolute Maximum Rating	Unit	
		RKW/AKW		
Forward Current	$I_{_{\rm F}}$	50	mA	
Peak Forward Current Note	$I_{\sf FP}$	200	mA	
Reverse Voltage	$V_{_{\mathrm{R}}}$	5	V	
Power Dissipation	P_{D}	130	mW	
Operation Temperature	T_{opr}	-40 ~ +100	°C	
Storage Temperature	T_{stg}	-40 ~ +100	°C	
Junction Temperature	T,	110	°C	
Junction/Ambient	R _{THJA}	450	°C/W	
Junction/Solder Point	R_{THJS}	300	°C/W	
Electrostatic Discharge Classification(MIL-STD-883E)	ESD	Class 2		

Note: Pulse width ≤ 10 msec, duty cycle $\leq 10\%$.

Typical Electrical & Optical Characteristics ($T_A = 25$ °C)

Characteristics	Color	Symbol	Condition	Unit	Minimum	Typical	Maximum
Forward Voltage	RKW/AKW	V _F	I _F = 20 mA	V		2.1	2.6
Reverse Current	RKW/AKW	I_R	$V_R = 5 V$	μΑ			10
Dominant Wavelength	RKW	$\lambda_{_{\mathrm{D}}}$	$I_F = 20 \text{ mA}$	nm	618	624	630
	AKW	$\lambda_{_{D}}$	$I_F = 20 \text{ mA}$	nm	584	591	596
Luminous Intensity	RKW	I_{v}	$I_F = 20 \text{ mA}$	mcd	450	650	
Luminous Intensity	AKW	I_{v}	$I_F = 20 \text{ mA}$	mcd	355	600	
50% Power Angle	RKW/AKW	201/2	$I_F = 20 \text{ mA}$	deg		120	



Intensity Bin Limit ($I_F = 20 \text{ mA}$)

Red(CLM1B-RKW)

•				
Bin Code	Min. (mcd)	Max. (mcd)		
Ua	450	560		
Ub	560	710		
Va	710	900		
Vb	900	1120		

Amber (CLM1B-AKW)

Bin Code	Min. (mcd)	Max. (mcd)
Tb	355	450
Ua	450	560
Ub	560	710
Va	710	900

Tolerance of measurement of luminous Intensity is $\pm 10\%$.

Color Bin Limit ($I_F = 20 \text{ mA}$)

Red (CLM1B-RKW)

Bin Code	Min. (nm)	Max. (nm)		
RA	618	630		

Amber (CLM1B-AKW)

Bin Code	Min. (nm)	Max. (nm)
A2	584	587
A3	587	590
A4	590	593
A5	593	596

Tolerance of measurement of dominant wavelength is ± 1 nm.



Order Code Table*

		Luminous Int	Dominant Wavelength					
Color	Color Kit Number Vie	Viewing Angle	Min.	Max.	Color Bin	Min. (nm)	Color Bin	Max. (nm)
Red	CLM1B-RKW-CUaVbAA3	120	450	1120	RA	618	RA	630
Red	CLM1B-RKW-CUbVbAA3	120	560	1120	RA	618	RA	630

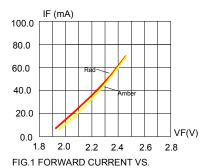
Color Kit		Viewing Angle	Luminous Int	Dominant Wavelength				
	Kit Number		Min.	Max.	Color Bin	Min. (nm)	Color Bin	Max. (nm)
Amber	CLM1B-AKW-CTbVa253	120	355	900	A2	584	A5	596
Amber	CLM1B-AKW-CUaVa353	120	450	900	А3	587	A5	596
Amber	CLM1B-AKW-CUbVa353	120	560	900	А3	587	A5	596

Notes:

- 1. The above kit numbers represent order codes that include multiple intensity-bin and color-bin codes. Only one intensity-bin code and one color-bin code will be shipped on each reel. Single intensity-bin codes and single color-bin codes will not be orderable.
- 2. Please refer to the "Cree LED Lamp Reliability Test Standards" document for reliability test conditions.
- 3. Please refer to the "Cree LED Lamp Soldering & Handling" document for information about how to use this LED product safely.



Graphs



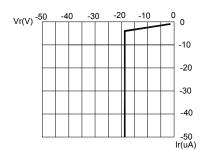
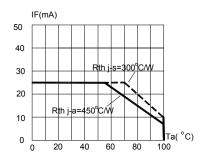


FIG.3 RED&AMBER REVERSE CURRENT VS. REVERSE VOLTAGE.



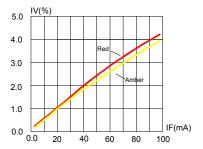


FIG.2 RELATIVE LUMINOUS INTENSITY VS. FORWARD CURRENT

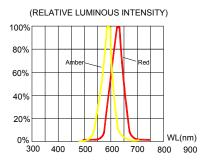


FIG.4 RELATIVE LUMINOUS INTENSITY VS.

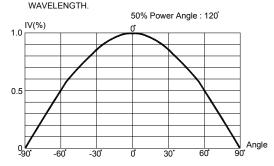
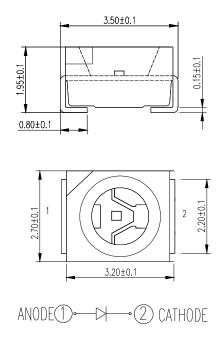


FIG.6 FAR FIELD PATTERN



Mechanical Dimensions

All dimensions are in mm.



Notes

RoHS Compliance

The levels of environmentally sensitive, persistent biologically toxic (PBT), persistent organic pollutants (POP), or otherwise restricted materials in this product are below the maximum concentration values (also referred to as the threshold limits) permitted for such substances, or are used in an exempted application, in accordance with EU Directive 2002/95/EC on the restriction of the use of certain hazardous substances in electrical and electronic equipment (RoHS), as amended through April 21, 2006.

Vision Advisory Claim

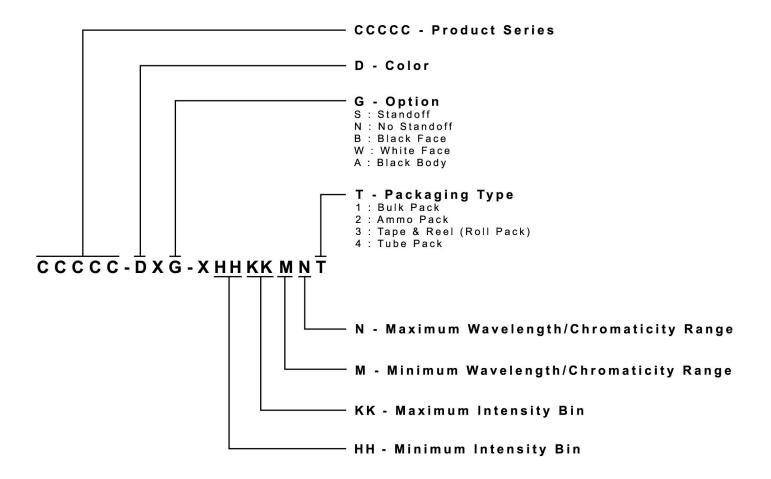
Users should be cautioned not to stare at the light of this LED product. The bright light can damage the eye.



Kit Number System

Cree LED lamps are tested and sorted into performance bins. A bin is specified by ranges of color, forward voltage, and brightness. Sorted LEDs are packaged for shipping in various convenient options. Please refer to the "Cree LED Lamp Packaging Standard" document for more information about shipping and packaging options.

Cree LEDs are sold by order codes in combinations of bins called kits. Order codes are configured in the following manner:

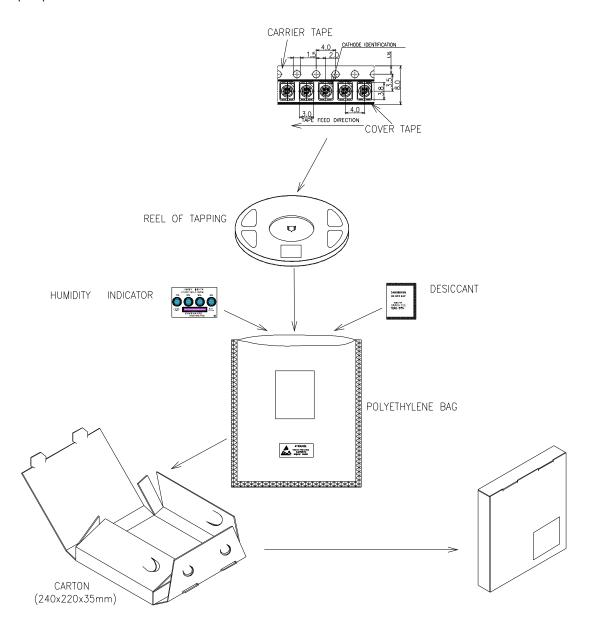


www.cree.com/ledlamps



Packaging

- The boxes are not water-resistant, and they must be kept away from water and moisture.
- The LEDs are packed in cardboard boxes after packaging in normal or anti-electrostatic bags.
- Cardboard boxes will be used to protect the LEDs from mechanical shocks during transportation.
- The reel pack is applied in SMD LED.
- Max 2000 pcs per reel.



www.cree.com/ledlamps