
Precision Metal Film Resistor



RC Series

- Resistance tolerance down to ±0.05%
- · Low noise and negligible voltage coefficient
- CECC released product with low TCRs over a wide resistance range
- 100% tin plated (Pb-free, RoHS compliant) leads



Electrical Data

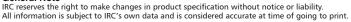
		RC55	RC65	RC70	Notes		
Commercial							
Power Rating At 70°C	Watts	0.25	0.5	1.0			
Resistance Range	Ohms	1R to 4M	1R to 4M	1R to 10M			
Limiting Element Voltage	Volts	350	350	500			
Isolation Voltage	Volts	500	500	700			
TCR (20 to +70°C) & codes	ppm/°C	5(V), 10	See resistance				
Resistance Tolerance	%	0.05(V	0.05(W), 0.1(B), 0.25(C), 0.5(D) & 1 (F)				

Approved CECC 40101	Approved CECC 40101-004		J	K	K	L		
Power Rating At 70°C	Watts	0.063	0.125	0.25	0.25	0.5		
Resistance Range	Ohms	1R to 1M	1R to 1M	1R to 1M	10R to 1M	10R to 1M		
Limiting Element Voltage	Volts	200	200	250	250	350		
Isolation Voltage	Volts	280	280	350	350	500		
TCR & Codes	ppm/°C		See resistance					
Resistance Tolerance (code)	%		0.05(W), 0.1(B), 0.25(C), 0.5(D) & 1(F)					

Approved CECC 40101-804		Α	В	В	С			
Power Rating At 70°C	Watts	0.125	0.25	0.25	0.5			
Resistance Range	Ohms	1R to 1M	1R to 1M	10R to 1M	10R to 1M			
Limiting Element Voltage	Volts	200	250	250	350			
Isolation Voltage	Volts	280	350	350	500			
TCR & Codes	ppm/°C		See resistance					
Resistance Tolerance (code)	%	(0.05(W), 0.1(B), 0.25(C), 0.5(D) & 1(F)					

Standard Values			Any value to order		
Thermal Impedance	nermal Impedance °C/Watt 110 70		60	Any value to order	
Ambient Temperature Range	°C		-55 to +155		





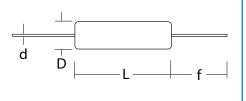


Precision Metal Film Resistor



Physical Data

Dimensions (mm) & Weight (g)										
Туре	L D F D PCB Mounting Max Min Nom Centres				Min Bend Radius	Wt. Nom				
RC55	7.2	2.5	30	0.6	10.2	0.6	0.24			
RC65	10.0	3.7	30	0.6	12.7	0.6	0.40			
RC70	15.5	5.5	30	0.8	18.4	1.2	1.15			



Construction

A metal film is deposited onto a high quality ceramic former. Nickel-plated steel caps are force fitted to the former and termination wires are welded to the caps.

The resistor is adjusted to value by a helical cut in the film and the body is protected with a specially formulated epoxy coating.

Terminations

Material 100% tin plated over copper wire

Strength The teminations meet the requirements of

IEC 68.2.21.

Solderability The terminations meet the requirements

of IEC 115-1, Clause 4.17.3.2.

Marking

Type reference, TCR code, resistance value and tolerance code.

The resistance values conform to IEC 62.

Solvent Resistance

The body protection and marking are resistant to all normal industrial cleaning solvents suitable for printed circuits.

Performance Data

		CECC 40101-004	CECC 40101-804	*Actual Per	formance
		Requirements	Requirements	Maximum	Typical
Load At Commercial Rating: 1000 Hours At 70°C	∆R%			0.3	0.1
Load At CECC Rating: 1000 Hours At 70°C	∆R%	0.5	0.5	0.3	0.05
Dry Heat: 1000 Hours at 155°C	Δ R%	0.5	0.5	**1.0	0.15
Shelf Life: 12 Months at Room Temperature	∆R%	Not specified	Not specified	0.1	0.03
Derating From Rated Power At 70°C		Zero at 155°C	50% at 125°C		
Short Term Overload	∆R%	0.1	0.1	0.1	0.02
Climatic	∆R%	0.5	0.5	0.3	0.1
Climatic Category		55/155/56	55/155/56	55/155/56	
Long Term Dampl Heat	∆R%	0.5	0.5	0.5	0.1
Temperature Rapid Change	∆R%	0.1	0.1	**0.2	0.05
Resistance To Solder Heat	∆R%	0.1	0.1	0.06	0.03
Vibration and Bump	∆R%	0.1	0.1	0.06	0.02
Noise (in a decade of frequency)	μV/V	Not specified	Not specified	1.0	0.1
Voltage Coefficient Of Resistance	ppm/V	Not specified	Not specified		<1

Note: * An 0.01 ohm addition to be added to the performance claims of all resistors <10R.

** All products within the specified approved range meet CECC requirements.

Precision Metal Film Resistor



Table of Resistance Restrictions

	Tolerance										
TCR					RC65			RC70			
ppm/°C	0.05%	0.1 - 0.25%	0.5 - 1%	0.05%	0.1 - 0.25%	0.5 - 1%	0.05%	0.1 - 0.25%	0.5 - 1%		
5	10 to 500K	10 to 500K	1 to 500K	10 to 500K	10 to 500K	1 to 500K	10 to 750K	10 to 750K	1 to 750K		
10	10 to 1M	10 to 1M	1 to 1M	10 to 1M	10 to 1M	1 to 1M	10 to 1M	10 to 1M	1 to 1M		
15	10 to 1M	5 to 1M	1 to 1M	10 to 1M	5 to 1M	1 to 1M	10 to 1M	10 to 2M	1 to 2M		
25	10 to 1M	5 to 2M	1 to 2M	10 to 1M	5 to 2M	1 to 2M	10 to 1M	10 to 5M	1 to 5M		
50	10 to 1M	5 to 2M	1 to 4M	10 to 1M	5 to 2M	1 to 4M	10 to 1M	5 to 10M	1 to 10M		
100	10 to 1M	1 to 2M	1 to 4M	10 to 1M	1 to 2M	1 to 4M	10 to 1M	1 to 10M	1 to 10M		

Application Notes

Matched Sets and Networks

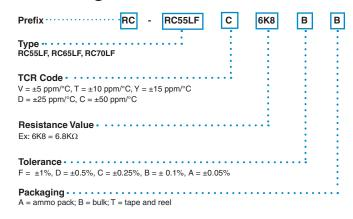
Welwyn has many years experience in the supply of matched set of precision resistors

Resistors can be supplied matched for tolerance and TCR down to $\pm 0.02\%$ and ± 2 ppm/°C, either as seperate resistors or pre-assembled and encapsulatd within a plastic box.

The individual resistors within a set or module can be manufactured with a tolerance of $\pm 0.05\%$ and TCR of ± 5 ppm/°C.

A low inductance version is available at 1% tolerance. For low inductive version add suffix N.

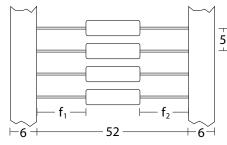
Ordering Data



For additional inforamiotn or to discuss your specific requirements, please contact our Applications Team using the contact details below.

Packaging

The standard method of packaging RC55 resistors is taped in ammo packs. Taped resistors on reel or loose packed components can also be suppled by special request. The standard packaging for RC65 and RC70 resistors is loose in boxes. By special request the RC65 components can also be suppled taped on reel or in ammo pack. In the case of tape packed components the usable lead length is reduced by the width of the tape.



Body location $f_1 - f_2 \le 1.4 \text{ mm}$

Standard Quantities Per Package

Туре	RC55	RC65	RC70
Small box	250	125	25
Large box	1000	500	250
Reel	5000	2500	-
Large ammo	1000	1000	-