

TTL & HCMOS PRECISION OSCILLATORS DFN 14-KB, DFN 4-KB & DFN 4-KH

KEY FEATURES

1 to 70 MHz

± 15 ppm overall stability available

Encapsulated crystal

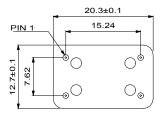
APPLICATIONS

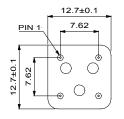
Sonet/SDH/Avionics/High rel. clocks

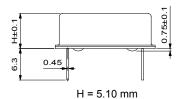
Function	DFN 14	DFN 4
NC/Enable	1	1
GND	7	4
Output Vcc	8	5
Vcc	14	8

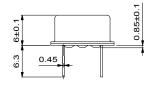
DFN 14

DFN 4









TYPE	DFN 14-KB	DFN 4-KB	DFN 4-KH
Frequency Range	1 to 70 MHz	1 to 70 MHz	1 to 70 MHz

ELECTRICAL SPECIFIC	CATIONS		
supply voltage		5 V ± 5 %	5 V ± 5 %
supply current (no load)	≤ 25 MHz > 25 MHz	≤ 20 mA ≤ 50 mA	≤ 20 mA ≤ 50 mA
output load		HCMOS 15 pF or 10 TTL	HCMOS 50 pF up to 25 MHz, 15 pF above
duty cycle	0.4 to 2.4 V	40/6060/40 % @ 50% level or 1.4 V ≤ 3.5 ns	40/6060/40 % @ 50% level
nse/rail umes	10 to 90%	≤ 5.3 hs ≤ 5 ns 1 to 70 MHz	≤ 7 ns up to 25 MHz ≤ 3 ns > 25 MHz
high/low levels		$\geq 4.5 \text{ V/} \leq 0.5 \text{ V}$	$\geq 4.5 \text{ V/} \leq 0.5 \text{ V}$
start up		≤ 10 ms @ 4.75 V	≤ 10 ms @ 4.75 V

FREQUENCY STABILITY		stability [ppm] and temperature code						
types	temperature range	stability	code	stability	code	stability	code	
all types	0 to 70°C	≤ ± 15	XB15	≤ ± 25	XB25	≤ ± 50	XB50	
	-40 to 85°C	≤ ± 25	XE25	≤ ± 50	XE50	≤ ± 75	XE75	
	-55 to 125°C	≤ ± 50	XH50	≤ ± 75	XH75	≤ ± 100	XH100	
remarks		XH codes only available as DFN 14/4-KB type for F ≤ 50 MHz						
		includes calibration at 25°C, temperature, ageing, Vcc and load changes 1 st year						

OPTIONS	CODE	
tight symmetry (f ≤ 50 MHz)	R	45/5555/45 %
tri-state output on pin 1	Z	high or open = enable, low = high Z (DFN 4-KH up to 50 MHz only)

ORDERING CODE	type + option code + frequency + temperature code
Example	DFN 4-KBZ 50.000 MHz XB15

TYPE	DFN 14-KB, 4-KB & 4-KH	REVISION	02	CHECKED	NE	DATE	10.10.2002	PAGE	22	
------	------------------------	----------	----	---------	----	------	------------	------	----	--